

ANNUAL REPORT 2012



FC Vaduz FK Aktobe FC Levadia Tallinn KF Tirana FC Pyunik Bangor City FC FK Budućnost Podgorica EB/Streymur Glentoran FC F91 Dudelange UE Sant Julia Valetta FC SP fre Flori Chelsea FC Sevilla FC AJ Auxerre AS Monaco FC Paris Saint-Germain FC Racing Club de Lens FC Rubin Kazan Vålerenga IF Viking FK MFK Ružomberok Djurgårdens IF IFK Göteborg FK Vojvodina KP Legia Warszawa

DRIVING OUR FOCUS FORWARD UNITED

hirate

C

QESK

0





CONTENT

MESSAGE FROM THE ECA CHAIRMAN	08
GENERAL SECRETARY'S REPORT	10
MEMORANDUM OF UNDERSTANDING 2012	14
ECA 2012 MORE THAN JUST THE MoU	22
ECA AND EU	30
ECA ORGANISATIONAL STRUCTURE AND FUNCTIONING	36
ECA EXECUTIVE BOARD 2011/12	38
ECA MEMBERSHIP	40
ECA INSIDE	52
LOOKING AHEAD	62
APPENDIX	66





GIE

Aor



MOVART

8

RESSAGE FROM THE ECA CHAIRMAN

As we look towards the future, there is only one path to follow and that is the one outlined in the new MoU. We are a serious and harmonious family always trying to further develop and improve our game. We will continue to do so, with the support of all European clubs and stakeholders of European football. Dear Members and Friends of ECA,

When I was first appointed ECA Chairman back in 2008, one of my first tasks was to sign a Memorandum of Understanding (MoU), an agreement between ECA and UEFA with the aim to start a new era in the relationship between club and national team football. Whilst we, the clubs, were very pleased with this agreement, we all knew that this was just the beginning, a first step towards a new partnership.

Only four years have passed since the creation of ECA and the signing of the 2008 MoU. Nevertheless, in March 2012, I found myself sitting next to UEFA President Michel Platini again with a pen in hand ready to set my signature under, yes, you guessed it, a new MoU. But this time, the importance of the agreement is of a different nature. It is an even more significant step forward. It is a step, which is revolutionary in the relationship between clubs and national associations and heralds a new era in our game. This new agreement marks a historic milestone and is the result of the European clubs' immense willingness to move forward and to drive the future of our beautiful game. We, the clubs, have long been striving for such an agreement and now it has become reality. The 2012 agreement between ECA and UEFA has come into force, benefiting not only European club football, but European football as a whole.

The new MoU will lead to: a new international match calendar for an improved balance between club and national team football; the introduction of an insurance policy for national team players allows for better protection to clubs whose players get injured while performing for their countries; an increased club share from the UEFA EURO acknowledges the significant contribution clubs make to the success of the tournaments; and a more influential representation of ECA in UEFA's decision-making process guarantees that no decision affecting club football is taken without the consent of the clubs.

I am especially pleased that ECA, through its working groups and the executive board, was always proactive in elaborating concrete proposals on the different matters under discussion. Our aim has always been to be constructive by adopting a progressive attitude towards the future of the game. This has led to this new MoU which is a satisfactory outcome for both parties. I believe it highlights how committed and enthusiastic all ECA Members involved were to contribute to this important project. We, the clubs, have always acted with one voice and on behalf of ALL the clubs emphasising what ECA is all about according to the motto: united - for the benefit of all.

Achieving this result was no easy feat. Significant time and effort was put into negotiations with UEFA, which lasted for more than two years. It was a process characterised by lengthy discussions, which required a lot of persistence and patience. It was a real challenge. However, looking back I can only praise both parties, ECA and UEFA, for having approached negotiations with a high level of professionalism, openness, respect and fairness – all characteristics that are central to our sport. Harmony, continuity and loyalty prevailed and will continue to prevail in the future under the new agreement. We can be very proud of what we have achieved over the past years and the path we have chosen.

As we look towards the future, there is only one path to follow and that is the one outlined in the new MoU. We are a serious and harmonious family always trying to further develop and improve our game. We will continue to do so, with the support of all European clubs and stakeholders of European football.

This ECA Annual Report gives you the full details of the new MoU, but will also highlight many other topics that were dealt with over the past season. While reading this report, I am convinced that you will very much appreciate ECA's effort over the past year. We are moving forward. United.

Finally, I would like to wish all our member clubs the very best for the new season.



Kul h. hing

Karl-Heinz Rummenigge ECA Chairman

GENERAL **SECRETARY'S** REPORT **66** I am very pleased with the development of ECA and the direction our association is moving in. We continue to support the needs of ALL clubs in Europe and our recent achievements prove our commitment to this philosophy. We have set a solid basis for a promising future. Your input is invaluable, and the guarantee for a bright future for club football.

Dear Members,

As we enter the last season of the current ECA Membership Cycle, we have a chance to reflect on a busy but highly constructive 2011/12 season.

With the signing of the new MoU, ECA has further defined its status amongst the European football family and is now clearly positioned as a well-respected, ambitious and credible organisation. We have grown quickly over the years and ECA now counts more than 200 member clubs; however, we do not limit ourselves to serving only their interests, instead we look to support the needs of ALL clubs in Europe. Our recent achievements prove our commitment to this philosophy and have set a solid basis for a promising future.

The 2011/12 season has by some distance been the busiest one in the short history of ECA. It goes without saying that the renewal of the MoU with UEFA has been the central achievement of the past year. Nevertheless, several other dossiers of great importance to European club football have also figured on the ECA Agenda.

MEMORANDUM OF UNDERSTANDING

At the UEFA Congress on the 22nd of March 2012 in Istanbul, ECA Chairman Karl-Heinz Rummenigge and UEFA President Michel Platini signed a new MoU based on four key pillars, summarised as follows:

Insurance

In time for the start of the UEFA EURO 2012™ in Poland/Ukraine, UEFA established an insurance policy covering the injury risk to players on international team duty. The introduction of the so-called 'Club Protection Program' can be considered a major break-through in European club football. Following its approval by the FIFA Congress in Budapest, and at FIFA's expense, the program entered into force under the same conditions on a worldwide level as of the 1st of September 2012. The program

covers all clubs that release players for A-national team matches. All matches between two national A-teams played on the dates of the FIFA International Match Calendar, or on dates covered by the respective release period for such matches, are covered.

Participation of clubs in the benefits of the UEFA EURO

In accordance with the 2008 MoU, the clubs have been entitled to €55m of the UEFA EURO 2012[™] benefits, in recognition of the significant contribution the clubs make to the success of this tournament. As part of the new MoU, this amount has substantially increased to €100m, with a further increase to €150m for UEFA EURO 2016™ in France. Given the increased amount, ECA, alongside UEFA, has elaborated a new distribution model that includes 578 clubs from all 53 UEFA Member Associations. This means nearly 400 extra clubs, a substantial increase from the 180 clubs in 2008, are now to benefit.

Governance/club representation in decision-making process

ECA has long been seeking greater involvement in the decisionmaking processes of the governing bodies when it comes to club-related matters. The new MoU has granted the clubs a 'Referral Right' on all UEFA decisions that affect club football. Hence, ECA is to play a far more influential role through its representatives in the UEFA Club Competitions Committee, which ensures decisions relating to club football cannot be taken without the consent of the clubs.

International Match Calendar

The European football stakeholders have jointly come to a compromise solution for the future international match calendar (2014-2018). It is to be made up of nine double-headers over a two-year period, and no single friendlies. This proposal has been approved by the FIFA Executive Committee and means a more balanced system for club and national team football, with less release periods.

CLUB COMPETITIONS 2012-15

With the start of the 2012/13 season we have entered a new UEFA Club Competition Cycle. In preparation of the new 2012-15 cycle, ECA has been very much involved, alongside UEFA, in the review of competition regulations and the club share distribution mechanism related to the competitions. On the regulations side, ECA Working Groups put forward some interesting proposals that eventually gained full acceptance and implementation by UEFA (ie a new rule relating to player eligibility). On the distribution side, revenues for both club competitions are expected to rise for the 2012-15 cycle: 22% for the UEFA Champions League (estimated yearly income of €1.34bn) and 12% for the UEFA Europa League (estimated yearly income of €225m). As agreed between ECA and UEFA, and in a show of increased solidarity among the clubs, a contribution of €40m from the UEFA Champions League is to be made to the UEFA Europa League clubs, in order to reduce the income gap between the two UEFA competitions.

As you can read, ECA has indeed been busy recently and I encourage you to review this annual report to find out even more interesting facts and figures.

Finally, let me state that I am very pleased with the development of ECA and the direction our association is moving in. I would like to thank all those involved in ECA for their commitment and collaboration over the past year. Your input is invaluable, and the guarantee for a bright future for club football.



Following the introduction of the ECA Workshop concept at the beginning of 2011, two workshops have been organised over the past season: the ECA Fan Relations Workshop and the ECA Legal Workshop. Both workshops have proved very successful in offering ECA Members a perfect platform to discuss specific club-related matters and exchange ideas and thoughts.

SIGNING OF AUTONOMOUS AGREEMENT

ECA WORKSHOPS

On the 19th of April in Brussels, an Autonomous Agreement has been signed by representatives of ECA, EPFL, FIFPro and UEFA during an EU Social Dialogue Committee. This agreement aims to implement a standardised employment contract throughout the EU, and all UEFA Member Associations, for the minimum requirements for standard player contracts in professional football.

NEW EXECUTIVE BOARD MEMBERS

Theodoros Giannikos (Olympiacos FC) and Jakub Otava (AC Sparta Praha) have been elected at the ECA General Assembly in Warsaw to join the ECA Executive Board. They replace Ebru Köksal and John McClelland, who have stepped down, as they no longer hold an active office at their respective clubs.



Michele Centenaro ECA General Secretary



STRIKING THE RIGHT FUTURE REWARDS UNITED



C

ETROP

240)25

MEMORANDUM of understanding 2012

The 22nd of March 2012 marks a historic day for the European Club Association – ECA Chairman Karl-Heinz Rummenigge and UEFA President Michel Platini set their signatures under a new Memorandum of Understanding between ECA and UEFA, at the UEFA Congress in Istanbul.

This new agreement paves the way for a fruitful relationship between European clubs and Europe's football governing body, reflecting an improved balance between national team and club football. The new MoU underlines that UEFA clearly recognises the importance of clubs and the significant contribution they make to the success of national team football.



ECA Chairman Karl-Heinz Rummenigge (left) and UEFA President Michel Platini (right) signing the Memorandum of Understanding at the UEFA Congress in Istanbul, the 22nd of March 2012.

The signing of the new MoU follows lengthy negotiations between both parties over the last two years. The new MoU supersedes the 2008 MoU and is now in effect until the 30th of May 2018. Discussions centred around four key topics of the new MoU:

- International Match Calendar
- Insurance of Players' Salaries
- Distribution of EURO Benefits
- Governance

ECA, through its working groups and the executive board, proactively shared initial ideas, elaborated new proposals and offered solutions to all problems encountered in discussions on the four key topics. While complex, the negotiations demonstrated the mutual respect and willingness of both parties to always find an acceptable solution.

MESSAGE FROM THE UEFA PRESIDENT

Dear Club friends,

I am delighted once more to address a few words to you as part of your annual report. Thank you for giving me the opportunity.

When I was elected as President of UEFA in 2007 I made it a priority to improve relations between UEFA and the clubs. I also made it a priority to get things done. I hope and trust that you feel like I do – that in those five years, which coincides with the time since ECA was created, this has been achieved.

In football there are many nice words, both spoken and written. Yet football is also in many ways a very conservative environment, resistant to change. So often the nice words stay just that – words. But actions speak louder than words. And I believe that UEFA and ECA really have, together, actually made concrete things happen these last five years.

In 2007, we spoke about bringing in rules to assist clubs to become and remain financially stable – and to try to make our sector financially credible. The final implementation is happening now, as you read this, and a year from now the first season of the "break-even" Financial Fair Play rule will finally be in operation. It took five years of work but we are turning an idea into reality – turning words into actions.

We spoke about money (unavoidable!). About the final rounds of the UEFA EURO and the European qualifiers, and how clubs contributed to the success of national team competitions. From nothing, the clubs received €43.5 million for EURO 2008, and for EURO 2012 it has gone up to €100 million, with around 580 clubs now benefiting. In 2016 it will be €150 million. These actions speak very loudly. Money often does.

We spoke about insurance for players on national team duty. In fact, many people have been speaking about player insurance in football for many, many, years. Now it's not a discussion anymore, it's a reality. We made it happen.

We spoke about increased participation of the clubs in the decision-making process of UEFA. Now the clubs sit with the UEFA Executive Committee when club matters are being discussed. Professional Football Strategy Council meetings are now being linked into the UEFA Executive Committee meetings. The UEFA Club Competitions Committee has significant new powers, with the introduction of a "referral right" for the clubs. Clubs are members of the board of UEFA Events S.A.

We spoke about working together in European football to try to improve the international match calendar for Europe, to make it better organised and more efficient. That, too, has also happened.

All of the above points are included in the Memorandum of Understanding, agreed and signed between UEFA and ECA in March of this year in Istanbul, which runs until 2018.

A Memorandum of Understanding is, by definition, a piece of paper. It can be a vague political document, with nice words and pretty autographs, which sits on a shelf. Or it can be the basis for concrete actions, for real practical improvements to be implemented to improve conditions in reality. For UEFA and ECA it is the latter – proof that our relationship is working.

I hope you will agree with me that at UEFA we are not standing still. We are not perfect at all but in line with UEFA's values we do care, listen, and strive for both excellence and unity based on openness and the dialogue that we have with ECA and the other stakeholders. We are not like sports federations used to be – afraid of change, fearful of adapting to the modern world.

The proof of this is that, as regards the position of clubs on the European stage, we have arguably implemented more changes in five years than in over 50 years of European club football before that. I hope the ECA Member Clubs have already felt the benefits of these changes individually, and if not that they will do shortly.

Good luck for the new European season, keep football first, and as always - Respect!



Michel Platini UEFA President

MEMORANDUM OF UNDERSTANDING 2

INTERNATIONAL MATCH CALENDAR

The international match calendar, a key topic of discussions, makes the release of national team players compulsory for clubs on the dates it highlights. The 2014-18 calendar is based on a concrete proposal put forward by ECA, and the efforts of a dedicated working group comprising representatives from ECA, EPFL, FIFPro, and UEFA. The working group's recommendation, acknowledged by FIFA, offers a more balanced system of double-headers, with no single-friendly matches, that is more beneficial for both clubs and national associations.

Period & Structure

The new calendar comes into force after the FIFA World Cup 2014 in Brazil. It lasts until the 31st of May 2018 for four consecutive seasons: 2014/15, 2015/16, 2016/17, and 2017/18. The calendar is built on two-year cycles leading up to the UEFA EURO and the FIFA World Cup (2014-16, 2016-18), comprising nine doubleheaders for each. Double-headers are defined as periods of nine days reserved for national team activities, with the nine days including the Monday morning until the Tuesday night of the following week. Each double-header includes a preparation period and a maximum of two matches to be played by each national team, irrespective of whether these matches are qualifiers or friendlies. Importantly, the new calendar no longer includes single, stand-alone, friendly matches.

The double-headers are spread over each season as follows:

YEAR 1 (2014/15)

September/October/November/March/June

YEAR 2 (2015/16)

September/October/November/March

YEAR 3 (2016/17)

September/October/November/March/June

YEAR 4 (2017/18)

September/October/November/March

It is to be noted, subject to a global agreement with FIFA, one additional double-header is foreseen in early June for the year of the UEFA EURO tournament (ie 2016). This double-header can be used for qualification games by non-European associations.

Match Days

A maximum of two national team matches can be played per team per release period (double-header). These matches can be staged on any day from the Wednesday within the release period, provided that a minimum of two full days are left between matches of the same team to allow for sufficient regeneration of the players (ie match days on Thursday & Sunday). The players must travel to their national teams by Monday morning at the latest, and travel back to their clubs the following Wednesday morning at the latest.

In principle, both matches during the release period should be played on the territory of the same confederation. If one of the two matches is a friendly match they can be played in two different confederations, providing a certain distance between the two venues is respected (ie not more than five flight hours and two time zones).

Final Tournaments

The exact dates of the final tournaments of FIFA and the confederations are to be added to the International Match Calendar on a case-by-case basis. In future, these tournaments generally are to be played between early June and mid-July (in some cases the African and Asian Confederations may stage final tournaments in January/February). The release of players for the final tournaments is compulsory from the Monday of the preceding week prior to the week in which the final tournament starts (ie if the start is foreseen on a Friday the release period starts on the Monday of the preceding week, twelve days beforehand). The players are released back to their clubs after the last match of their respective national team in the final tournament.

In general terms, each player has a maximum of one A-national team final tournament per year (exceptions to be considered for the FIFA Confederations Cup).

66 The new international match calendar provides the right balance between club and national team football and is another good example of collaboration between the European football stakeholders. Despite competing interests, we were able to find an acceptable solution for all parties. The abolishment of single friendlies and the introduction of double-headers only, resulting in less release periods overall, is a great achievement for clubs, which we can be very proud of.

Umberto Gandini

ECA 1st Vice-Chairman and Chairman of the ECA Competitions Working Group

INSURANCE OF PLAYERS' SALARIES

For many years now, clubs have been seeking an insurance policy that covers injury risk to national team players. ECA Member Clubs are in agreement that players, who are exclusively trained and paid for by the clubs, need to be insured during national team matches by the event organisers. If a player suffers bodily injury during the release period of national team matches, the player may not be able to participate in his club's training and matches; however, the club still has an obligation to pay the player's salary based on the respective employment contract. Compensation paid to the club therefore seems an obvious and fair outcome in respect to the club's losses (ie payment of the player's salary) during the period the player is unable to perform his duty.

The so-called 'Club Protection Program' is the result of long negotiations and close cooperation between UEFA and ECA to agree the definition of the policy framework and its key conditions. The parameters requested by the European clubs have been taken into account and the introduction of such an insurance policy marks a new milestone in the relationship between clubs and national associations. The Club Protection Program is a major innovation aimed towards better dialogue and cooperation for the release of players, in a way that benefits the entire football community.

The Club Protection Program came into effect, at UEFA's expense, in time for the start of the UEFA EURO 2012™ in Poland/Ukraine (covering the injury risk of players released by European clubs only). Following the approval by the FIFA Congress in Budapest in May 2012, the Club Protection Program is now effective, at FIFA's expense, under the same conditions worldwide from the 1st of September 2012. This covers all clubs that release players for A-national team matches listed on the International Match Calendar, it also includes a FIFA commitment for insurance at the football tournament of the Olympic Games.

The Scope

of medical treatment.

Matches Covered

time they are absent.

Players Protected

The Club Protection Program protects all players during the release period of A-national team matches, who are under an employment contract with a club where an obligation to release the players exists. All professional players who are employed by clubs affiliated to a FIFA national association are protected. It is to be noted that a 'professional player' is a player who has a contract in writing, and signed, with

Additionally, ECA and UEFA are elaborating a so-called 'Medical Protocol' which aims to enhance communication between the club doctor and the national team doctor regarding the actual health status of players during the release period.

The Club Protection Program provides compensation for clubs if national A-team players participating for their national association suffer a temporary total disablement (TTD) as a result of bodily injuries caused by an accident. It does not however provide any compensation for sickness; cover permanent total disablement or death, or any costs

All matches between two national A-teams played on the dates of the FIFA International Match Calendar, or on dates covered by the respective release period for such matches, are covered. It is to be highlighted that the players are protected during the whole release period whilst under the control of the national association, including: whenever they are playing, practicing, training, involved in training matches, travelling, or during any

a club; and who is paid more for their footballing activity than the expenses incurred for the same activity. All other players are to be considered 'amateurs' and therefore not covered under the Club Protection Program.

Compensation

The Program compensates clubs up to a maximum of €7.5m per player per accident. The maximum of €7.5m is calculated at a daily 'pro rata' compensation which is payable for a maximum of 365 days after the first 28 days of disablement (initial 28 days not covered). The compensation payable is based on the fixed salary (including mandatory social security charges) that the club pays directly to the player. Compensation does not include variable amounts, one-off payments, payments not made on a regular basis, or any bonuses, including performance bonuses.

Existing Injuries

Players with injuries that already exist (ie injuries for which a player is receiving specific medical treatment when joining the A-national team for duty) are not insured for this part of the body. However, an exception to the rule exists for the Confederations' final tournaments: should an injured player be called up for a final tournament, the injury is covered if the national team doctor and the club doctor both agree in writing and prove through medical documentation that the player has finished his treatment and is able to resume his activity.

DISTRIBUTION OF EURO BENEFITS

In order to further emphasise the significant contribution of clubs to the success of the UEFA EURO tournaments, ECA and UEFA have agreed under the terms of the 2012 MoU, that the clubs receive an increased amount of €100m from the UEFA EURO 2012™ revenues (and increase from the proposed amount of €55m according to the 2008 MoU). For the UEFA EURO 2016[™] in France, the amount the clubs are to receive is to increase to €150m.

66 The new EURO distribution model is a good example of ECA's commitment to act for the benefit of ALL clubs in Europe, regardless of their size and budget.

> Aušrys Labinas ECA Executive Board Member

As stipulated in the 2008 MoU between ECA and UEFA, the UEFA Executive Committee set aside provisions of €43.5m for UEFA EURO 2008™ in Switzerland/Austria. and €55m for UEFA EURO 2012[™] in Poland/Ukraine. This is in recognition of the important contribution clubs make to the success of the UEFA EURO tournaments. The payments following UEFA EURO 2008™ have been distributed via the Member Associations to the clubs of the 368 players who participated in the final competition. In total, 181 different clubs received a share of the benefits.

For the increased amount of €100m from the UEFA EURO 2012™ revenues, ECA and UEFA have elaborated a new distribution mechanism based on a proposal put forward by the ECA Executive Board. The main objective is to have a fair and balanced system, ensure increased benefit for all clubs compared to previous tournaments, and guarantee more clubs are entitled to receive a share of the benefits. Differently to the 2008 distribution mechanism, whereby only the clubs with which the 368 players participating in the EURO were registered over the two previous seasons benefited, the new distribution model grants a share to all clubs releasing at least one player to the national team over the two-year period.

The total amount (€100m) has been split between the final tournament (60%) and the qualification phase (40%) in order to allow for a more precise differentiation in the way the money is distributed.

For the qualification phase (two prior seasons), the concept is to reward the actual release of the players. Each club that released a player to the national team for a gualification match receives a fixed amount per player per game. This applies to all 18 players who appeared on the match sheet of a UEFA EURO 2012™ qualification match (or friendly match in the case of Polish and Ukrainian players), no matter if their national team gualified for the UEFA EURO 2012™ or not.

For the final tournament, the reserved amount is broken down into a fixed amount per player per day. However, this amount varies in compliance with the rationale of the FIFA training compensation categorisation (per country) in order to better reflect the different levels of player remuneration. As a result, the exact amount per player per day depends on the origin of the club to whom the player is registered.

QUALIFICATION PHASE (€40M) Amount per player per match*		FINAL TOURNAMENT (€60M) Amount per player per day**	
NA with 12 matches	€3'494	Category 1	€6'795
NA with 10 matches	€4'192	Category 2	€4'530
NA with 8 matches	€5'241	Category 3	€2'265

* Amount depends on number of matches played, including play-offs.

** Starting 14 days prior to the first match of the respective national team until the day after the last match of the team at the UEFA EURO 2012™

Cat.1: ENG, ESP, FRA, GER, ITA, NED Cat.2: BEL, DEN, GRE, POR, RUS, SCO, SUI, SWE, TUR, UKR Cat.3: CRO, CZE, ISR, POL, ROM

Due to the new distribution mechanism, 578 clubs have benefited and each received a share from the EURO 2012 revenues (see appendix for the full list of clubs); this is a substantial increase of nearly 400 clubs when compared to the 181 clubs who received a share in 2008. This new concept is to set the framework for the UEFA EURO 2016™ in France, which in accordance with the new MoU estimates €150m is to be available for club distribution

GOVERNANCE

Under the new MoU, UEFA grants ECA a direct say in the decisionmaking process through the Club Competitions Committee and the Professional Football Strategy Council. ECA's inclusion in UEFA's decision-making process is of high importance when it comes to UEFA decisions that directly affect club football and the day-to-day business of clubs. ECA guarantee that the clubs' voices are heard and no decision affecting club football is taken without the consent of the clubs.

to make recommendations on possible modifications to the existing UEFA club competitions, and their respective regulations. Under the new MoU, the CCC is to be formed exclusively from club representatives (except for the chairman and deputy chairman who are members of UEFA's executive committee), with 50% appointed by ECA and UEFA respectively. It is agreed that any proposed change to the current format of UEFA club competitions or any regulation to club competitions is to be submitted to, and reviewed by, the CCC. The CCC is to present its conclusions/ findings/position to the UEFA Executive Committee for a final decision.

Additionally, two ECA Executive Board Members are invited to make direct representations to the UEFA Executive Committee on club matters and attend the respective meetings regarding such matters (voting rights excluded).

66 ECA's more direct involvement in UEFA's decision-making affecting club football matters was a logical and necessary step to ensure a governance model which is truly based on democracy and transparency. The clubs are a fundamental component of the football pyramid and a key stakeholder of the game. European club football needs the clubs' input to further develop and to ensure a promising and healthy club football future.

Club Competitions Committee (CCC)

The Club Competitions Committee (CCC) is tasked with canvasing views on the current state of UEFA club competitions in order

In the case of any disagreement, the UEFA Executive Committee is to refer the issue back to the CCC for further consideration, and request a new proposal. In the case of a 'dead-lock situation', the ECA Chairman and the UEFA President are to enter discussions to find a mutually acceptable solution, or if no agreement can be reached a continuation of the status quo.

Professional Football Strategy Council (PFSC)

The Professional Football Strategy Council (PFSC) discusses issues of strategic importance for professional football in Europe. The PFSC advises the UEFA Executive Committee on these matters through its elected representatives from the four main stakeholder groups involved in European professional football: the clubs (ECA), the leagues (EPFL), the players (FIFPro Europe), and UEFA.

As in the 2008 MoU, ECA is to appoint four members to the PFSC. In principle, the PFSC meetings are scheduled for the eve of the meetings of the UEFA Executive Committee. This allows the PFSC to discuss the club-related topics on the agenda of the UEFA Executive Committee, clarifying any points not addressed by the CCC.

ECA's participation in both the CCC and PFSC is of high strategic importance and is essential to the future development of European club football. The introduction of new procedures for the CCC underlines the clubs' participation in UEFA's decision-making process. This demonstrates a modern and democratic governance approach.



Sandro Rosell

ECA 2nd Vice-Chairman and Chairman of the ECA Marketing & Communication Working Group

DELIVERING ON TODAY TO SECURE TOMORROW

50

ſ



ECA 2012 MORE THAN JUST THE MOU

Over the past season, the new MoU has been the No. 1 priority to ECA and ECA Members. A lot of time and effort has been taken to elaborate on the proposals of the four key topics that form the heart of the new MoU with UEFA. However, many other topics have found their way onto the ECA Agenda 2011/12. All have been thoroughly discussed at different levels by ECA Members, the ECA Working Groups and the ECA Executive Board. Interesting ideas born, new proposals presented, all with one goal in mind to safeguard the legitimate interests of clubs and further develop European club football as a whole.

CLUB COMPETITION 2012-15 DISTRIBUTION

Due to the UEFA Club Competition Cycle 2012-15, the distribution model of both the UEFA Champions League and the UEFA Europa League has been reviewed by UEFA in close collaboration with ECA. A joint working group, composed of members of the UEFA Club Competitions Committee, has elaborated a new distribution model based on the increased revenue projections for the 2012-15 cycle. UEFA's forecast for the 2012-15 period is set at a yearly income of €1.34bn (+22% compared to 2011/12) for the UEFA Champions League and €225m (+12%) for the UEFA Europa League.

Given the considerable financial gap between the UEFA Champions League and the UEFA Europa League, and in a show of increased solidarity between the clubs, the ECA Executive Board has decided to adopt a proposal from the working group and 'subsidise' the UEFA Europa League with €31.5m from the UEFA Champions League club share. Additionally, UEFA is paying €8.5m

66 The increasing financial gap between both European club competitions has led to requests from small and medium market clubs to rebalance the club share ratio with the aim to enhance the attractiveness of the Europa League. The allocation of €40m from the Champions League pot to the Europa League has only been possible thanks to a show of solidarity from the established Champions League participants, which underlines the great team spirit and solidarity which exists at ECA.

bringing the total subsidisation to €40m, while a further contribution of €3m made to the solidarity payments allows for an increase of €10'000 per qualification round.

Thanks to the significant contribution from the UEFA Champions League, the UEFA Europa League realises an increase of almost 40% in the club share, which significantly reduces the ratio between both competitions. The overall split between the clubs and UEFA remains the same, as does the pattern between 'fixed amounts' and the 'market pool'.

As the success story of the UEFA Champions League continues, both from a sporting and financial point of view, the UEFA Europa League can also benefit and be much better positioned for the upcoming competition cycle.

Diogo Paiva Brandão ECA Executive Board Member

ECA has worked very closely with UEFA on the review of the UEFA Club Competition Regulations for the upcoming 2012-15 competition cycle. Several ECA Working Groups have been actively involved, proposing some interesting and constructive ideas that have led to important developments. The UEFA Executive Committee have accepted all proposals put forward by ECA, proposals which previously had been ratified by the UEFA Club Competitions Committee.

66 Many new ideas and proposals were put forward by ECA and its members when it came to reviewing the **Club** Competitions Regulations for the new 2012-15 cycle together with UEFA. We have always been proactive in driving this project to the benefit of not only the clubs, but the competitions as a whole. The outcome is very satisfactory for ECA, in particular regarding player eligibility, whereby a far more club-friendly approach was adopted.

The main additions/changes to the new regulations, as requested by ECA, are as follows:

Player Eligibility

The ECA Competitions Working Group has proposed a new rule on player eligibility. This new rule is to allow players fielded in the qualifying phase (including Play-Offs) to be eligible to play for another club in either of the two UEFA competitions from the group stage onwards. This proposal, originally requested by the small and mid-sized clubs and later unanimously supported by all ECA Member Clubs, reflects a strong wish from the clubs to modernise and simplify this rule on sporting, financial and consistency grounds. For example, clubs have previously not always fielded their strongest team in the qualifying phase because the club would not have been able to transfer a fielded player to another club competing in a UEFA competition

in the same season. This situation is not considered sportingly fair and leads to an undermining of the integrity of competitions at the pre-group stage. UEFA now strongly advocates that clubs pursue a responsible business model through the Financial Fair Play rules, so it is important to acknowledge the significant effect of the old rule on clubs whose budget has depended on qualification to the group stage. Clubs that do not qualify for the UCL Group Stage need to be able to re-adjust their budgets, for example by transferring a player to a new club, as the difference in revenues through participation in the UCL or UEL Group Stage has considerable financial effects for many clubs. This new rule simplifies and clarifies the eligibility criteria in line

with common practise in every domestic

championship, allowing for consistency

across different levels.

Yellow Cards

The Working Group has proposed a new rule for yellow cards. A player can only be suspended after the third yellow card during the gualifying phase (compared to two cautions as stipulated in the old regulations). Clubs who enter the qualifying phase at an early stage (Q1 or Q2) have expressed that the old rule places clubs joining the competition at a later stage at an advantage (Q3 or Play-Offs). In response, as of the 2012/13 season players are suspended for one match following their third and fifth yellow card during the qualifying phase. The deletion of yellow cards before the start of the group stage remains applicable.

Change of shirt sponsor

ECA has proposed to allow clubs to display a sub-product of a brand on their shirts where national legislation prohibits the advertisement of a certain industry. For example, if a club has a beer brand prohibited by state legislation, the club can display a soft drink or non-alcoholic variety of the beer from the same company on its shirts. Alternatively, clubs may use the logo of a charity programme.

LED Boards

For the 2012-15 competition cycle UEFA is to introduce LED advertising boards from the round of 16 onwards. The ECA Marketing & Communication Working Group has investigated a fair solution to compensate clubs who have invested in their own LED advertising system. UEFA has confirmed a rental payment fee to any club providing access to their own, or a third-party's, existing LED advertising system that conforms to the correct technical and functioning specifications required by UEFA. From the season 2015/16, clubs in the play-offs must provide LED advertising board systems free of charge to UEFA. If a club is unable to provide a LED advertising system to the required specifications, UEFA can provide an appropriate system and deduct the cost of provision from the distribution due to the club for its participation in the competition.

FINANCIAL FAIR PLAY

In March 2010, ECA officially endorsed the initiative for a more sustainable club football business model at the General Assembly in Manchester, named: Financial Fair Play. Since 2010, ECA has been committed to the Financial Fair Play project and instrumental in creating the Financial Fair Play regulations and overall framework.

The presentation of UEFA's Club Licensing Benchmarking Report in January 2011 underlined the fact that there is a strong need to introduce more discipline and rationality to club football finances. The report, an overview of the financial health of European football clubs across Europe in 2010, highlights that despite the challenging economic situation top-division clubs in Europe have increased their income by 6.6%. However, with a reported €1.6bn net loss (36% higher than the 2009 figure of €1.2bn) the financial situation in European football remains problematic

In light of the full implementation of the Financial Fair Play regulations, ECA and UEFA over the past season have finetuned the list of appropriate sanctions. In addition to the existing sanctions listed in the UEFA Disciplinary Regulations, three new sanctions have been introduced: 1) withholding of revenues from a UEFA competition; 2) the prohibition on registering new players in a UEFA

66 Financial Fair Play is essential for the future well-being of European club football. We have entered the crucial phase now and have our destiny in our own hands. At ECA, we have always supported this project and we will continue to do so for the good of our game. Clubs must act responsibly, there is no way back.

David Gill ECA Executive Board Member The 2011/12 season has seen the Financial Fair Play era officially kick off. The implementation of the Financial Fair Play rules followed a staged approach, with the overdue payables being monitored since June 2011. In a socalled 'Soft Implementation' test phase, the break-even requirement has been in place since November 2011. This test phase, based on close collaboration between ECA and UEFA, has 38 clubs from 19 different countries taking part voluntarily in this test exercise that covers the financial years 2009, 2010 and 2011. The full implementation of the break-even requirement comes into force with a first assessment during the 2013/14 season.

competition; and 3) a restriction on the number of players that a club may register in UEFA competitions. The enforcement of these new sanctions and the disciplinary measures is to be controlled by a newly created Club Financial Control Body (CFCB). At the UEFA Congress in Istanbul, amendments to the UEFA Statutes have allowed for the creation of the CFCB as an independent UEFA Organ for the Administration of Justice. The CFCB is to have competences over Club Licensing and Financial Fair Play matters and the ability to render disciplinary decisions that can directly be appealed at the Court of Arbitration of Sport (CAS). The newly reshaped CFCB exists of two chambers: 1) the 'Investigatory Chamber', which is tasked with monitoring; and 2) the 'Adjudicatory Chamber', which is tasked with actioning disciplinary sanctions.

The Financial Fair Play rules have received the full backing of the European Commission, as the regulations are in line with EU State Aid policy. UEFA President, Michel Platini, and Vice-President of the European Commission and Competition Commissioner, Joaquín Almunia, have published a Joint Statement on the issue that emphasises the consistency between the FFP rules and objectives, and the policy aims of the European Commission for State Aid. Both UEFA and the European Commission have underlined the need to ensure that the FFP rules are applied in a uniform manner across all clubs. in order to avoid any risk of discrimination or unequal treatment.

ECA has always supported the Financial Fair Play rules and is continuing to work alongside UEFA for the future of this project as it enters such a crucial phase.

Ernesto Paolillo ECA Executive Board Member and Chairman of the ECA Finance Working Group

POSITION ON TRANSFER SYSTEM & PLAYERS' AGENTS

The European Commission is currently assessing the transfer system and the findings are expected at the end of 2012. In order to help define an ECA-wide position on the transfer system. ECA has established a dedicated Task Force, which has drafted a survey investigating how the current transfer system functions. ECA Members of all sizes, and from a wide geographical spread, have responded to the survey. The analysis of the survey has provided a number of suggestions that form the basis of the final ECA position to be presented to the EU.

Overall, ECA Members are supportive of the current transfer system. The system appears to be balanced and operating adequately. Hence, it is recommended that the EU does not involve itself directly in seeking changes to the current system. Instead, the EU should apply pressure on FIFA, and involved stakeholders, to determine ways of enhancing certain aspects of the system. Some issues to consider are:

- Rules relating to Third-Party Ownership
- The possibility of harmonising transfer windows with competition schedules
- Speeding up FIFA/CAS decisions and enforcement
- Improving protection for training clubs via the possible introduction of a first-professional contract system

The general message to the European Commission is that the system is working. However, assurances need to be given to the European Commission that FIFA, and football stakeholders, are going to continue to keep a watchful eye on the system; and where possible introduce changes to continually improve the system. Collaboration with the European Commission is crucial in order to ensure any modifications comply with EU law; or in the case where modifications are outside EU law and invoke the Specificity concept that these modifications remain proportionate.

The Task Force has also discussed the topic of players' agents, which is strongly linked to the overall subject of transfers. The Task Force has reviewed the status of the new players' agents regulations project, as reported by FIFA. Three options are currently being considered with regard to the new players' agents system, including: 1) to maintain the current system of agent license and regulations; 2) to implement the new 'intermediary' approach (ie the new regulations as per the FIFA Working Group); and 3) to not regulate the activities of intermediaries under FIFA, but only to register the transfer transactions (including agent fees) and promote a recognised certification system (ie ISO or similar) for intermediaries.

As to the ECA position on players' agents, the executive board opted for a system of self-regulation outside the FIFA licensing system based on three principles:

1. TRANSPARENCY

The guiding principle whereby all intermediary transactions are registered at national and international level as part of the procedure for issuing the transfers by the entitled bodies, operations envisaged in this respect: FIFA TMS registration of international transfers including any related intermediary agreement (ie the agent agreement is a compulsory part of the documentation for a transfer); National Associations to have the same approach for internal national transfers and contract renegotiations; and club disclosure of aggregate fees paid to agents and intermediaries.

2. SELF-QUALIFICATION

The principle of agents being encouraged to set up their own standards with a proper code of conduct and an ISO certification to qualify agents. This is also the recommendation of the European Commission, which has established contact with the European Committee for Standardisation (CEN) to look into assisting agents in developing a code of conduct for their industry. Any code of conduct or certification criteria must have the consensus of all involved stakeholders, and ultimately FIFA and UEFA endorsement. ECA is prepared to play a proactive role in helping to set up a code of conduct and the qualification criteria with the agents, and promote consensus to the various stakeholders.

3. EDUCATION

The principle that underlines an educational aspect via an information and communication programme by each stakeholder in order to educate their respective members in the appropriate proper conduct in line with the new approach. This allows clubs, player unions and agents' organisations to correctly inform players on the issues related to being represented by an agent, and the role of the clubs.

SUPRANATIONAL COMPETITIONS

ECA Member Clubs have exchanged their thoughts and ideas on the possible creation of supranational or 'cross-country' competitions. An informal brainstorming session at the ECA Headquarters, between club representatives from a wide geographical spread, has outlined the main reasons to consider 'cross-country' competition as: the need to decrease the sporting gap within the top teams in Europe in order to increase competitiveness at European level; the creation of a more viable competition, from a sporting and commercial point of view; and finding a way to address the polarisation of national competitions.

All participants have been positive in respect to the idea of creating regional competitions (cup or league), but they have acknowledged there is not one single option (with regard to the format of such a competition) due mainly to calendar constraints and climatic conditions. Geographical and cultural proximity have been identified as the key criteria for creating the regions, and initial discussions have looked into the effect of any such regional competitions on the main criteria (ie country ranking, access list, etc.) for qualification to UEFA's Club Competitions.

The ECA Executive Board has confirmed its support for any future initiative by clubs to create supranational competitions with access to Europe in view of the 2015-18 Club Competition Cycle.

UEFA has also confirmed its openness to consider requests in this respect and, as a result, has mandated a working group to look into this matter in more detail (particularly with regard to the access list to European competitions). UEFA aims to present its first conclusions on this matter before the end of 2012.

FOCUS ON YOUTH

With the coming into force of the Financial Fair Play Regulations, youth development is set to play an increasingly important role in every club's future business plan.

Since youth football investment is excluded from the Financial Fair Play break-even calculation, an efficient and productive youth academy is likely to become a must-have, and aid the move away from huge transfer fees and inflated player wages. Furthermore, the concept of squad size limits, with an unlimited number of players under the age of 21, is being introduced in more and more leagues throughout Europe, encouraging clubs to invest in youth development.

It goes without saying that youth development reduces financial risks in club football and can only be beneficial to the future well-being of the game. However, at ECA, we have come to realise that we lack a real detailed and coordinated mapping and understanding of the different models of youth development that exist in Europe.

As a result, ECA decided to enlighten the situation and look into this matter in more detail. A dedicated Task Force, mandated to visit and report on the different youth academies and their respective youth development philosophy across Europe, has led to the publication of the first ECA Youth Academy Report: a guide designed and focused on youth development, which aims to provide advice and share experiences on youth academies with the clubs.

Additionally, ECA involved itself strongly in another important matter related to youth development, namely the creation of a European Youth Club Competition.

During the 2011/12 season, several ECA Member Clubs have participated with their Under-18 youth teams in a youth club competition, organised by a private company, aimed at European level: the 'NextGenSeries'. This competition has been well received by all the participating clubs and prompted discussion among the various European football stakeholders. The discussion has resulted in the UEFA Club Competitions Committee deciding to set up a working group composed of representatives from ECA, EPFL and UEFA to evaluate the possible introduction of such youth club competition under the umbrella of UEFA. Initial discussions have led to the conclusion that there is unanimous support from the European football family to create a European Club Competition for youth players. The reasons in favour of such competition are many-sided: to reduce the gap between the club's youth and first team; to offer international experience and competitive matches to youth players; and to further develop youth football at professional club level. These objectives are in line with the Financial Fair Play principle to promote youth development.

The working group has outlined a proposal for a youth club competition, which has been endorsed by the UEFA Club Competitions Committee and fully accepted by the UEFA Executive Committee at a meeting in Kiev on the 30th of June 2012.

This new UEFA Youth Club Competition is to begin in 2013/14, with access reserved to the Under-19 youth teams from the 32 participating clubs in the UEFA Champions League group phase. The teams are to play a group phase with the same group composition and calendar as the UEFA Champions League. The knock-out phase is formed of single leg ties, with the semi-finals and final to be played at neutral venues. For the initial two-year trial period, the two finalists play a maximum of 10 matches in total.

A permanent, joint ECA/UEFA working group is developing the overall concept (ie regulations, branding, etc.) before it kicks off in 2013.

66 With the introduction of the Financial Fair Play rules, I am convinced that clubs will focus even more on youth development. A successful youth academy with the right philosophy is central in securing a sound and sustainable future of every club.

> Maarten Fontein ECA Executive Board Member and Chairman of the ECA Youth Working Group

ECA MEDIATION

With the establishment of the ECA Mediation Service, ECA has created a competent platform to hear disputes of a financial nature between two ECA Member Clubs. Mediation is a negotiation assisted by an independent third-party with the aim of finding a solution between the two parties. This service has been introduced during the 2011/12 season in order to offer ECA Member Clubs the opportunity to solve disputes in a cost and time effective manner, but without having to consult the competent body at FIFA or CAS. (It is commonly known that it can take FIFA up to 2 years to render a decision on a specific case.) With this new service, ECA meets a particular demand from ECA Member Clubs, who have unanimously endorsed this new initiative at the General Assembly in September 2011.

The independent and impartial mediators are chosen from the ECA Legal Advisory Panel (LAP) and appointed by the LAP Chairman. The ECA Mediation Service can only hear financial disputes between member clubs, for example disputes relating to training compensation, solidarity mechanism or the execution of transfer agreements. The ECA Mediation Service is completely confidential and does not prevent the parties of addressing FIFA/ CAS at a later stage, in the case of failure of mediation. With ECA Mediation Service now entering its second season, the LAP hopes that member clubs take advantage of this service.



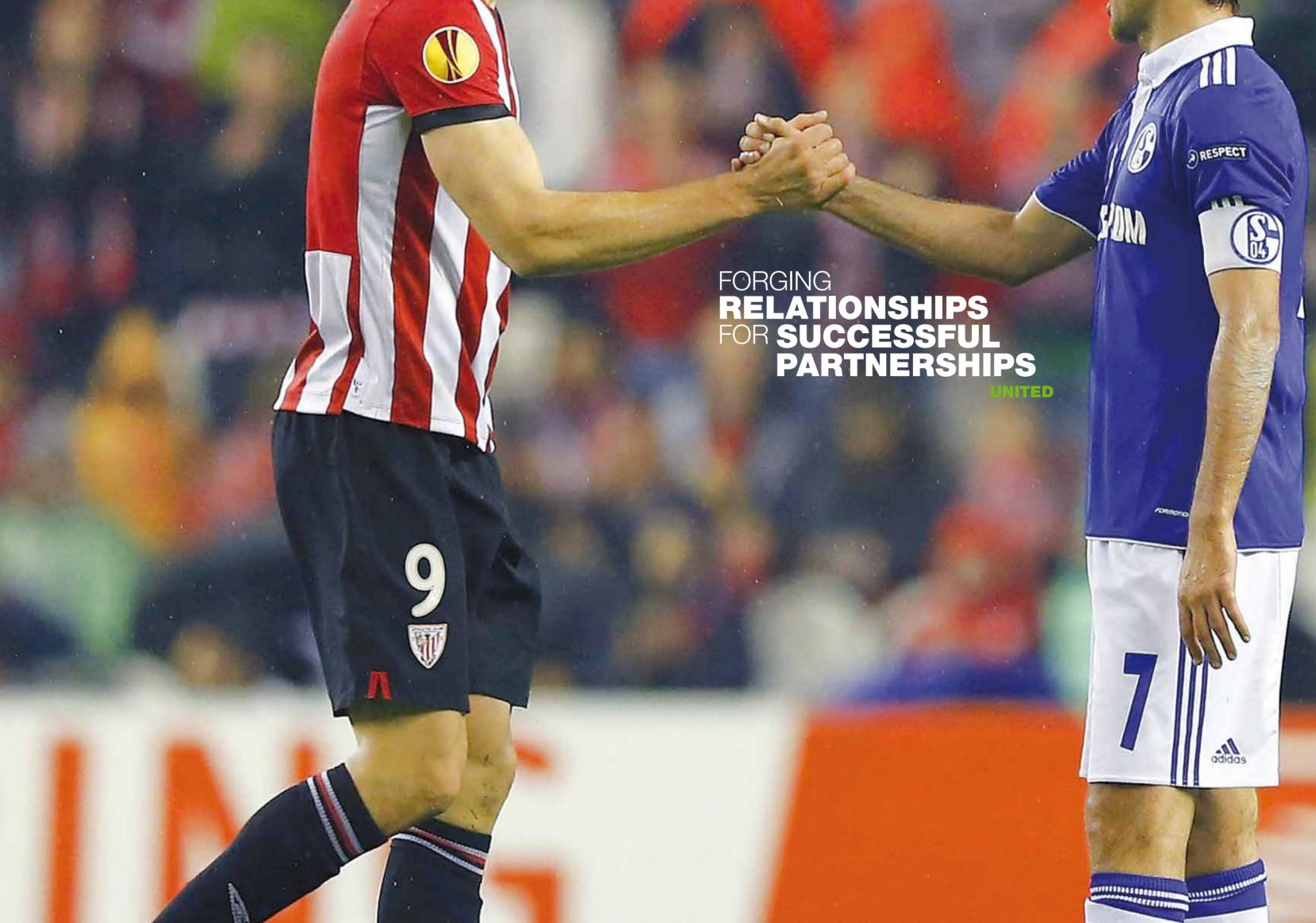
FORGING RELATIONSHIPS FOR SUCCESSFUL PARTNERSHIPS UNITED

3

mong

TON TON





ECA AND EU

A busy year on the political front has seen the EU and governments increasingly involved in the issues of interest to football. ECA dialogue has been well received by all parties in these respects, and this has further cemented ECA's position as a key stakeholder. Public authorities are keen to engage with ECA on all subjects of direct importance to clubs, and ECA has sought the support of the EU in helping clubs to gain more power in the governing bodies' decision-making process. The EU has been sympathetic to ECA views on the matter and has informed both UEFA and FIFA of their concerns in relation to the manner in which decisions are reached.

EU SOCIAL DIALOGUE: AUTONOMOUS AGREEMENT

ECA Chairman, Karl-Heinz Rummenigge, and senior representatives from UEFA. EPFL and FIFPro met in Brussels on the 19th of April 2012. This meeting has witnessed the signing of the Autonomous Agreement for the minimum requirements regarding standard player contracts in professional football. The signing of the agreement, attended by the EU Commissioner responsible for employment, Mr Laszlo Andor, and the EU Commissioner responsible for Sport, Mrs Androulla Vassiliou, is the result of lengthy negotiations between the EU Social Dialogue Partners.

The EU Social Dialogue is a platform offered by the European Commission for representatives from both employees and employers of a specific industry to discuss and agree on social and labour conditions on a European Union level. The EU Social Dialogue in professional football has been created in 2008. ECA, alongside EPFL, represents the employers, while employees are being represented by FIFPro Division Europe. Additionally, UEFA has been actively involved in the discussions as UEFA are likely to have a role to play with regard to the implementation of the Autonomous Agreement in countries which lack professional leagues and players' unions.



ECA Chairman Karl-Heinz Rummenigge (left) and EU Commissioner László Andor (right) in Brussels, the 19th of April 2012.

The Professional Football Contract Minimum Requirements are a list of contractual clauses that should be included in the contract for every professional football player across Europe. It aims at creating a standardised employment contract throughout the European Union/UEFA Member Associations, and outlines:

- The form of the contract
- The obligations of the clubs and the obligations of the players to be listed in the contract
- · The inclusion of an 'image right' clause in the contract
- The inclusion of a disciplinary procedure in the contract
- A clause on dispute resolution
- The inclusion of a clause for the final provisions of a contract (ie applicable law, jurisdiction, authoritative language, etc.)

The focus of implementation of this agreement is on Eastern European Countries. In many Western European countries the standard contract already in use contains, or in certain cases foresees more specified provisions than, the minimum requirements. ECA continues to work alongside the EU Social Dialogue Partners and has committed to use its best endeavours to ensure the implementation of this agreement.





From left to right: Philippe Piat, Karl-Heinz Rummenigge, Androulla Vassiliou

RELATIONS WITH EUROPEAN COMMISSION

Meetings with many different Directorate Generals of the European Commission in 2011 have helped ECA to strengthen relations at all levels. With the European Commission currently in the process of assessing the rules relating to the transfer market, an external body has been commissioned to undertake an extensive study on the matter. ECA has met with the authors of this study to provide details of ECA's official position on the matter, and individual ECA Member Clubs have provided their views and experiences on the transfer system.

DEVELOPMENTS AT THE EUROPEAN PARLIAMENT

Much of the focus of the European Parliament in 2011 has been on the adoption of a report outlining its position on the European Commission's Communication on Sport (adopted in early 2011). ECA has extensively lobbied both the report's author, Spanish MEP. Santiago Fisas, and his fellow MEP's to ensure that the final report (adopted in February 2012) is in line with the thinking of ECA Member Clubs. Of particular importance has been the call by the European Parliament for governance structures to be open, democratic and transparent; and for there to be an insurance system and adequate compensation to clubs for the release of their players. The inclusion of these topics came about following explicit demands by ECA – a reflection of ECA's strong influence within the European Parliament. Another report of relevance (adopted in November 2011) covers on-line gambling. ECA, alongside other football stakeholders, has lobbied MEP's to call for the inclusion of an article for the fair distribution of revenues to competition organisers in return for the right of betting operators to offer bets on matches. Despite strong and vociferous opposition from the betting operators, ECA has been successful in having the article included in the final report.



In 2011, the ECA Executive Board has agreed to collaborate with like-minded organisations from handball and basketball on EU matters where positions coincide. ECA regularly liaises with Forum Club Handball (FCH) and Euroleague Basketball. Discussions focus on topics such as governance, the international match calendar, insurance, and compensation for the release of players for international duty. These meetings allow ECA to understand how clubs from different sports deal with similar issues and how football can learn from these experiences in relations with governing bodies.

RELATIONS WITH EU GOVERNMENTS

EU governments meet regularly to discuss sports issues. ECA has attended a meeting of EU government representatives, the 'EU Sports Directors' meeting on Governance in Sport, in Gdansk, Poland, hosted by the Polish Presidency. A number of sports stakeholders have attended, including FIFA, UEFA and EPFL. At the meeting, ECA once again re-iterated calls for decision-making structures to be more open, transparent and democratic. A similar meeting, hosted by the Danish Presidency in Copenhagen has addressed the issue of match-fixing. Both these meetings provide a platform for ECA to spell out its position on the key issues to all EU governments. These meetings also allow ECA to develop ties and build relationships with the key personnel in the administration of Sports Ministries from across the EU.

ECA AND EU: 2011/12 IN REVIEW

The last 12 months has seen ECA continue to engage actively with the EU and governments from across Europe with the aim of ensuring that policy and legislation impacting football are beneficial to clubs. ECA is well established on the EU landscape, and fully involved in all political developments impacting football. ECA's expertise and day-to-day involvement in football ensures that the EU, and its institutions, seek ECA advice and expertise on a wide variety of matters. Looking ahead, ECA is going to continue to stand up for Good Governance in Sport. ECA's recent participation in the EU Expert Group on Good Governance in Sport alongside 27 EU Member States and key stakeholders from the world of sport, and the ultimate endorsement of suggestions made by ECA during the meeting, underlines that ECA is a respected advocate of Good Governance. ECA continues to engage actively with the EU in order to ensure that any further political developments are in line with the views and positions of ECA Member Clubs.



Over the last year, Poland has faced two hugely important challenges: the presidency of the Council of the European Union, and acting as co-hosts for the UEFA EURO 2012™.

It is fair to say that the UEFA EURO 2012[™] proved to be a great success, both on and off the pitch, and the Polish government is extremely proud to have staged such a successful and important tournament in collaboration with Ukraine.

Throughout the second half of 2011, Poland has been responsible for the presidency of the Council of the European Union. During this period, we have kept the issue of good governance at the top of the sports political agenda, Alongside ECA, and other stakeholders, we have worked on defining the principles of good governance within sport.

In today's world, sport is waiting for changes in its governance. There is a need for greater democracy, transparency and gender equality. We also require accountability in decisionmaking processes and inclusiveness in the representation of stakeholders, so that all those involved contribute meaningfully in decisions that impact the future of sport.

The experience we have gained from the EU presidency, and the success of UEFA EURO 2012[™], proves to me that if sport is to progress it is absolutely fundamental that we continue to look at ways to improve its governance model.

At ECA's General Assembly, held in Warsaw last February, I have made a point to address the clubs on this and other important topics such as Financial Fair Play.

I am convinced that ECA has a vital role to play in helping to develop better governance models by collaborating closely with other stakeholders and sports governing bodies. My fellow EU sports ministers, and myself, remain committed to working alongside the clubs in helping to ensure the sustainable development of football throughout Europe.





EU Sports Director Meeting in Copenhagen

MESSAGE FROM THE MINISTER OF SPORT AND TOURISM OF THE REPUBLIC OF POLAND

Toamua Mucha

Joanna Mucha Minister of Sport and Tourism of the Republic of Poland



BUILDING AGREEMENT ACROSS EUROPE UNITED

Bennice Benny

SOU CAMPEA

C76 BENFICA

EU SOU BENFICA

BENFICA

EU SOU BENFICA J SOU CAMPERO EADI

TE RE BENE CAMPEÕES

U SOU BENFICA

123 124 CAMPEÃO L BENFIC EU SOU BENFIC

> SLB JELELA SOU BENFICE GLORIOSO

> > 232

NEId

AMOSTE BENFICA SOU BENFICA EU SOU CAMPEÃO.

IFM RON CVWb

册

tmn

SL BENFICA CHELSEA

CENTENARIO 2004

CH

CA

PEOES S.L.BENFICA GLORIOSO SI B

AMO-TE BENFICA

ort Lien

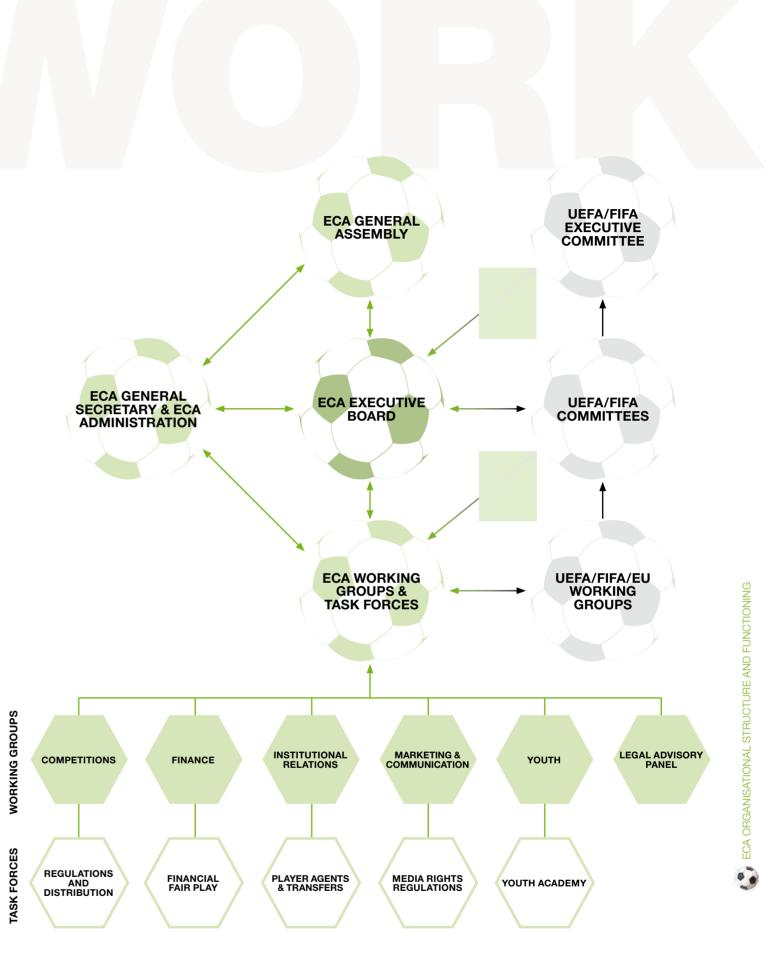
TENER:

H AMO TE RENFICA OF MAIOR CLUBE DO MUNDO! S.L



ORGANISATIONAL STRUCTURE and FUNCTIONING

The ECA Executive Board is made up of fifteen members elected by the ECA General Assembly, who are responsible for representing ECA at UEFA, FIFA and EU level; and supported by dedicated ECA Working Groups. Individual working groups liaise with ECA representatives participating in UEFA/FIFA/EU committees, and if required, working groups can draw on the services of ECA Task Forces for assistance on specific matters that require urgent decision-making.



A full list of Working Group and Task Force Members, as well as all ECA Representatives in UEFA/FIFA/EU committees, is included in the appendix.

Sandro Rosell

2nd Vice-Chairman

Board Member since 2010

Club: FC Barcelona (ESP)

- Chairman ECA Marketing & Communication Working Group
- Member UEFA Club Competitions Committee
- Member Organising Committee for the FIFA Club World Cup

Chairman Board Member since 2008

Karl-Heinz Rummenigge

Club: FC Bayern München (GER) Chairman ECA Institutional Relations

- Working Group
- Member UEFA Events SA Board
- Member FIFA Committee for Club Football
- Member FIFA Strategic Committee
- Member FIFA Football Committee

Umberto Gandini 1st Vice-Chairman

Board Member since 2008

Club: AC Milan (ITA)

- Chairman ECA Competitions Working Group
- Member UEFA Professional Football Strategy Council
- Member UEFA Club Competitions Committee
- Member FIFA Committee for Club Football

ECA EXECUTIVE BOARD^{2011/12}

Ebru Köksal, and John McClelland, have left their clubs Galatsaray SK and Rangers FC respectively, and therefore have stepped down from the ECA Executive Board during the 2011/12 season. ECA would like to thank both for their commitment, time and contribution to ECA over the past years. ECA wishes them the best of luck for the future.

It is to be noted that, Ebru Köksal, is the first woman ever to be elected to an Executive Board of an international football association.

In February 2012, Executive Board elections during the ECA General Assembly filled the vacancies, with Theodoros Giannikos, Olympiacos FC, and Jakub Otava, AC Sparta Praha, elected as new Board Members for the remaining period of the current membership cycle (ie the end of the 2012/13 season).

Ebru Köksal



David Gill

Board Member since 2009 Club: Manchester United FC (ENG)

- Member UEFA Professional Strategy Council
- Member UEFA Club Competitions Committee

Ernesto Paolillo

Board Member since 2008

Evgeny Giner

Board Member since 2010 Club: PFC CSKA Moskva (RUS)

 Member UEFA Club Competitions Committee

Diogo Paiva Brandão

Board Member since 2010 Club: FC Porto (POR)

 Member UEFA Club Competitions Committee

- Chairman ECA Youth Working Group
- Strategy Council

Club: FK Ekranas (LTU)



Florentino Pérez



3rd Vice-Chairman Board Member since 2008 Club: RSC Anderlecht (BEL)

11/12 2 Ca EXECUTIVE ECA ...

ECA MEMBERSHIP

At the start of the 2011/12 season, ECA has welcomed many new members. With a total of 201 Member Clubs, ECA has passed the 200 Member Clubs landmark. ECA Member Clubs are representative of all 53 UEFA National Associations, with 103 Ordinary Members and 98 Associated Members.

In principle, and as set out by the ECA Organisational Regulations, an ECA Membership Cycle lasts two years. However, the executive board proposed to the General Assembly in February 2011 to extend the current ECA Membership Cycle (2010-2012) by one year, until the end of the season 2012/13. The reason for this proposal has been to harmonise the ECA Cycle with the UEFA Comittees Cycle. This allows for consistency between the ECA Executive Board Cycle and ECA representation on UEFA Committees. The extension is only applicable to the current cycle. As from the season 2013/14, the ECA Membership Cycle will again cover 2 years as usual. This proposal was unanimously approved by the General Assembly.

Ordinary Members

The precise number of ECA Ordinary Member Clubs from each member association is established every two years at the end of the UEFA season on the basis of the official UEFA Association Ranking. For the current ECA Membership Cycle (2010-13*), the nomination of Ordinary Members was based on the UEFA Association Ranking 2010.

- Associations ranked 1st-3rd: 5 Clubs
- Associations ranked 4th-6th: 4 Clubs
- Associations ranked 7th-15th: 3 Clubs
- Associations ranked 16th-26th: 2 Clubs
- Associations ranked 27th-53rd: 1 Club

Associated Members

ECA offers Associated Membership to:

- Founding members and clubs who have been Ordinary Members during an earlier cycle
- Clubs who have won the UEFA Champions League (or former European Club Champions Cup) since its first season in 1955/56
- Clubs who are qualified for the Group Stage of the UEFA Champions League in a given season (until the end of the cycle only)

Furthermore, clubs who fulfil the sporting, financial, legal and organisational criteria as set out in the ECA Membership Policy can apply for ECA Associated Membership.

* The current ECA Membership Cycle exceptionally lasts until the end of the season 2012/13.

137 members	144 members
2008/09	2009/10
00000	00000
000000	000000
000000	000000
000000	000000
00000	
000000	
00000	000000
00000	00000
999999	000000
00000	
000000	000000
000000	000000
000000	000000
999999	
<u>aaaaa</u>	
<u></u>	
<u></u>	
<u></u>	
00000	
00000	
999999	
00000	00000
00000	00000
00000	
99	99999
	9999

al the the the



ECA ORDINARY MEMBERS 2011/12



ENGLAND
Manchester United FC
Chelsea FC
Arsenal FC
Liverpool FC
Tottenham Hotspur FC



GERMANY FC Bayern München SV Werder Bremen Hamburger SV FC Schalke 04



UKRAINE FC Shakhtar Donetsk FC Dynamo Kyiv FC Metalist Kharkiv



FC Barcelona Sevilla FC Real Madrid CF Villarreal CF Valencia CF



FRANCE Olympique Lyonnais FC Girondins de Bordeaux Olympique de Marseille LOSC Lille Métropole



ROMANIA FC Steaua București FC Rapid București SC Dinamo 1948 București



FC Internazionale Milano AC Milan AS Roma ACF Fiorentina Juventus



RUSSIA PFC CSKA Moskva FC Zenit St. Petersburg FC Spartak Moskva FC Lokomotiv Moskva



FC Porto SL Benfica Sporting Clube de Portugal



NETHERLANDS PSV Eindhoven AFC Ajax AZ Alkmaar





SWITZERLAND FC Basel 1893 FC Zürich FC Thun

SCOTLAND

Rangers FC

Celtic FC





AUSTRIA FC Red Bull Salzburg FK Austria Wien



NORWAY Rosenborg BK SK Brann Bergen



Fenerbahçe SK Galatasaray SK Beşiktaş JK







BULGARIA PFC Levski Sofia PFC Litex Lovech



ISRAEL Hapoel Tel-Aviv FC Maccabi Haifa FC



SLOVAKIA MŠK Žilina ŠK Slovan Bratislava

R. Standard de Liège





GREECE Panathinaikos FC Olympiacos FC AEK Athens FC



DENMARK FC København Aalborg BK Odense BK



CZECH REPUBLIC SK Slavia Praha AC Sparta Praha



CYPRUS Anorthosis Famagusta FC Apoel FC



SWEDEN

Helsingborgs IF IF Elfsborg





SERBIA FK Partizan FK Crvena Zvezda



BELARUS FC BATE Borisov



POLAND KKS Lech Poznań Wisła Kraków SA



REPUBLIC OF IRELAND Saint Patrick's Athletic FC

 $\left(\mathbf{E} \right)$

LITHUANIA

FK Ekranas



CROATIA NK Dinamo Zagreb



FINLAND FC Honka Espoo



F.Y.R. MACEDONIA FK Rabotnički

FC LEVADI

ESTONIA

WALES

Bangor City FC

FC Levadia Tallinn





ALBANIA KF Tirana







F91 Dudelange



SAN MARINO SP Tre Fiori



BOSNIA-HERZEGOVINA FK Sarajevo



MOLDOVA FC Sheriff



SLOVENIA NK Domžale



GEORGIA FC Dinamo Tbilisi



AZERBAIJAN FK Baku

48



ICELAND FH Hafnarfjörður



HUNGARY Debreceni VSC






NORTHERN IRELAND Glentoran FC



MALTA Valletta FC





FK Ventspils



LATVIA





ECA MEMBERSH





ENGLAND Aston Villa FC Everton FC Fulham FC Manchester City FC Newcastle United FC



RC Deportivo La Coruña Club Atlético de Madrid



ITALY US Città di Palermo SSC Napoli Parma FC U.C. Sampdoria



GERMANY Bayer 04 Leverkusen BV Borussia Dortmund Borussia VFL 1900 Mönchengladbach Eintracht Frankfurt VfB Stuttgart VfL Wolfsburg



UKRAINE FC Dnipro Dnipropetrovsk



FRANCE AJ Auxerre AS Monaco FC Paris Saint-Germain FC Racing Club de Lens



ROMANIA CFR 1907 Cluj FC Oțelul Galați



RUSSIA FC Rubin Kazan



Sporting Clube de Braga Marítimo da Madeira Futebol



NETHERLANDS Feyenoord Rotterdam sc Heerenveen FC Twente FC Utrecht



SWITZERLAND Grasshopper-Club Zürich BSC Young Boys FC Sion (suspended)



SCOTLAND Aberdeen FC Heart of Midlothian FC



AUSTRIA SK Rapid Wien SK Sturm Graz



NORWAY Lillestrøm SK Vålerenga IF Viking FK











IFK Göteborg

MFMBF

ECA

•



SERBIA FK Vojvodina



BELARUS FC Dinamo Minsk FC Shakhtyor Soligorsk



BOSNIA-HERZEGOVINA NK Široki Brijeg FK Željezničar



MOLDOVA CSC Zimbru Chişinău



GEORGIA FC WIT Georgia FC Zestafoni



POLAND KP Legia Warszawa KSP Polonia Warszawa



REPUBLIC OF IRELAND No associated member in 2011/12



LITHUANIA FK Sūduva



SLOVENIA NK Maribor



AZERBAIJAN PFC Neftchi Azal PFC Baku



CROATIA HNK Hajduk Split



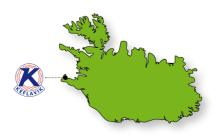
FINLAND HJK Helsinki Myllykosken Pallo-47



LATVIA FK Liepājas Metalurgs Skonto FC



HUNGARY Ferencvárosi TC Györi ETO FC



ICELAND Keflavík FC



F.Y.R. MACEDONIA FK Vardar



ESTONIA FC Flora Tallinn

WALES

Llanelli AFC

The New Saints FC






FK Zeta



NORTHERN IRELAND Cliftonville FC Linfield FC





MALTA Birkirkara FC Hibernians Football Club











LUXEMBOURG CS Grevenmacher



SS Murata





LIECHTENSTEIN No associated member in 2011/12

ALBANIA



MONTENEGRO





KAZAKHSTAN

No associated member in 2011/12

FAROE ISLANDS B36 Tórshavn

HB Tórshavn NSÍ Runavik



FC Santa Coloma



SAN MARINO

BRINGING EVERYONE INTO PLAY UNITED

R,

Contantes

11.

do



ECA INSIDE

ECA's mission is to ensure the highest level of club representation with European football stakeholders. At the same time, ECA strives to offer a wide range of services for all Member Clubs. Through publications, research and workshops ECA distributes a variety of information on European and world football matters. ECA aims to share knowledge and best practice from over 200 European clubs to benefit all those involved in football. By fostering the exchange of information and expertise with UEFA, or other football stakeholders, ECA has continued to add value to its members over the years. Member Clubs may face each other on the pitch intent on winning the game, but they work as one team off the field to improve ECA and the future of football. At ECA, we call this passion, 'competitive friendliness' a willingness to challenge, and be challenged, for the betterment of everyone.

NEW ECA WEBSITE

The official ECA Website www.ecaeurope.com has undergone a re-launch during the 2011/12 season. The website has been completely overhauled in terms of design and functionality. The new site aims to be user-friendlier and increase site traffic. The public site remains the first point of reference for media and thirdparties, offering up-to-date news and information about ECA and its members. The private site, only accessible to ECA Members, aims to further enhance communication between ECA members. It does this through a comprehensive directory, dedicated forum section and an extensive document archive of important documents, reports and research studies released by ECA and other football stakeholders. All documents are available for download



ECA LEGAL SERVICES

With the establishment of the ECA Legal Advisory Panel in April 2011, ECA Legal Services is now in effect. Created with the objective of offering ECA Member Clubs general legal advice on FIFA/UEFA regulations, and on the established jurisprudence and procedural rules of the Court of Arbitration for Sport (CAS), UEFA and FIFA. Requests for advice from ECA member clubs has underlined the strong need for legal support on specific legal matters that affect the day-to-day business of clubs. Over the 2011/12 season, ECA Legal Services has focused on supporting and aligning the club members of the FIFA Dispute Resolution Chamber (DRC) as it is extremely important to ensure a harmonised approach of the club representatives within the DRC. ECA has started to work together with all DRC club members to organise pre-meetings that discuss club interests prior to the actual DRC hearings. This exercise proves very useful as it allows the club representatives to be better prepared to defend the legitimate interests of the club.





ECA RESEARCH

In 2012 two big international tournaments have taken place: the African Cup of Nations in Equatorial Guinea/Gabon, and the UEFA EURO in Poland/Ukraine. ECA conducts a Player Release Analysis for such competitions to show the overall global situation of players released by clubs, with a special focus on players that are registered with European clubs. The full reports on both these competitions are available for download from the ECA website www.ecaeurope.com and key facts and figures of both analyses can be found in the appendix of this annual report.



ECA AWARDS

Introduced in 2010, the ECA Awards have already become a tradition. Their aim is to reward ECA Member Clubs for outstanding club performances, encourage best practice and highlight successful club management.

In September 2011 at the ECA General Assembly in Geneva, the four winners of the 2nd Edition of the ECA Awards have been recognised for the following achievements:

European Club of the Year 2011

FC Barcelona (ESP)

For outstanding results during the 2010/11 season, at both European and domestic level: FC Barcelona crowned their success at domestic level (League and Supercup) by winning the UEFA Champions League 2011 against Manchester United FC (3-1) at Wembley Stadium in London.

Best Sporting Progress 2011

SC Braga (POR)

For impressive progress in European competition in the 2010/11 season: Braga's participation in the UEFA Champions League Group Stage 2010/11 realised their first-ever participation in the competition. Finishing third in their group, Braga continued their European adventure in the Europa League, eventually reaching the final against FC Porto (0-1) and with this performance the club significantly improved in the UEFA Club Coefficient Ranking 2011.

Best Achievement (non-sporting) 2011

FK Baku (AZE)

For development of a new Youth Academy: FK Baku set new standards in the development of youth players in Azerbaijan. FK Baku, and Azeri football as a whole, benefited from building a state-of-the-art youth academy for more than 400 players.

Best Community & Social Responsibility (CSR) Programme 2011 Celtic FC (SCO)

For the CSR Programme 'Ability Counts': Celtic FC launched a programme specifically designed for children with Down's Syndrome. The programme, started in November 2010, proved a huge success, receiving excellent feedback from parents, participants and Down's Syndrome Scotland. The 'Ability Counts' programme's three main objectives are:

- To engage within the heart of the community, focus on children with Down's Syndrome, and provide an opportunity to play football in a fun, but challenging, environment
- To improve overall fitness levels, and the health and wellbeing of children with Down's Syndrome, while helping to increase social skills through the teaching of individual and team skills
- · To promote inclusion and enhance society's acceptance of diversity through the positive presence of this programme





d Nariman Mehdivev



eter Lawwell (Celtic FC),

An independent panel, for the first-time, nominated the ECA CSR Award Winner, the panel included:

- Mr. Senes Erzik, UEFA Vice-President and Chairman of the Committee for Fair Play and Social Responsibility at UEFA (2009-11) and FIFA
- Mr. Avraham Burg, Chairman of Mifalot, Hapoel Tel-Aviv FC's Education and Social Project (Winner of the ECA CSR Award 2010)
- Mr. Ivo Belet, leading Member of the European Parliament (MEP) on football matters and author of the European Parliament report on the future of professional football in Europe

ECA CSR PUBLICATION

Following a proposal from the ECA Marketing & Communication Working Group, chaired by ECA Vice-Chairman, Sandro Rosell (FC Barcelona), ECA has released a publication dedicated to the CSR Projects of its member clubs. The aim of the first ECA CSR publication is to present the beneficial work European club football is doing in the field of CSR, and to offer examples to any club in Europe of the kind of CSR initiatives that are already in action. This publication can be seen as a best practice handbook, in the hope that many other clubs undertake similar initiatives in their communities. Fifty-four ECA Member Clubs, from a wide geographical range with different budgets, have submitted projects showcasing their involvement in the local community and wider society. All projects underline that football, and sport in general, have an important social and educational role to play.



ECA REPORT ON YOUTH ACADEMIES

Based on an initiative by the ECA Youth Working Group, chaired by Maarten Fontein (AZ Alkmaar), ECA has published the first report on youth academies. This report aims to share experiences on youth academies among football clubs in Europe. The report provides a comparable perspective that underlines the different approaches and philosophies of youth academies across the continent. It does not classify different academies, but rather acknowledges what is happening and shares this with interested clubs in order for them to compare and assess their own academy. A dedicated ECA Task Force has made several field visits to youth academies of different

ECA Awards History







sizes across Europe, and this has formed the basis of a qualitative analysis involving detailed case studies. The report also offers a wider picture via information it has gathered through a survey, responded to by 96 ECA Member Clubs. This survey has revealed many interesting facts and figures on topics including organisational structure, scouting, coaching, education, and infrastructure. Each topic has been summarised to allow for key recommendations on each topic to be made. In an era where the Financial Fair Play Regulations promote youth investment and demand more attention to youth development, the ECA Report on Youth Academies is a great source of inspiration for every club in Europe.

ECA LEGAL BULLETIN

As part of ECA Legal Services, a legal publication has been introduced to complete the services offered to ECA Members. The first ECA Legal Bulletin has been presented at the ECA General Assembly in September 2011, in order to provide ECA Member Clubs with practical knowledge based on ECA's participation in the FIFA Dispute Resolution Chamber (DRC) as well as to share best practice on regulatory and legal matters. The bulletin gives practical answers to frequently asked questions by ECA Member Clubs on a wide range of legal issues. With the football business continuing to develop at a dramatic pace, it is vital for club lawyers to stay up-todate on recent jurisprudence that may affect their club's business. ECA has received very positive feedback from ECA Members, and many sports lawyers from outside ECA, and further editions of the ECA Legal Bulletin are planned.





ECA REGIONAL MEETINGS

Following the signing of the 2012 MoU, ECA has organised a series of regional meetings in order to inform ECA Member Clubs in more detail about this milestone. The meetings are aimed at gathering the clubs' views and opinions on this and other topics of discussion. FC Shakhtar Donetsk has hosted ECA Members from Eastern Europe, and HJK Helsinki and FC Steaua Bucuresti have welcomed clubs from Scandinavia and Central-Eastern Europe respectively. The meetings have been very informative and useful in offering a perfect platform for clubs to discuss a wide-range of ECA-related topics in small, informal groups. Topics including the international match calendar, player eligibility, transfer system, and player agents all made for interesting discussion among the members present.



ECA Members at HJK Helsinki



ECA Members from Eastern Europe hosted by FC Shakhtar Donetsk

ECA WORKSHOPS

Following the successful staging of the first ECA workshop for 'New Media' in the 2010/11 season, the past season has seen the running of two additional ECA workshops. The first workshop at Camp Nou Stadium in Barcelona on the 14th of November 2011 discussed the integration of fan relations with safety and security. The ECA Institutional Relations Working Group tabled the topic at the workshop as it regarded the topic important for ECA Members to discuss and share their experiences on different approaches to fan relations. The workshop, attended by a wide variety of clubs, offered an in-depth insight into many of the different issues regarding fan safety and security across Europe. Representatives from fan groups such as Football Supporters Europe and Supporters Direct also attended and shared their views and experiences to give the fans' perspective to all present at the workshop.

During the morning of the workshop, three ECA Members presented their work on fan relations at their respective clubs: Cédric Dufoix, General Secretary Olympique de Marseille; Bernhard Heusler, Vice-Chairman FC Basel 1893; and, Marko Vjetrović, Director Foreign Affairs FK Partizan. Each member clearly outlined the problems in their respective countries and what measures have been needed to solve these issues. An extensive Q&A session followed each presentation, during which all participants had the opportunity to share their ideas and experiences in tackling similar issues in their countries. In the afternoon session, a roundtable discussion titled: 'Assessing the different approaches of clubs in the area of fan relations' further added to the morning's interesting discussions.

On the 3rd of May 2012, following an LAP proposal, the first 'Legal Workshop' for lawyers took place at the Allianz Arena in Munich. Rather than focussing on the theoretical topics many sports law conferences have on their agenda, the workshop instead focussed on the legal issues that club lawyers face on a day-to-day basis. Presentations at the workshop preceded the participants dividing into two smaller groups in order to discuss the specific issues in more detail. The presentations covered topics that included: 'Economic Rights and Third Party Ownership', Daniel Lorenz, Head of Legal FC Porto;, 'Role of the FIFA TMS and its disciplinary powers', Mark Goddard, General Manager FIFA TMS; 'The use of unilateral options and contractual promises/dangers'. Eugene Krechetov, Head of Legal FC Lokomotiv Moskva; and 'Match fixing and UEFA's disciplinary powers and jurisprudence', Wouter Lambrecht, ECA Legal Manager.

In combination with this legal workshop, ECA, Martens Rechtsanwälte and FC Bayern München hosted a seminar entitled: 'Disputes in Sport'. This seminar looked at the different ways of settling disputes in sport. In particular, the differences between the in-house model of football and the outsourcing system of basketball. ECA has been represented at the seminar by: Ivan Gazidis, Arsenal FC, who is a member of the FIFA Dispute Resolution Chamber and as such explained the FIFA judicial system; José-Maria Cruz, Sevilla FC, who outlined UEFA Financial Fair Play; and Dr. Michael Gerlinger, FC Bayern München, who presented on ECA Mediation.

Both workshops have proved very successful and a useful platform for members to exchange knowledge and best practice in their respective areas. The concept of workshops ensures members appreciate that ECA is their organisation. ECA aims to continue workshops and the support of members in the development of the club game at all levels.

FRIENDLY MATCH **& TRAINING CAMP SERVICE**

During the last season, ECA has offered a new service to its

member clubs with the aim to exchange information on training

camps and friendly match enquiries. This service, introduced to

easily, provided an overview on where fellow member clubs are

help ECA Members find opponents for friendly matches more

organising their training camps during the winter and summer

break. Members are invited to inform the ECA Administration

on any camps and matches which they would like included on

the overview sent out to all members by e-mail on a weekly basis.

hard Heusler (FC Basel 1893)



The Fan Relations Workshop in Barcelona



The Legal Workshop in Munich

ECA FOOTBALL TOURNAMENT

In September 2011, the annual ECA Football Tournament at the ECA General Assembly has once again proved itself a great success. Perfect weather, and pitch conditions, and the participation of former internationals including Luis Figo, Emilio Butragueño and Frank Baumann, have made the 3rd Edition of the ECA Football Tournament a truly memorable event. 5 teams have competed in a round robin mode, with the 'white team' captained by ECA Executive Board Member, David Gill (Manchester United FC), being crowned the ECA Cup Winner 2011, with their defender, Frank Baumann (SV Werder Bremen), also taking the title, 'Player of the tournament'.



ECA Cup Winner 2011













BEGINNING NEW GOALS UNITED







IL OT VE

Time T

encontrol alongen interest and extended and the second all states in the

340

Jandanoant

016

stat giving

contraction with the state of the second second with a strip of the second second

and grand of a second second and a second

and and



LOOKING

The new season will again be a busy one for ECA with many exciting challenges ahead of us. The top priorities on the ECA Agenda for 2012/13 will undoubtedly be the relationship with FIFA and discussions concerning possible changes to UEFA's Club Competitions for the 2015-18 cycle.

> 66 In a difficult macro-economic environment, the Financial Fair Play kick-off during the season 2011/12 is a mid-term guarantee of economic sustainability and sporting fairness for European clubs. However, the success of the fundamental structural changes imposed by these new rules in the clubs' financial management and strategy require a commitment from all clubs to abide by the same rules, overriding any national regulatory discrepancies.

> > Jean-Michel Aulas ECA Executive Board Member and Chairman of the ECA Finance Working Group

RELATIONS WITH FIFA

Whilst negotiations with UEFA have led to very satisfactory results cumulating in the signing of a new MoU, discussions with the world governing body FIFA over the same topics proved disappointing. FIFA did not show sympathy for the clubs' requests; neither do they seem to recognise the role and contribution of club football to the game. It was only following an agreement with UEFA that FIFA confirmed the new proposed international match calendar and committed to take over the insurance policy on a worldwide level as from the 1st of September 2012. However, no concessions have been made concerning the clubs' involvement in FIFA's decision making-process affecting club football matters, or a review of the amount available to clubs from the FIFA World Cup. The current agreement between ECA and FIFA runs until the end of July 2014. With this in mind, ECA remains committed to finding a solution with FIFA, which would certainly help improve the relationship between the two organisations.

CLUB COMPETITIONS 2015-18

An assessment of UEFA's Club Competitions is expected to take place in the coming season. In light of the next club competition cycle 2015-18, it is important to decide in time on the future of both competitions beyond 2015 with a particular focus on the sporting format. ECA will play a major role in this respect through its participation in the UEFA Club Competition Committee. Whilst the Champions League has constantly grown over the years, both from a financial and sporting point of view, the Europa League did probably not live up to expectations. Hence, special attention must be given to the Europa League and how it fits in the overall club competition concept of UEFA. In this context, supranational competitions might find their way on the agenda of the Club Competitions Committee in the future. ECA has already initiated first discussions amongst its members in this respect, which will certainly be further elaborated with UEFA.

FINANCIAL FAIR PLAY

With the so-called "Soft Implementation" test phase up and running since November 2011, a first assessment of the rules is expected by the end of the year. ECA will of course be on hand to give constructive feedback from a club's point of view and give input on how to fine-tune the regulations if need be. Additionally, ECA will continue to assist its member clubs for any question they may have with regard to Financial Fair Play through an extensive Q&A document which is shared among all clubs to better understand complex scenarios. Financial Fair Play is a project that will certainly affect the traditional business model of most clubs in Europe; therefore, a cautious and responsible approach is needed.

EU SOCIAL DIALOGUE

Now that the Autonomous Agreement is signed, ECA will continue to work alongside the EU Social Dialogue Partners and use its best endeavours to ensure the implementation of this agreement focusing mainly on Eastern European countries. At the same time, new topics such as a pan-European Career fund for professional players, an idea brought forward by FIFPro, and contractual stability will figure on the working programme for 2012/13. The Social Dialogue Partners will as well keep a watchful eye on the study of the European Commission aimed at assessing the current rules of the transfer market.





A A

1

100

Betc

STA BO



COMPOSITION OF ECA WORKING GROUPS, LAP & TASK FORCES 2011/12

APPENDIX

COMPOSITION OF ECA WORKING GROUPS, LAP & TASK FORCES 2011/12	67
ECA REPRESENTATION IN UEFA/FIFA/EU COMMITTEES 2011/12	70
UEFA EURO 2012™ CLUB DISTRIBUTION	71
UEFA CLUB COMPETITIONS 2011/12 DISTRIBUTION RANKING INCLUDING QUALIFYING PHASE PAYMENTS	83
UEFA CHAMPIONS LEAGUE 2011/12 CLUB SHARE DISTRIBUTION	88
UEFA EUROPA LEAGUE 2011/12 CLUBS SHARE DISTRIBUTION	90
2011/12 UEFA CHAMPIONS LEAGUE SOLIDARITY PAYMENTS FOR CLUB YOUTH DEVELOPMENT	94
ECA PLAYER RELEASE ANALYSIS	96

COMPETITIONS		FINANCE	
Chairman		Chairmen	
Umberto Gandini	AC Milan / ITA	Jean-Michel Aulas Ernesto Paolillo	Olympique Lyonnais/FRA FC Internazionale Milano/ITA
Vice-Chairman		Executive Board	
Damir Vrbanović	NK Dinamo Zagreb/CRO		DCC Anderloopt / DEL
Executive Board		Michel Verschueren	RSC Anderlecht/BEL
Marko Vjetrović	FK Partizan/SRB	Members	
Jakub Otava	AC Sparta Praha/CZE	Andranik Tsaturyan	FC Pyunik/ARM
		Thomas Schwarz	FK Austria Wien/AUT
Members		Pierre François	R. Standard de Liège/BEL
Vincent Mannaert	Club Brugge/BEL	Pavlos Nicolaides	AC Omonia Nicosia/CYP
Todor Batkov	PFC Levski Sofia/BUL	Graham Wallace	Manchester City FC/ENG
Niels-Christian Holmstrøm	FC København/DEN	Clemente Villaverde	Atlético de Madrid/ESP
Darren Eales	Tottenham Hotspur FC/ENG	Inmaculada Ibañez	Valencia CF/ESP
Ivan Gazidis	Arsenal FC/ENG	Alain Deveseleer	FC Girondins de Bordeaux/FRA
Emilio Butragueño	Real Madrid CF/ESP	Philippe Boindrieux	Paris St-Germain/FRA
Fernando Roig	Villarreal CF/ESP	Wolfgang Holzhäuser	Bayer 04 Leverkusen/GER
Frédéric Paquet	LOSC Lille Métropole/FRA	Viðar Halldórsson	FH Hafnarfjörður/ISL
Christian Hockenjos	BV Borussia Dortmund/GER	Sharipa Bikhambetova	FC Aktobe/KAZ
Ioannis Kontis	Aris FC/GRE	Henri van der Aat	AFC Ajax/NED
Itamar Chizik	Maccabi Haifa FC/ISR	Bjarne Berntsen	Viking FK/NOR
Luis Figo	FC Internazionale Milano/ITA	Patrícia Martins	Sporting Clube de Portugal/POR
Joe Attard	Valletta FC/MLT	Vahtang Vardanyan	FC Zenit St. Petersburg/RUS
Nikola Prentić	FK Budućnost Podgorica/MNE	Eric Riley	Celtic FC/SCO
Nils Skutle	Rosenborg BK/NOR	Bosse Johanssen	Elfsborg IF/SWE
Turgut Acar	Fenerbahçe SK/TUR	Oleksander Cherkasov	FC Shakhtar Donetsk/UKR
Ian Williams	The New Saints FC/WAL		

REGULATIONS AND DISTRIBUTION TASK FORCE

Damir Vrbanović	NK Dinamo Zagreb
David Gill	Manchester United FC
Karl Hopfner	FC Bayern München
Umberto Gandini	AC Mila
Diogo Paiva Brandâo	FC Porto



(1/3)

FINANCIAL FAIR PLAY TASK FORCE

eb/CRO C/ENG en/GER lan/ITA to/POR Chris Alexander José Maria Cruz Jean-Michel Aulas Karl Hopfner Ernesto Paolillo Chelsea FC/EBG FC Sevilla/ESP Olympique Lyonnais/FRA FC Bayern München/GER FC Internazionale Milano/ITA

COMPOSITION OF ECA WORKING GROUPS, LAP & TASK FORCES 2011/12 (2/3)

INSTITUTIONAL RELATIONS

Chairman	
Karl-Heinz Rummenigge	FC Bayern München/GER
Executive Board	
Theodoros Giannikos	Olympiacos FC/GRE
Members	
Dirk Degraen	KRC Genk/BEL
Alvaro Garcia-Alaman	Real Madrid CF/ESP
Vincent Ponsot	Olympique Lyonnais/FRA
Cédric Dufoix	Olympique Marseille/FRA
Géza Róka	Debreceni VSC/HUN
Marco Fassone	SSC Napoli/ITA
Guy Fusenig	CS Grevenmacher/LUX
John Borg	FC Birkirkara/MLT
Peter Fossen	PSV Eindhoven/NED
Daniel Lorenz Pereira	FC Porto/POR
Valeriu Argăseală	FC Steaua București/ROM
Alexander Tsomaya	FC Spartak Moskva/RUS
Pavel Pivovarov	FC Zenit St. Petersburg/RUS
Peter Lawwell	Celtic FC/SCO
Dan Tana	FK Crvena Zvezda/SRB
Bernhard Heusler	FC Basel 1893/SUI

Chairman	
Sandro Rosell	FC Barcelona/ESP
Vice-Chairman	
Ron Gourlay	Chelsea FC/ENG
Executive Board	
Aušrys Labinas	FK Ekranas/LTU
Members	
Rauf Dimraj	KF Tirana/ALB
Werner Kuhn	SK Rapid Wien/AUT
Marios Georgiou	Apoel FC/CYP
Thomas Christensen	Odense BK/DEN
Edward Woodward	Manchester United FC/ENG
Thierry Sauvage	Olympique Lyonnais/FRA
Klaus Filbry	SV Werder Bremen/GER
Stefan Mennerich	FC Bayern München/GER
Antanas Sakavickas	Skonto FC/LVA
Igor Angelovski	FC Rabotnicki/MKD
Mark Koevermans	Feyenoord Rotterdam/NED
Arkadiusz Kasprzak	KKS Lech Poznań/POL
Domingos Soares Oliveira	SL Benfica/POR
Michal Mertinyák	MFK Ružomberok/SVK
Alf Johansson	Djurgardens IF/SWE

COMPOSITION	OF ECA	WORKING	(
-------------	---------------	---------	---

YOUTH	
Chairman	
Maarten Fontein	AZ Alkmaar/N
Vice-Chairman	
Bodo Menze	Schalke 04/0
Members	
Jan Skýpala	FK Teplice/0
Liam Brady	Arsenal FC/E
Xavier Bordas	FC Barcelona/I
Sergei Hohlov-Simson	FC Levadia Tallinn/I
Ari Masalin	Honka Espoo/
Filips Dhondt	AS Monaco/H
Didier Roudet	RC Lens/I
Zurab Pololikashvili	FC Dinamo Tbilisi/G
Evangelos Petsos	Panathinaikos FC/0
Vitali Rashkevich	FC Sheriff/N
Aubry Ralph	Glentoran FC/
Marek Drabczyk	KP Legia Warszawa/F
Diogo Matos	Sporting Clube de Portugal/F
Konstantin Kornakov	Heart of Midlothian FC/S
Peter Pekara	MSK Zilina/S
Matej Oražem	NK Domžale/S
Paul Myllenberg	Helsingborgs IF/S
Semih Usta	Beşiktaş JK/1
Revaz Tchokonelidze	FC Dynamo Kyiv/L

PLAYER AGENTS & TRANSFERS TASK FORCE

Dirk Degraen	KRC Genk/BEL
David Gill	Manchester United FC/ENG
Michael Gerlinger	FC Bayern München/GER
Theodoros Giannikos	Olympiacos FC/GRE
Peter Fossen	PSV Eindhoven/NED
Daniel Lorenz Pereira	FC Porto/POR
Bernhard Heusler	FC Basel 1893/SUI

MEDIA REGULATIONS TASK FORCE

Ron Gourlay
Edward Woodward
Raúl Sanllehí
Stefan Mennerich
Mark Koevermans

Chelsea FC/ENG
Manchester United FC/ENG
FC Barcelona/ESP
FC Bayern München/GER
Feyenoord Rotterdam/NED

YOUTH ACADEMY TASK FORCE

Jan Skýpala	FK Teplice
Liam Brady	Arsenal FC.
Bodo Menze	Schalke 04
Maarten Fontein	AZ Alkmaar
Konstantin Kornakov	Heart of Midlothian FC.

GROUPS, LAP & TASK FORCES 2011/12

Chairman	
Ivan Gazidis	Arsenal FC/ENG
Vice-Chairman	
Michael Gerlinger	FC Bayern München/GER
Executive Board	
Pierre François	R. Standard de Liège/BEL
Members	
Todor Batkov	PFC Levski Sofia/BUL
Damir Vrbanović	NK Dinamo Zagreb/CRO
Bruce Buck	Chelsea FC/ENG
Darren Eales	Tottenham Hotspur FC/ENG
José Maria Cruz	Sevilla FC/ESP
Antoni Freixa i Martín	FC Barcelona/ESP
Alvaro Garcia-Alaman	Real Madrid CF/ESP
Vincent Ponsot	Olympique Lyonnais/FRA
Theodoros Giannikos	Olympiacos FC/GRE
Leandro Cantamessa	AC Milan/ITA
Angelo Cappellini	FC Internazionale Milano/ITA
Martynas Kalvelis	FK Ekranas/LTU
Maarten Fontein	AZ Alkmaar/NED
Ivo Trijbits	AFC Ajax/NED
Daniel Lorenz Pereira	FC Porto/POR
Pavel Pivovarov	FC Zenit St. Petersburg/RUS
Bernhard Heusler	FC Basel 1893/SUI
Selçuk Öztek	Galatasaray SK/TUF

ce/CZE C/ENG 04/GER ar/NED C/SCO



(3/3)

ECA REPRESENTATION IN UEFA/FIFA/EU COMMITTEES 2011/12

UEFA

UEFA Professional Football Strategy Council		
David Gill	Manchester United FC/ENG	
Florentino Pérez	Real Madrid CF/ESP	
Umberto Gandini	AC Milan/ITA	
Maarten Fontein	AZ Alkmaar/NED	

UEFA Club Competitions Committee

Roger Vandenstock	RSC Anderlecht/BEL
Damir Vrbanović	NK Dinamo Zagreb/CRO
David Gill	Manchester United FC/ENG
Sandro Rosell	FC Barcelona/ESP
Karl Hopfner	FC Bayern München/GER
Theodoros Giannikos	Olympiacos FC/GRE
Umberto Gandini	AC Milan/ITA
Diogo Paiva Brandão	FC Porto/POR
Evgeni Giner	PFC CSKA Moskva/RUS

UEFA Events SA Board

Florentino Pérez	Real Madrid CF/ESP
Karl-Heinz Rummenigge	FC Bayern München/GER
Adriano Galliani	AC Milan/ITA

Youth Club Competition Working Group

Darren Eales	Tottenham Hotspur FC/ENG
Raúl Sanllehí	FC Barcelona/ESP
Ernesto Paolillo	FC Internazionale Milano/ITA
Maarten Fontein	AZ Alkmaar/NED
Marko Vjetrović	FK Partizan/SRB

FIFA

Karl-Heinz Rummenigge	FC Bayern München/GER
Umberto Gandini	AC Milan/ITA
FIFA Strategic Committee	
Karl-Heinz Rummenigge	FC Bayern München/GER
FIFA Football Committee	
Florentino Pérez	Real Madrid CF/ESP
Karl-Heinz Rummenigge	FC Bayern München/GER
FIFA Dispute Resolution Chamber	
Damir Vrbanović	NK Dinamo Zagreb/CRO
Ivan Gazidis	Arsenal FC/ENG
Theodoros Giannikos	Olympiacos FC/GRE
Organising Committee for the FIFA Club	World Cup
Sandro Rosell	FC Barcelona/ESP
FIFA Player's Status Sub-Committee	
Maarten Fontein	AZ Alkmaar/NED

EU

Real Madrid CF/ESP
FC Barcelona/ESP
npique Lyonnais/FRA
ayern München/GER
r

UEFA EURO 2012[™] CLUB DISTRIBUTION

NA	CLUB	САТ
ALB	Dinamo Tirana	
ALB	Flamurtari Vlorë	
ALB	KF Tirana	
ALB	Skenderbeu Korcë	
AND	FC Andorra	
AND	FC Santa Coloma	
AND	Sant Julià	
AND	UE Santa Coloma	
ARM	FC Banants	
ARM	FC Impuls Dilijan	
ARM	FC Mika	
ARM	FC Pyunik	
ARM	Ulysses Yerevan	
AUT	FC Wacker Innsbruck	
AUT	FK Austria Wien	
AUT	Linzer ASK	
AUT	FC Red Bull Salzburg	
AUT	SC Magna Wiener Neustadt	
AUT	SK Rapid Wien	
AUT	SK Sturm Graz	
AUT	SV Kapfenberg	
AUT	SV Mattersburg	
AUT	SV Ried	
AUT	VfB Admira Wacker Modling	
AZE	AZAL PFC Baku	
AZE	FC Karabakh	
AZE	FC Turan Tovuz	
AZE AZE		
AZE	FK Genclerbirliyi Sumgayit FK Qäbälä	
AZE	FK Ravan Baku	
AZE	Inter Baku	
AZE	PFC Neftchi	
AZE	Simurg Zagatala	
AZE	Xazar-Lankaran	
BEL	Beerschot VAV	
BEL	Club Brugge	
BEL	Excelsior Virton	
BEL	KAA Gent	
BEL	KRC Genk	
BEL	KSC Lokeren	
BEL	KSV Roeselare	
BEL	KV Kortrijk	
BEL	KV Mechelen	
BEL	KVC Westerlo	
BEL	RSC Anderlecht	
BEL	R. Standard de Liège	
BEL	SV Zulte Waregem	
BIH	FK Borac Banja Luka	
BIH	NK Željezničar	
BLR	FC Bate Borisov	

CATEGORY	QUALIFYING PHASE	FINAL TOURNAMENT	TOTAL
n/a	37'736	0	37'736
n/a	12'579	0	12'579
n/a	62'893	0	62'893
n/a	33'543	0	33'543
n/a	192'872	0	192'872
n/a	67'086	0	67'086
n/a	79'665	0	79'665
n/a	75'472	0	75'472
n/a	67'086	0	67'086
n/a	16'771	0	16'771
n/a	67'086	0	67'086
n/a	280'922	0	280'922
n/a	12'579	0	12'579
n/a	4'193	0	4'193
n/a	171'908	0	171'908
n/a	25'157	0	25'157
n/a	62'893	0	62'893
n/a	4'193	0	4'193
n/a	113'208	0	113'208
n/a	64'291	0	64'291
n/a	37'736	0	37'736
n/a	35'639	0	35'639
n/a	34'591	0	34'591
n/a	12'579	0	12'579
n/a	67'086	0	67'086
n/a	293'501	0	293'501
n/a	25'157	0	25'157
n/a	127'883	0	127'883
n/a	16'771	0	16'771
n/a	113'208	0	113'208
n/a	6'988	0	6'988
n/a	128'232	0	128'232
n/a	190'776	0	190'776
n/a	13'627	0	13'627
n/a	153'739	0	153'739
n/a	20'964	0	20'964
2	71'978	108'720	180'698
n/a	37'736	0	37'736
n/a	100'629	0	100'629
n/a	125'786	0	125'786
n/a	15'723	0	15'723
n/a	4'193	0	4'193
n/a	33'543	0	33'543
n/a	42'628	0	42'628
n/a	20'964	0	20'964
2	138'365	217'441	355'805
	177'498	0	177'498
n/a	177 490		
n/a n/a	12'579	0	12'579
		0 0	12'579 24'458
n/a	12'579		



(2/12)

(all amounts in €)

NA	CLUB	CATEGORY	QUALIFYING PHASE	FINAL TOURNAMENT	TOTAL
BLR	Dinamo Brest	n/a	8'386	0	8'386
BLR	FC Dinamo Minsk	n/a	54'507	0	54'507
BLR	FK Dnepr Mogliev	n/a	12'579	0	12'579
BLR	FK Gomel	n/a	20'964	0	20'964
BLR	FK Naftan Novopolotsk	n/a	20'964	0	20'964
BLR	FC Shakhtyor Soligorsk	n/a	20'964	0	20'964
BLR	Neman Grodno	n/a	8'386	0	8'386
BUL	PFC CSKA Sofia	n/a	81'062	0	81'062
BUL	FK Cherno More Varna	n/a	10'482	0	10'482
BUL	FK Chernomorets Burgas	n/a	5'241	0	5'241
BUL	FK Litex Lovech	n/a	62'893	0	62'893
BUL	PFC Levski Sofia	n/a	40'881	0	40'881
BUL	Lokomotiv Plovdiv	n/a	5'241	0	5'241
BUL	Lokomotiv Sofia	n/a	10'482	0	10'482
BUL	Ludogorets Razgrad	n/a	15'723	0	15'723
CRO	NK Dinamo Zagreb	3	97'135	246'886	344'020
CRO	HNK Hajduk Split	n/a	74'074	0	74'074
CRO	HNK Sibenik	n/a	12'579	0	12'579
CRO	Lokomotiva Zagreb	n/a	8'386	0	8'386
CRO	NK Inter Zapresic	n/a	4'193	0	4'193
CRO	NK Istra 1961	n/a	12'579	0	12'579
CRO	NK Rijeka	n/a	16'771	0	16'771
CYP	AE Paphos	n/a	31'447	0	31'447
CYP	AEK Larnaca	n/a	43'676	0	43'676
CYP	AEL Limassol	n/a	69'182	0	69'182
CYP	Alki Larnaca	n/a	73'375	0	73'375
CYP	Anorthosis Famagusta FC	3	90'147	65'685	155'832
CYP	APOEL FC	n/a	297'345	0	297'345
CYP	Apollon Limassol	n/a	62'893	0	62'893
CYP	Ermis Aradippou	n/a	8'386	0	8'386
CYP	Ethnikos Achnas	n/a	63'592	0	63'592
CYP	Nea Salamis	n/a	17'470	0	17'470
CYP	Olympiakos Nicosia	n/a	37'736	0	37'736
CYP	AC Omonia Nicosia	n/a	249'476	0	249'476
CYP	PAEEK	n/a	5'241	0	5'241
CZE	AC Sparta Praha	n/a	46'122	0	46'122
CZE	FC Marila Pribram	n/a	20'964	0	20'964
CZE	FC Slovan Liberec	3	29'350	65'685	95'035
CZE	FC Viktoria Plzeň	3	71'279	394'111	465'390
CZE	FK Jablonec	3	25'157	65'685	90'842
CZE	SK Slavia Praha	n/a	16'771	0	16'771
DEN	Aalborg BK	n/a	36'688	0	36'688
DEN	Aarhus GF	n/a	20'964	0	20'964
DEN	Brondby IF	2	73'375	217'441	290'816
DEN	Esbjerg FB	n/a	40'881	0	40'881
DEN	FC Fyn	n/a	20'964	0	20'964
DEN	FC København	2	194'969	217'441	412'409
DEN	FC Midtjylland	2	15'723	108'720	124'444
DEN	FC Nordsjaelland	2	10'482	326'161	336'643
DEN	Odense BK	n/a	68'134	0	68'134
DEN	Randers FC	n/a	49'266	0	49'266
2 - 1 1			10 200	Ŭ	

UEFA EURO 2012[™] CLUB DISTRIBUTION

			QUALIFYING	FINAL	
NA	CLUB	CATEGORY	PHASE	TOURNAMENT	TOTAL
DEN	Roskilde	n/a	8'386	0	8'386
DEN	Silkeborg IF	n/a	83'857	0	83'857
DEN	Sonderjysk Elitesport	n/a	59'399	0	59'399
ENG	Arsenal FC	2	349'057	1'345'413	1'694'470
ENG	Aston Villa FC	2	216'632	326'161	542'793
ENG	Barnsley FC	n/a	3'494	0	3'494
ENG	Birmingham City	n/a	153'389	0	153'389
ENG	Blackburn Rovers FC	1	121'943	163'080	285'023
ENG	Blackpool FC	n/a	96'436	0	96'436
ENG	Bolton Wanderers	n/a	165'968	0	165'968
ENG	Brentford FC	n/a	20'964	0	20'964
ENG	Brighton & Hove Albion	n/a	10'482	0	10'482
ENG	Bristol City	n/a	41'230	0	41'230
ENG	Burnley FC	n/a	9'434	0	9'434
ENG	Carlisle United	n/a	12'579	0	12'579
ENG	Chelsea FC	1	323'201	1'590'034	1'913'235
ENG	Cheltenham Town	3	0	65'685	65'685
ENG	Coventry City	n/a	68'484	0	68'484
ENG	Crystal Palace	2	25'157	108'720	133'878
ENG	Derby county	2	26'555	108'720	135'275
ENG	Everton FC	1	197'764	883'352	1'081'116
ENG	Fulham FC	1	263'103	489'241	752'344
ENG	Huddersfield Town	n/a	6'988	0	6'988
ENG	Hull City	n/a	87'352	0	87'352
ENG	lpswich Town	n/a	117'400	0	117'400
ENG	Leeds United	2	87'701	108'720	196'421
ENG	Leicester City	2	59'399	217'441	276'840
ENG	Liverpool FC	1	287'212	1'685'164	1'972'376
ENG	Manchester City FC	1	431'866	1'637'599	2'069'465
ENG	Manchester United FC	1	296'995	1'372'593	1'669'589
ENG	Middlesbrough FC	n/a	110'063	0	110'063
ENG	Millwall FC	2	44'025	108'720	152'745
ENG	Newcastle United FC	1	72'327	543'601	615'928
ENG	Norwich City	n/a	57'652	0	57'652
ENG	Nottingham Forest	n/a	71'279	0	71'279
ENG	Oldham Athletic	n/a	20'964	0	20'964
ENG	Peterborough United	n/a	37'736	0	37'736
ENG	Plymouth Argyle	n/a	29'350	0	29'350
ENG	Port Vale FC	n/a	12'579	0	12'579
ENG	Portsmouth FC	n/a	76'869	0	76'869
ENG	Preston North End	n/a	28'651	0	28'651
ENG	Queens Park Rangers	n/a	61'845	0	61'845
ENG	Reading FC	n/a	112'858	0	112'858
ENG	Scunthorpe United	n/a	7'687	0	7'687
ENG	Sheffield United	n/a	45'423	0	45'423
ENG	Shrewsbury Town	n/a	15'723	0	15'723
ENG	Southampton FC	n/a	5'241	0	5'241
ENG	Stockport County	n/a	41'929	0	41'929
ENG	Stoke City FC	1	169'462	326'161	495'623
ENG	Sunderland AFC	1	169'811	815'402	985'213
ENG	Swansea City AFC	1	129'979	163'080	293'059
-					

(3/12)



(4/12)

(all amounts in €)

NA CLUB CATEGORY DURATION PRACE TRALE ENG Transme Rovers n/a 12579 0 22579 ENG Transme Rovers n/a 22579 0 22579 ENG Wattors FC 1 289392 825722 921714 ENG Wattors FC 1 289392 825722 92174 ENG Wase Ham Linkad 2 98183 131370 229563 ENG Wase Ham Linkad 1 211929 0 411929 ENG Wase Ham Linkad 1 1 621372 0 75714 ESP Wase Ham Linkad 1 1 621377 0 12275 ESP CA Morazan n/a 121579 0 12275 12275 ESP CA Marzan n/a 12177 0 1172 229244 229244 229244 229244 229244 229244 229244 229244 22924722 2217272 2272722						
ENG Iranmer Royars n/a 12'579 0 12'579 FNS West Hormuch Albion FC 1 26'832 92'171 FNS West Horm United 2 96'183 13'13'00 22'9753 FNS West Horm United 2 96'183 13'13'00 41'229 ENG Workerhampton Wanderen FC 1 23'13'07 480'211 720'545 ENG Yooul Town n/a 5'24'1 0 5'24'1 ENG Yooul Town n/a 5'24'1 0 5'24'1 ENG Yooul Town n/a 5'24'1 0 5'24'1 ENG CASessina n/a 7'24'2 0 7'5'79'1 ESP CA Monzon n/a 1'25'79 0 1'25'79 ESP CA Sessina n/a 1'25'79 0 4'1929 ESP CA Sessina n/a 4'192'9 0 4'1929 ESP CAMonzon n/a 4'192'22'10'202 2'21'	NA	CLUB	CATEGORY	QUALIFYING PHASE	FINAL TOURNAMENT	TOTAL
ENG Water Bromwich Abion FQ n/a 26/157 0 25/157 ENG West Bromwich Abion FQ 1 249/339 650/322 90/1114 ENG West Haru United 2 90/113 13/1370 22/3953 ENG Wownhampton Wanderens FC 1 25/13/2 480/241 72/0549 ENG Wownhampton Wanderens FC 1 25/13/2 480/241 72/0549 ENG Wownhampton Wanderens FC 1 25/13/2 480/241 72/0549 ENG Wownhampton Wanderens FC 1 25/14 70/042 77/04 57/241 ESP CA Mandon n/a 47/170 0 47/170 1 75/97 ESP CDA Matoic Balaneme n/a 1 25/167 0 12/579 ESP CDA Matoic Balaneme n/a 11/18/18 26/9784 20/9784 ESP CDA Matoic Balaneme n/a 41/183 0 41/182 ESP Coron Ro n/a 4	ENG	Tottenham Hotspur FC	1	333'683	883'352	1'217'035
ENG Weat Bronwich Albion FC 1 299/382 652/322 92/17/1 ENG Wign Hom Unitod 2 99/183 13/370 229/953 ENG Wign Alfhelto n/a 41/929 0 41/929 ENG Weavil Town n/a 52/11 0 57/11 ENG Vison Mundamers FC 1 23/307 489/241 72/05/8 ENG Vison Town n/a 52/41 0 57/41 ESP Athore Cub Elibao 1 69/17/42 0 75/42 ESP CA Moraon n/a 79/42 0 47/170 0 ESP CD Autrico Ealeures n/a 10/25/79 0 12/279 0 47/929 0 47/929 0 47/929 0 47/929 0 47/929 0 47/929 0 47/929 0 47/929 0 47/929 0 47/929 0 47/929 0 47/929 0 47/929 0 <td>ENG</td> <td>Tranmere Rovers</td> <td>n/a</td> <td>12'579</td> <td>0</td> <td>12'579</td>	ENG	Tranmere Rovers	n/a	12'579	0	12'579
FNG West Ham United 2 98/183 131370 229533 FNG Weyan Athletic n/a 41929 0 41929 FNG Weyan Athletic n/a 41929 0 5741 FNG Weyan Town n/a 65241 0 5751 FNG Morron n/a 75472 0 75472 FSP CA Osasuna n/a 47170 0 47170 FSP CA Osasuna n/a 47170 0 47170 FSP CA Morron n/a 10 20964 0 20964 FSP CCB Morron n/a 10 47579 0 112769 FSP CCB Morron n/a 479373 0 41929 41929 FSP CCB Morron n/a 479374 0 15771 FSP Morron n/a 47938 0 37736 FSP Morron n/a 37736 0	ENG	Watford FC	n/a	25'157	0	25'157
ENG Wigen Athletic n/s 41929 0 41929 ENG Yoourform/Nanceres FC 1 231307 489241 720548 ENG Yoourform n/a 5241 0 5241 ESP Athletic Club Bilbao 1 68194 502831 570965 ESP CA Sessuin n/a 75472 0 75472 ESP CA Sessuin n/a 127579 0 12757 ESP CF Balaguer n/a 20964 0 20964 ESP CF Balaguer n/a 41929 0 41929 ESP Club Athletic du Matrid 1 247924 1922990 2210202 ESP Granada CF n/a 19771 0 16771 ESP Granada CF n/a 23786 0 23986 ESP Holin Dopertivo n/a 37736 0 37738 ESP Matage CF 1 30563 2414986	ENG	West Bromwich Albion FC	1	269'392	652'322	921'714
ENG Wowerbampton Wanderers FC 1 231307 489741 720548 ENG Vecwil Town n/a 5241 0 5241 ESP Artificto Club Billoo 1 681744 502831 570965 ESP CA Ossana n/a 47170 0 47772 ESP CA Dasana n/a 47170 0 47770 ESP CA Dasana n/a 47170 0 47770 ESP CF Balaguer n/a 471929 0 220944 ESP CF Ban Ratal n/a 41929 0 41929 ESP Ginca AC n/a 17771 0 16771 ESP Ginca AC n/a 17771 0 16771 ESP Heroules CF n/a 8786 0 37735 ESP Heroules CF n/a 37643 0 37735 ESP Hold Doportivo La Coruña n/a 10422 0 41929	ENG	West Ham United	2	98'183	131'370	229'553
ENG Yeovil Town n/a 5241 0 5241 ESP Athelic Cub Bibao 1 68154 5021831 5070865 ESP CA Noncon n/a 7472 0 75742 ESP CA Noncon n/a 47170 0 47170 ESP CA Dessuna n/a 12579 0 12579 ESP CF Balayor n/a 20964 0 20964 ESP CB Balayor n/a 41929 0 41929 ESP Cub Attetico de Madrid 1 477663 251416 299244 ESP Ganada CF n/a 4193 0 4193 ESP Granada CF n/a 20964 0 20984 ESP Henroules CF n/a 10778 0 37788 ESP Henroules CF n/a 37563 0 37433 ESP Ratio Marida n/a 37563 0 37433	ENG	Wigan Athletic	n/a	41'929	0	41'929
ESP Athletic Club Bilbao 1 68134 502'831 570'965 ESP CA Morcon n/a 47'170 0 754'2 0 754'2 ESP CA Osseuna n/a 47'170 0 47'170 0 47'170 ESP CD Attestico Baleares n/a 12'579 0 12'579 ESP CF Baleguer n/a 41'929 0 41'929 ESP CR San Rated n/a 41'929 0 41'929 ESP FG Barcolona 1 28'712 11'92'900 22'10'922 ESP Granada CF n/a 16'771 0 16'771 ESP Heini Deportivo n/a 3'866 0 3'736 ESP Heinig Deportivo n/a 3'736 0 3'736 ESP Incola Softata n/a 3'736 0 3'743 ESP Roticity Samita n/a 10'422 0 14'929 ESP	ENG	Wolverhampton Wanderers FC	1	231'307	489'241	720'548
ESP CA Monzon n/a 75472 0 75472 ESP CA Okasuna n/a 47170 0 47170 ESP CC Alletico Balares n/a 12579 0 12579 ESP CF Balaguar n/a 201964 0 201964 ESP CL Mattico de Madrid 1 471829 0 41829 ESP CL Mattico de Madrid 1 47969 251416 201924 ESP Gina RC n/a 41933 0 4193 ESP Gina RC n/a 41937 0 16771 ESP Harculas CF n/a 187736 0 37736 ESP Imperio Monda n/a 37736 0 37736 ESP Raing Sartander n/a 37343 0 33543 ESP Raing Sartander n/a 10482 0 10482 ESP Raing Sartander n/a 107482 0 10482	ENG	Yeovil Town	n/a	5'241	0	5'241
ESP CA Oassuna n/a 47/10 0 47/17 ESP CF Balguer n/a 12579 0 12579 ESP CF San Ratael n/a 41929 0 41929 ESP CF San Ratael n/a 41929 0 41929 ESP CLb Attetico de Madrid 1 47760 251416 299244 ESP CR San Ratael n/a 41933 0 41933 ESP Granada CF n/a 16771 0 17771 ESP Heinues CF n/a 16771 0 37736 ESP Heinues CF n/a 37736 0 37736 ESP Maling CP 1 35539 414486 450135 ESP Rating Softander n/a 107482 0 41929 ESP Rob portivo La Courtia n/a 107482 0 41929 ESP Rob Espanyol Barcelona n/a 107482 0 10	ESP	Athletic Club Bilbao	1	68'134	502'831	570'965
ESP CD Attetico Baleares n/a 12'579 0 12'579 ESP CF Balaguer n/a 20'964 0 20'964 ESP Cub Attetico de Madrid 1 47'969 25'1416 29'224 ESP Cub Attetico de Madrid 1 47'969 25'1416 29'224 ESP Garana FC n/a 16'771 0 17'71 ESP Garana CC n/a 16'771 0 17'71 ESP Hellin Deportivo n/a 20'964 0 20'964 ESP Haroules CF n/a 8'386 0 3'386 ESP Haroules CF n/a 3'5'33 0 3'3'43 ESP Raing Santander n/a 3'1'329 0 4'1'929 ESP Raing Santander n/a 10'4'82 0 10'4'82 ESP Rob Vallocano n/a 10'4'82 0 10'4'82 ESP Rob Vallocano n/a 10'4'82	ESP	CA Monzon	n/a	75'472	0	75'472
ESP CF Balaguer n/a 20'964 0 20'964 ESP CF San Ratael n/a 41'929 0 41'929 ESP Club Attético de Madrid 1 47'869 251'416 299'284 ESP FC Barachana 1 287'212 1'92'290 2'21'0'202 ESP Girona FC n/a 4'193 0 4'193 ESP Girona FC n/a 4'193 0 4'193 ESP Hein Deportivo n/a 20'964 0 20'964 ESP Hein Deportivo n/a 37736 0 3'3'86 ESP Imperio Morida n/a 37'736 0 3'3'843 ESP Raking Sentander n/a 33'543 0 3'3'843 ESP Raking Sentander n/a 41'929 0 4'1'929 ESP Rob Deportivo La Conuña n/a 16'771 0 10'482 ESP Rob Deportivo La Conuña n/a 1	ESP	CA Osasuna	n/a	47'170	0	47'170
ESP CF San Ratael n/a 41929 0 41929 ESP Club Atteico de Madrid 1 477869 251416 229224 ESP FC Barcelona 1 287712 1922909 2210'202 ESP Girona FC n/a 4193 0 4'133 ESP Girona FC n/a 16771 0 16771 ESP Hellin Deportivo n/a 20'964 0 20'964 ESP Heydies CF n/a 33'736 0 37'736 ESP Malaga CF 1 35'639 41'498 45'135 ESP Ratio Santander n/a 33'543 0 33'543 ESP Ratio Santander n/a 10'422 0 10'422 ESP Roto Banyol Barcelona n/a 16'771 0 10'771 ESP Roto Banyol Barcelona n/a 4'193 0 4'1929 ESP Roto Banyol Barcelona n/a 4'193	ESP	CD Atletico Baleares	n/a	12'579	0	12'579
ESP Cub Attético de Madrid 1 47889 251'45 29224 ESP FC Barcelona 1 287'212 1'922'900 2'210'202 ESP Grona FC n/a 4'193 0 4'193 ESP Grona FC n/a 1'97'1 0 1'17'1 ESP Hellin Deportivo n/a 20'964 0 20'964 ESP Henculas CF n/a 8'386 0 8'386 ESP Import Merida n/a 3'7'36 0 3'7'86 ESP Rabig Satinarder n/a 3'5'33 0 3'5'43 ESP Rob Vallezano n/a 4'1'929 0 4'1'929 ESP RCD Espanyol Barcelona n/a 10'4'22 0 10'4'22 ESP RCD Espanyol Barcelona n/a 4'1'39 0 4'1'929 ESP Real Betis Sevilla n/a 4'1'929 0 2'9'96'585 ESP Real Betis Sevilla n/a	ESP	CF Balaguer	n/a	20'964	0	20'964
ESP FC Barcelona 1 287'212 1'922'990 2'210'202 ESP Girona FC n/a 4'193 0 4'193 ESP Girona FC n/a 16'771 0 16'771 ESP Helin Deportivo n/a 8'386 0 8'386 ESP Hencules CF n/a 3'736 0 3'736 ESP Malaga CF 1 3'5'6'39 414'496 450'135 ESP Rang Santander n/a 3'5'4'3 0 3'5'4'3 ESP Rating Santander n/a 10'4'2'2 0 41'9'2'9 ESP Rating Santander n/a 10'4'2'2 0 10'4'2' ESP Rating Santander n/a 10'4'2'2 0 10'4'2'2 ESP RAD Balorca n/a 10'4'2'2 0 4'1'9'2'9 ESP Read Belis Sevilla n/a 4'19'3 0 4'1'9'2'9 ESP Read Belis Sevilla n/a 2'19'	ESP	CF San Rafael	n/a	41'929	0	41'929
ESP Girona FC n/a 4'193 0 4'193 ESP Granada CF n/a 16771 0 16771 ESP Hellin Deportivo n/a 20'964 0 20'964 ESP Herules CF n/a 8'386 0 8'386 ESP Imperio Merida n/a 37'736 0 37'736 ESP Racing Santander n/a 33'543 0 33'543 ESP Racing Santander n/a 33'543 0 33'543 ESP Roy Vallecano n/a 10'482 0 10'482 ESP RO Deportivo La Coruña n/a 10'482 0 10'482 ESP RO Malorca n/a 4'193 0 4'193 ESP Rob Malorca n/a 4'193 0 4'193 ESP Real Sociedad n/a 20'964 0 20'964 ESP Real Zaragoza 1 22'243 62'142 71	ESP	Club Atlético de Madrid	1	47'869	251'416	299'284
ESP Granada CF n/a 16771 0 16771 ESP Hellin Deportivo n/a 20'964 0 20'964 ESP Hercules CF n/a 8'386 0 8'386 ESP Imprio Merida n/a 3'756 0 3'7736 ESP Rajong Santander n/a 3'543 0 3'543 ESP Rajong Santander n/a 4'1929 0 4'1929 ESP RCD Deportivo La Coruña n/a 10'482 0 10'482 ESP RCD Espanyol Barcelona n/a 16'771 0 16'771 ESP RCD Espanyol Barcelona n/a 4'193 0 4'193 ESP Real Betis Sevilla n/a 4'193 0 4'193 ESP Real Madrid CF 1 38'0'503 2'8'6'802 2'996'585 ESP Real Madrid CF 1 92'43 625'142 71'7'385 ESP Real Zaragoza 1	ESP	FC Barcelona	1	287'212	1'922'990	2'210'202
ESP Helin Deportivo n/a 20'964 0 20'964 ESP Hercules CF n/a 8'386 0 8'386 ESP Imperio Merida n/a 3'7736 0 3'7736 ESP Malaga CF 1 3'5639 414'496 450'135 ESP Racing Santander n/a 3'543 0 3'3543 ESP Racing Santander n/a 10'482 0 10'482 ESP RCD Deportivo La Coruña n/a 10'482 0 10'482 ESP RCD Malorca n/a 10'482 0 10'482 ESP Red Madrid CF 1 380'503 2'61'0'02 2'996'685 ESP Real Madrid CF 1 380'503 2'61'0'02 2'996'685 ESP Real Zaragoza 1 92'43 625'142 71'73'85 ESP Real Zaragoza 1 12'2'292 62'70'7 794'999 ESP Valencia CF 1 <td1< td=""><td>ESP</td><td>Girona FC</td><td>n/a</td><td>4'193</td><td>0</td><td>4'193</td></td1<>	ESP	Girona FC	n/a	4'193	0	4'193
ESP Hercules CF n/a 8'386 0 8'386 ESP Imperio Merida n/a 37'736 0 37'736 ESP Malaga CF 1 36'639 414'496 45'0'135 ESP Racing Santander n/a 33'543 0 33'543 ESP Rayo Vallecano n/a 41'929 0 41'929 ESP RCD Deportivo La Coruña n/a 10'482 0 10'482 ESP RCD Espanyol Barcelona n/a 16'771 0 16'771 ESP Real Belis Sevilla n/a 4'193 0 4'193 ESP Real Addrid CF 1 380'503 2'616'082 2'996'585 ESP Real Sociedad n/a 20'964 0 20'964 ESP Real Sociedad n/a 30'736 65'912 717'385 ESP Sporting Gijon n/a 6'988 0 6'988 ESP Valencia CF 1 122'2	ESP	Granada CF	n/a	16'771	0	16'771
ESP Imperio Merida n/a 37'736 0 37'736 ESP Malaga CF 1 35'639 414'496 450'135 ESP Racing Santander n/a 33'543 0 33'543 ESP RAcing Santander n/a 41'929 0 41'929 ESP RC Deportivo La Coruña n/a 16'771 0 16'771 ESP RC Deportivo La Coruña n/a 54'507 0 54'507 ESP Red Batelsekils Sevilla n/a 4'193 0 4'193 ESP Real Betis Sevilla n/a 4'193 0 2'996'585 ESP Real Batis Goidad n/a 20'964 0 20'964 ESP Real Zaragoza 1 92'243 625'142 717'385 ESP Sporting Gijon n/a 6'988 0 6'988 ESP Valencia CF 1 12'2'292 672'707 79'4'99 ESP Valencia CF n/a	ESP	Hellin Deportivo	n/a	20'964	0	20'964
ESP Malaga CF 1 35'639 414'496 450'135 ESP Racing Santander n/a 33'543 0 33'543 ESP Ray Vallecano n/a 41'929 0 41'929 ESP RCD Expanylo La Coruña n/a 10'482 0 10'482 ESP RCD Expanylo Barcelona n/a 16'771 0 16'771 ESP RCD Mallorca n/a 4'193 0 4'193 ESP Real Betis Sewilla n/a 4'193 0 4'193 ESP Real Madrid CF 1 380'503 2'616'082 2'996'585 ESP Real Sociedad n/a 20'94 0 20'94 ESP Real Sociedad n/a 6'988 0 6'988 ESP Sporting Gijon n/a 6'988 0 6'988 ESP Valencia CF 1 12'2'2'92 6'2'70'7 7'4'99'99 ESP Valencia CF n/a 11'0'35	ESP	Hercules CF	n/a	8'386	0	8'386
ESP Racing Santander n/a 33'543 0 33'543 ESP Rayo Vallecano n/a 41'929 0 41'929 ESP RC Deportivo La Coruña n/a 10'482 0 10'482 ESP RCD Espanyol Barcelona n/a 16'771 0 16'771 ESP RCD Mallorca n/a 4'193 0 4'193 ESP Real Betis Sevilla n/a 4'193 0 4'193 ESP Real Madrid CF 1 380'503 2'616'082 2'996'585 ESP Real Sociedad n/a 20'964 0 20'964 ESP Real Zaragoza 1 92'243 625'142 717'365 ESP Seloita FC 1 54'857 66'912 720'768 ESP Sporting Gijon n/a 6'988 0 6'988 ESP Valencia CF 1 12'2'22 6'72'707 794'999 ESP Valencia CF n/a 1	ESP	Imperio Merida	n/a	37'736	0	37'736
ESP Rayo Vallecano n/a 41'929 0 41'929 ESP RC Deportivo La Coruña n/a 10'482 0 10'482 ESP RCD Espanyol Barcelona n/a 16'771 0 16'771 ESP RCD Mallorca n/a 54'507 0 54'507 ESP Real Betis Sevilla n/a 4'193 0 4'193 ESP Real Madrid CF 1 380'503 2'616'082 2'96'685 ESP Real Madrid CF 1 54'857 665'912 720'768 ESP Real Zaragoza 1 92'243 625'142 717'385 ESP Sporting Gjon n/a 69'88 0 6'988 ESP Valencia CF 1 122'292 672'707 794'999 ESP Valencia CF 1/a 11'22'292 672'707 794'999 ESP Valencia CF 1/a 11'22'292 672'707 794'999 ESP Valarealion n/a </td <td>ESP</td> <td>Málaga CF</td> <td>1</td> <td>35'639</td> <td>414'496</td> <td>450'135</td>	ESP	Málaga CF	1	35'639	414'496	450'135
ESP RC Deportivo La Coruña n/a 10'482 0 10'482 ESP RCD Espanyol Barcelona n/a 16'771 0 16'771 ESP Red Betis Sevilla n/a 54'507 0 54'507 ESP Real Betis Sevilla n/a 4'193 0 4'193 ESP Real Madrid CF 1 380'503 2'616'082 2'996'585 ESP Real Sociedad n/a 20'964 0 20'964 ESP Real Sociedad n/a 20'964 0 20'964 ESP Real Sociedad n/a 20'964 0 20'964 ESP Real Saciedad n/a 10'243 625'142 717'385 ESP Sporting Gijon n/a 6'988 0 6'988 ESP Vilarreal CF 1 122'292 672'707 794'999 ESP Vilarreal CF n/a 116'352 0 116'352 EST FC Flora Tallinn n/a	ESP	Racing Santander	n/a	33'543	0	33'543
ESP RCD Espanyol Barcelona n/a 16'771 0 16'771 ESP RCD Mallorca n/a 54'507 0 54'507 ESP Real Betis Sevilla n/a 4'193 0 4'193 ESP Real Madrid CF 1 380'503 2'616'082 2'996'585 ESP Real Sociedad n/a 20'964 0 20'964 ESP Real Zaragoza 1 92'243 625'142 717'385 ESP Seovita FC 1 54'567 665'912 720'768 ESP Sporting Gijon n/a 6'988 0 6'988 ESP Valencia CF 1 122'292 672'707 734'999 ESP Valencia CF n/a 116'352 0 116'352 EST FC Rora Tallinn n/a 31'447 0 31'447 EST FC Rora Tallinn n/a 13'976 0 13'976 FIN FC Lahti n/a 13'976	ESP	Rayo Vallecano	n/a	41'929	0	41'929
ESP RCD Mallorca n/a 54'507 0 54'507 ESP Real Betis Sevilla n/a 4'193 0 4'193 ESP Real Madrid CF 1 380'503 2'616'082 2'996'585 ESP Real Sociedad n/a 20'964 0 20'964 ESP Real Zaragoza 1 92'83 65'142 717'385 ESP Sevilla FC 1 54'507 66'912 720'768 ESP Sporting Gijon n/a 69'88 0 6'988 ESP Valencia CF 1 122'292 672'707 794'999 ESP Valencia CF 1 122'292 672'707 794'999 ESP Valencia CF n/a 116'352 0 116'352 EST FC Rora Tallinn n/a 31'447 0 31'447 EST FC Lahti n/a 13'976 0 13'976 FIN FC Lahti n/a 33'543 0<	ESP	RC Deportivo La Coruña	n/a	10'482	0	10'482
ESP Real Betis Sevilla n/a 4'193 0 4'193 ESP Real Madrid CF 1 380'503 2'616'082 2'996'585 ESP Real Sociedad n/a 20'964 0 20'964 ESP Real Zaragoza 1 92'243 625'142 717'365 ESP Sevilla FC 1 54'857 665'912 720'768 ESP Sporting Gijon n/a 6'988 0 6'988 ESP Valencia CF 1 12'2'292 6'72'707 794'999 ESP Valencia CF 1 12'2'292 6'72'707 794'999 ESP Valencia CF n/a 116'352 0 116'352 EST FC Flora Tallinn n/a 31'447 0 31'447 EST FC Levadia Tallinn n/a 13'976 1'9'88 0 6'988 EST JK Kalju n/a 13'976 0 1'9'71 FN 1'6'771 0 1'6'771	ESP	RCD Espanyol Barcelona	n/a	16'771	0	16'771
ESP Real Madrid CF 1 380'503 2'616'082 2'996'585 ESP Real Sociedad n/a 20'964 0 20'964 ESP Real Sociedad n/a 20'964 0 20'964 ESP Real Zaragoza 1 92'243 625'142 717'365 ESP Sevilla FC 1 54'857 665'912 720'768 ESP Sporting Gijon n/a 6'988 0 6'988 ESP UD Alcampell n/a 37'736 0 37'736 ESP Valencia CF 1 122'292 672'707 794'999 ESP Villarreal CF n/a 116'352 0 116'352 EST FC Iora Tallinn n/a 31'447 0 31'447 EST FC Levadia Tallinn n/a 13'976 0 13'976 FIN FC Lahti n/a 13'976 0 13'976 FIN FC Lahti n/a 29'350 <td< td=""><td>ESP</td><td>RCD Mallorca</td><td>n/a</td><td>54'507</td><td>0</td><td>54'507</td></td<>	ESP	RCD Mallorca	n/a	54'507	0	54'507
ESP Real Sociedad n/a 20'964 0 20'964 ESP Real Zaragoza 1 92'243 625'142 717'365 ESP Sevilla FC 1 54'857 665'912 720'768 ESP Sporting Gijon n/a 6'988 0 6'988 ESP UD Alcampell n/a 37'736 0 37'736 ESP Valencia CF 1 122'292 672'707 794'999 ESP Villarreal CF n/a 116'352 0 116'352 EST FC Flora Tallinn n/a 31'447 0 31'447 EST FC Levadia Tallinn n/a 6'988 0 6'988 EST JK Kalju n/a 13'976 0 13'976 FIN FC Lavatia Tallinn n/a 13'976 0 13'976 FIN FC Istriku n/a 13'976 0 29'350 FIN FC TPS Turku n/a 29'350 0 <td>ESP</td> <td>Real Betis Sevilla</td> <td>n/a</td> <td>4'193</td> <td>0</td> <td>4'193</td>	ESP	Real Betis Sevilla	n/a	4'193	0	4'193
ESP Real Zaragoza 1 92'243 625'142 717'385 ESP Sevilla FC 1 54'857 665'912 720'768 ESP Sporting Gijon n/a 6'988 0 6'988 ESP UD Alcampell n/a 37'736 0 37'736 ESP Valencia CF 1 122'292 672'707 794'999 ESP Villarreal CF n/a 116'352 0 116'352 EST FC Flora Tallinn n/a 31'447 0 31'447 EST FC Levadia Tallinn n/a 6'988 0 6'988 EST JK Kalju n/a 13'976 0 13'976 FIN FC Lavadia Tallinn n/a 13'976 0 13'976 FIN FC Lahti n/a 13'976 0 13'976 FIN FC Lahti n/a 13'976 0 29'350 FIN HJK Helsinki n/a 29'350 0	ESP	Real Madrid CF	1	380'503	2'616'082	2'996'585
ESP Sevilla FC 1 54'857 665'912 720'768 ESP Sporting Gijon n/a 6'988 0 6'988 ESP UD Alcampell n/a 37'736 0 37'736 ESP Valencia CF 1 122'292 672'707 794'999 ESP Villarreal CF n/a 116'352 0 116'352 EST FC Flora Tallinn n/a 31'447 0 31'447 EST FC Levadia Tallinn n/a 6'988 0 6'988 EST JK Kalju n/a 13'976 0 13'976 FIN FC Lahti n/a 16'771 0 16'771 FIN FC Lahti n/a 33'543 0 33'543 FIN HJK Helsinki n/a 29'350 0 29'350 FIN HJK Helsinki n/a 12'579 0 12'579 FIN Jyvaskylan JK n/a 12'579 0 12'5	ESP	Real Sociedad	n/a	20'964	0	20'964
ESP Sporting Gijon n/a 6'988 0 6'988 ESP UD Alcampell n/a 37'736 0 37'736 ESP Valencia CF 1 122'292 672'707 794'999 ESP Villarreal CF n/a 116'352 0 116'352 EST FC Flora Tallinn n/a 31'447 0 31'447 EST FC Levadia Tallinn n/a 6'988 0 6'988 EST JK Kalju n/a 13'976 0 13'976 FIN FC Lahti n/a 16'771 0 16'771 FIN FC Thy Turku n/a 33'543 0 33'543 FIN HJK Helsinki n/a 29'350 0 29'350 FIN Inter Turku n/a 34'94 0 3'4'94 FRA AJ Auxerre 1 79'665 163'080 242'745 FRA AS Monaco FC 2 16'771 244'621 <td< td=""><td>ESP</td><td>Real Zaragoza</td><td>1</td><td>92'243</td><td>625'142</td><td>717'385</td></td<>	ESP	Real Zaragoza	1	92'243	625'142	717'385
ESP UD Alcampell n/a 37'36 0 37'36 ESP Valencia CF 1 122'292 672'707 794'999 ESP Villarreal CF n/a 116'352 0 116'352 EST FC Flora Tallinn n/a 31'447 0 31'447 EST FC Levadia Tallinn n/a 6'988 0 6'988 EST JK Kalju n/a 13'976 0 13'976 FIN FC Lavadia Tallinn n/a 13'976 0 13'976 FIN FC Lahti n/a 13'976 0 13'976 FIN FC TPS Turku n/a 33'543 0 33'543 FIN HJK Helsinki n/a 29'350 0 29'350 FIN Inter Turku n/a 12'579 0 12'579 FIN Jyvaskylan JK n/a 3'494 0 3'494 FRA AJ Auxerre 1 79'665 163'080	ESP	Sevilla FC	1	54'857	665'912	720'768
ESP Valencia CF 1 122'292 672'707 794'999 ESP Villarreal CF n/a 116'352 0 116'352 EST FC Flora Tallinn n/a 31'447 0 31'447 EST FC Levadia Tallinn n/a 6'988 0 6'988 EST JK Kalju n/a 13'976 0 13'976 FIN FC Lahti n/a 16'771 0 16'771 FIN FC TPS Turku n/a 33'543 0 33'543 FIN HJK Helsinki n/a 29'350 0 29'350 FIN HJK Helsinki n/a 12'579 0 12'579 FIN Jyvaskylan JK n/a 3'494 0 3'494 FRA AJ Auxerre 1 79'665 163'080 242'745 FRA AS Monaco FC 2 16'771 244'621 261'392 FRA AS St-Etienne n/a 25'157 0	ESP	Sporting Gijon	n/a	6'988	0	6'988
ESP Villarreal CF n/a 116'352 0 116'352 EST FC Flora Tallinn n/a 31'447 0 31'447 EST FC Levadia Tallinn n/a 6'988 0 6'988 EST JK Kalju n/a 13'976 0 13'976 FIN FC Lahti n/a 16'771 0 16'771 FIN FC TPS Turku n/a 33'543 0 33'543 FIN FC TPS Turku n/a 29'350 0 29'350 FIN HJK Helsinki n/a 12'579 0 12'579 FIN Inter Turku n/a 3'494 0 3'494 FRA AJ Auxerre 1 79'665 163'080 242'745 FRA AS Monaco FC 2 16'771 244'621 261'392 FRA AS Monaco FC 2 16'771 244'621 261'392 FRA AS St-Etienne n/a 25'157 0 <t< td=""><td>ESP</td><td>UD Alcampell</td><td>n/a</td><td>37'736</td><td>0</td><td>37'736</td></t<>	ESP	UD Alcampell	n/a	37'736	0	37'736
EST FC Flora Tallinn n/a 31'447 0 31'447 EST FC Levadia Tallinn n/a 6'988 0 6'988 EST JK Kalju n/a 13'976 0 13'976 FIN FC Lahti n/a 16'771 0 16'771 FIN FC TPS Turku n/a 33'543 0 33'543 FIN HJK Helsinki n/a 29'350 0 29'350 FIN HJK Helsinki n/a 12'579 0 12'579 FIN Inter Turku n/a 3'494 0 3'494 FRA AJ Auxerre 1 79'665 163'080 242'745 FRA AMiens SC n/a 12'579 0 12'579 FRA AS Monaco FC 2 16'771 244'621 261'392 FRA AS St-Etienne n/a 25'157 0 25'157 FRA CS Sedan n/a 54'507 0 54'507	ESP	Valencia CF	1	122'292	672'707	794'999
EST FC Levadia Tallinn n/a 6'988 0 6'988 EST JK Kalju n/a 13'976 0 13'976 FIN FC Lahti n/a 16'771 0 16'771 FIN FC TPS Turku n/a 33'543 0 33'543 FIN HJK Helsinki n/a 29'350 0 29'350 FIN Inter Turku n/a 12'579 0 12'579 FIN Jyvaskylan JK n/a 3'494 0 3'494 FRA AJ Auxerre 1 79'665 163'080 242'745 FRA AS Monaco FC 2 16'771 244'621 261'392 FRA AS Monaco FC 2 16'771 244'621 261'392 FRA AS St-Etienne n/a 25'157 0 25'157 FRA CS Sedan n/a 54'507 0 54'507 FRA Evian Thonon Gaillard FC 1 26'205 652'322	ESP	Villarreal CF	n/a	116'352	0	116'352
EST JK Kalju n/a 13'976 0 13'976 FIN FC Lahti n/a 16'771 0 16'771 FIN FC TPS Turku n/a 33'543 0 33'543 FIN HJK Helsinki n/a 29'350 0 29'350 FIN Inter Turku n/a 12'579 0 12'579 FIN Jyvaskylan JK n/a 3'494 0 3'494 FRA AJ Auxerre 1 79'665 163'080 242'745 FRA AMiens SC n/a 12'579 0 12'579 FRA AS Monaco FC 2 16'771 244'621 261'392 FRA AS St-Etienne n/a 25'157 0 25'157 FRA CS Sedan n/a 54'507 0 54'507 FRA Evian Thonon Gaillard FC 1 26'205 652'322 678'527	EST	FC Flora Tallinn	n/a	31'447	0	31'447
FIN FC Lahti n/a 16'771 0 16'771 FIN FC TPS Turku n/a 33'543 0 33'543 FIN HJK Helsinki n/a 29'350 0 29'350 FIN Inter Turku n/a 12'579 0 12'579 FIN Jyvaskylan JK n/a 3'494 0 3'494 FRA AJ Auxerre 1 79'665 163'080 242'745 FRA AMiens SC n/a 12'579 0 12'579 FRA AS Monaco FC 2 16'771 244'621 261'392 FRA AS St-Etienne n/a 25'157 0 25'157 FRA CS Sedan n/a 54'507 0 54'507 FRA Evian Thonon Gaillard FC 1 26'205 652'322 678'527	EST	FC Levadia Tallinn	n/a	6'988	0	6'988
FIN FC TPS Turku n/a 33'543 0 33'543 FIN HJK Helsinki n/a 29'350 0 29'350 FIN Inter Turku n/a 12'579 0 12'579 FIN Jyvaskylan JK n/a 3'494 0 3'494 FRA AJ Auxerre 1 79'665 163'080 242'745 FRA Amiens SC n/a 12'579 0 12'579 FRA AS Monaco FC 2 16'771 244'621 261'392 FRA AS St-Etienne n/a 25'157 0 25'157 FRA CS Sedan n/a 54'507 0 54'507 FRA Evian Thonon Gaillard FC 1 26'205 652'322 678'527	EST	JK Kalju	n/a	13'976	0	13'976
FIN HJK Helsinki n/a 29'350 0 29'350 FIN Inter Turku n/a 12'579 0 12'579 FIN Jyvaskylan JK n/a 3'494 0 3'494 FRA AJ Auxerre 1 79'665 163'080 242'745 FRA Amiens SC n/a 12'579 0 12'579 FRA AS Monaco FC 2 16'771 244'621 261'392 FRA AS St-Etienne n/a 25'157 0 25'157 FRA CS Sedan n/a 54'507 0 54'507 FRA Evian Thonon Gaillard FC 1 26'205 652'322 678'527	FIN	FC Lahti	n/a	16'771	0	16'771
FIN Inter Turku n/a 12'579 0 12'579 FIN Jyvaskylan JK n/a 3'494 0 3'494 FRA AJ Auxerre 1 79'665 163'080 242'745 FRA Amiens SC n/a 12'579 0 12'579 FRA As Monaco FC 2 16'771 244'621 261'392 FRA AS St-Etienne n/a 25'157 0 25'157 FRA CS Sedan n/a 54'507 0 54'507 FRA Evian Thonon Gaillard FC 1 26'205 652'322 678'527	FIN	FC TPS Turku	n/a	33'543	0	33'543
FIN Jyvaskylan JK n/a 3'494 0 3'494 FRA AJ Auxerre 1 79'665 163'080 242'745 FRA Amiens SC n/a 12'579 0 12'579 FRA AS Monaco FC 2 16'771 244'621 261'392 FRA AS St-Etienne n/a 25'157 0 25'157 FRA CS Sedan n/a 54'507 0 54'507 FRA Evian Thonon Gaillard FC 1 26'205 652'322 678'527	FIN	HJK Helsinki	n/a	29'350	0	29'350
FRA AJ Auxerre 1 79'665 163'080 242'745 FRA Amiens SC n/a 12'579 0 12'579 FRA AS Monaco FC 2 16'771 244'621 261'392 FRA AS St-Etienne n/a 25'157 0 25'157 FRA CS Sedan n/a 54'507 0 54'507 FRA Evian Thonon Gaillard FC 1 26'205 652'322 678'527	FIN	Inter Turku	n/a	12'579	0	12'579
FRA Amiens SC n/a 12'579 0 12'579 FRA AS Monaco FC 2 16'771 244'621 261'392 FRA AS St-Etienne n/a 25'157 0 25'157 FRA CS Sedan n/a 54'507 0 54'507 FRA Evian Thonon Gaillard FC 1 26'205 652'322 678'527	FIN	Jyvaskylan JK	n/a	3'494	0	3'494
FRA AS Monaco FC 2 16'771 244'621 261'392 FRA AS St-Etienne n/a 25'157 0 25'157 FRA CS Sedan n/a 54'507 0 54'507 FRA Evian Thonon Gaillard FC 1 26'205 652'322 678'527	FRA	AJ Auxerre	1	79'665	163'080	242'745
FRA AS St-Etienne n/a 25'157 0 25'157 FRA CS Sedan n/a 54'507 0 54'507 FRA Evian Thonon Gaillard FC 1 26'205 652'322 678'527	FRA	Amiens SC	n/a	12'579	0	12'579
FRA CS Sedan n/a 54'507 0 54'507 FRA Evian Thonon Gaillard FC 1 26'205 652'322 678'527	FRA	AS Monaco FC	2	16'771	244'621	261'392
FRA Evian Thonon Gaillard FC 1 26'205 652'322 678'527	FRA	AS St-Etienne	n/a	25'157	0	25'157
	FRA	CS Sedan	n/a	54'507	0	54'507
FRA FC Girondins de Bordeaux 1 62'893 550'396 613'289	FRA	Evian Thonon Gaillard FC	1	26'205	652'322	678'527
	FRA	FC Girondins de Bordeaux	1	62'893	550'396	613'289

UEFA EURO 2012[™] CLUB DISTRIBUTION

			QUALIFYING	FINAL	
NA	CLUB	CATEGORY	PHASE	TOURNAMENT	TOTAL
FRA	FC Lorient	n/a	36'688	0	36'688
FRA	FC Metz	n/a	20'964	0	20'964
FRA	FC Sochaux-Montbéliard	1	25'157	353'341	378'498
FRA	LOSC Lille Métropole	1	104'822	190'260	295'082
FRA	Montpellier	1	20'964	190'260	211'225
FRA	Olympique de Marseille	1	113'208	570'781	683'989
FRA	Olympique Lyonnais	1	187'980	543'601	731'582
FRA	Paris St-Germain FC	1	71'279	883'352	954'631
FRA	RC Lens	n/a	20'964	0	20'964
FRA	Stade Rennais FC	1	58'700	190'260	248'961
FRA	Toulouse FC	n/a	56'604	0	56'604
FRA	Valenciennes FC	n/a	8'386	0	8'386
FRO	B36 Tórshavn	n/a	109'015	0	109'015
FRO	EB/Streymur	n/a	104'822	0	104'822
FRO	HB Tórshavn	n/a	117'400	0	117'400
FRO	IF Fuglafjørdur	n/a	46'122	0	46'122
FRO	KI Klaksvik	n/a	8'386	0	8'386
FRO	NSÍ Runavik	n/a	113'208	0	113'208
FRO	Víkingur Gøta	n/a	25'157	0	25'157
GEO	FC Dinamo Tbilisi	n/a	46'122	0	46'122
GEO	FC Zestafoni	n/a	79'665	0	79'665
GER	1. FC Kaiserslautern	1	89'797	203'851	293'648
GER	1. FC Köln	1	175'402	237'826	413'227
GER	1. FC Nürnberg	1	123'340	197'055	320'396
GER	1. FSV Mainz 05	1	224'319	163'080	387'399
GER	Alemannia Aachen	n/a	8'386	0	8'386
GER	Bayer 04 Leverkusen	1	168'064	835'787	1'003'851
GER	BV Borussia Dortmund	1	241'789	1'603'624	1'845'413
GER	Dynamo Dresden	n/a	8'386	0	8'386
GER	Eintracht Frankfurt	2	87'002	108'720	195'722
GER	FC Augsburg	n/a	8'386	0	8'386
GER	FC Bayern München	1	452'131	2'643'262	3'095'393
GER	FC Energie Cottbus	n/a	5'241	0	5'241
GER	FC Schalke 04	1	207'897	604'757	812'653
GER	Fortuna Düsseldorf	2	4'193	108'720	112'913
GER	Hamburger SV	1	218'728	271'801	490'529
GER	Hannover 96	1	139'413	400'906	540'319
GER GER	Hertha BSC Berlin Karlsruher SC	1 n/a	91'195 41'929	197'055	288'250 41'929
				0	
GER	MSV Duisburg	n/a	34'591	0	34'591
GER	Rot-Weiss Oberhausen	n/a	16'771	0	16'771
GER	SC Preiburg	n/a	106'918	0	106'918
GER	SC Paderborn 07	n/a	20'964	0	20'964
GER	SpVgg Greuther Fürth	n/a	37'736	0	37'736
GER	SV Werder Bremen	1	204'403	767'837	972'239
GER	TSG 1899 Hoffenheim	n/a	122'642	0	122'642
GER	TSV München 1860	n/a	50'314	0	50'314
GER	TuS Koblenz	n/a	16'771	0	16'771
GER	VfB Stuttgart	1	246'331	326'161	572'492
GER	VfL Bochum	n/a	37'736	0	37'736
GER	VfL Borussia 1900 Mönchengladbach	1	48'218	237'826	286'044

APPENDIX •

(6/12)

(all amounts in €)

NA	CLUB	CATEGORY	QUALIFYING PHASE	FINAL TOURNAMENT	TOTAL
GER	VfL Wolfsburg	1	168'763	360'136	528'899
GRE	AE Ergotelis	n/a	16'771	0	16'771
GRE	AE Larissa	n/a	13'976	0	13'976
GRE	AEK Athens	2	92'243	271'801	364'044
GRE	AO Kerkyra	n/a	12'579	0	12'579
GRE	Aris FC	2	60'797	135'900	196'697
GRE	Atromitos FC	2	0	135'900	135'900
GRE	Levadiakos	n/a	4'193	0	4'193
GRE	OFI Creta	n/a	20'964	0	20'964
GRE	Olympiacos FC	2	227'463	788'222	1'015'685
GRE	Olympiakos Volou	n/a	16'771	0	16'771
GRE	Panaitolikos	n/a	29'350	0	29'350
GRE	Panathinaikos FC	2	197'065	407'701	604'766
GRE	Panionios Athen	n/a	79'665	0	79'665
GRE	PAOK FC	2	106'219	543'601	649'821
GRE	PAS Giannina	n/a	8'386	0	8'386
GRE	Skoda Xanthi	n/a	8'386	0	8'386
HUN	Budapest Honvéd FC	n/a	4'193	0	4'193
HUN	Debreceni VSC	n/a	76'520	0	76'520
HUN	FC Videoton	n/a	142'558	0	142'558
HUN	Ferencvárosi TC	n/a	33'543	0	33'543
HUN	Györi ETO FC	n/a	52'760	0	52'760
HUN	Haladas Szombathely	n/a	8'386	0	8'386
HUN	Kaposvari Rakoczi FC	n/a	16'771	0	16'771
HUN	Kecskemeti TE	n/a	12'579	0	12'579
HUN	Lombard Pápa TFC	n/a	10'482	0	10'482
HUN	Ujpest FC	n/a	27'254	0	27'254
HUN	Zalaegerszegi TE	n/a	8'386	0	8'386
ISL	FH Hafnarfjördur	n/a	41'929	0	41'929
ISL	Fram Reykjavik	n/a	10'482	0	10'482
ISL	KR Reykjavik	n/a	20'964	0	20'964
ISL	UMF Breidablik	n/a	31'447	0	31'447
ISL	Valur Reykjavik	n/a	69'182	0	69'182
ISR	Beitar Jerusalem	n/a	12'579	0	12'579
ISR	FC Bnei-Yehuda	n/a	36'688	0	36'688
ISR	Hapoel Acre	n/a	12'579	0	12'579
ISR	Hapoel Kiriat Shmone	n/a	8'386	0	8'386
ISR	Hapoel Tel Aviv	n/a	117'400	0	117'400
ISR	Maccabi Haifa FC	3	153'739	54'360	208'099
ISR	Maccabi Netanya FC	n/a	12'579	0	12'579
ISR	Maccabi Petah Tikva	n/a	25'157	0	25'157
ISR	Maccabi Tel Aviv	n/a	149'895	0	149'895
ISR	MS Ashod	n/a	14'675	0	14'675
ITA	AC Cesena	n/a	107'966	0	107'966
ITA	AC Chievo Verona	n/a	126'834	0	126'834
ITA	AC Fiorentina	1	170'860	251'416	422'275
ITA	AC Latina	n/a	16'771	0	16'771
ITA	Ancona Calcio	n/a	16'771	0	16'771
ITA	AS Bari	n/a	69'182	0	69'182
ITA	AS Livorno	n/a	26'205	0	26'205
ITA	AS Roma	1	167'365	828'992	996'358

UEFA EURO 2012[™] CLUB DISTRIBUTION

NA	CLUB CA
ITA	ASD Sanvitese
ITA	Atletico Montecchio
ITA	Barletta
ITA	Bellaria Igea Marina
ITA	Bologna FC
ITA	Brescia Calcio
ITA	Cagliari Calcio
ITA	Campitello
ITA	Empoli FC
ITA	FC Crotone
ITA	FC Genoa 1893
ITA	FC Parma
ITA	Fidene
ITA	Forte dei Marmi
ITA	Hellas Verona
ITA	FC Internazionale Milano
ITA	Juve Stabia
ITA	Juventus
ITA	Melfi
ITA	Milan AC
ITA	Novara
ITA	US Città di Palermo
ITA	S.S. Lazio
ITA	U.C. Sampdoria
ITA	Sant'Ermete
ITA	SSC Napoli
ITA	Torino
ITA	Udinese Calcio
ITA	US Lecce
ITA	Valleverde Riccione FC
KAZ	FC Aktobe
KAZ	FC Astana
KAZ	FC Atyrau
KAZ	Irtysh Pavlodar
KAZ	Ordabasy FK
KAZ	Shakhtyor Karaganda
KAZ	Taraz
KAZ	Tobol Kustanai
KAZ	Vostok Ust-Kamenogorsk
KAZ	Zhetysu FK
LIE	FC Balzers
LIE	FC Vaduz
LIE	Schaan
LIE	USV Eschen/Mauren
LTU	Dainava Alytus
LTU	FK Ekranas
LTU	FK Sūduva
LUX	CS Fola Esch
LUX	CS Grevenmacher
LUX	Etzella Ettelbruck
LUX	F91 Dudelange

(7/12)

	QUALIFYING	FINAL	
TEGORY	PHASE	TOURNAMENT	TOTAL
n/a	29'350	0	29'350
n/a	8'386	0	8'386
n/a	10'482	0	10'482
n/a	12'579	0	12'579
1	54'507	414'496	469'003
n/a	29'350	0	29'350
n/a	12'579	0	12'579
n/a	12'579	0	12'579
n/a	29'350	0	29'350
n/a	8'386	0	8'386
1	163'522	394'111	557'633
1	46'122	251'416	297'537
n/a	12'579	0	12'579
n/a	16'771	0	16'771
n/a	20'964	0	20'964
1	138'365	163'080	301'445
n/a	10'482	0	10'482
1	263'103	1'759'909	2'023'012
n/a	12'579	0	12'579
1	159'329	1'270'668	1'429'997
n/a	33'543	0	33'543
1	180'294	455'266	635'560
1	93'291	237'826	331'117
n/a	157'233	0	157'233
n/a	29'350	0	29'350
1	96'436	502'831	599'267
2	8'386	167'610	175'996
1	76'520	251'416	327'936
n/a	16'771	0	16'771
n/a	37'736	0	37'736
n/a	130'678	0	130'678
n/a	243'187	0	243'187
n/a	33'543	0	33'543
n/a	50'314	0	50'314
n/a	71'279	0	71'279
n/a	143'606	0	143'606
n/a	8'386	0	8'386
n/a	79'665	0	79'665
n/a	4'193	0	4'193
n/a	75'472	0	75'472
n/a	125'786	0	125'786
n/a	209'644	0	209'644
n/a	15'723	0	15'723
n/a	199'161	0	199'161
n/a	5'241	0	5'241
n/a	52'411	0	52'411
n/a	31'447	0	31'447
n/a	50'314	0	50'314
n/a	4'193	0	4'193
n/a	25'157	0	25'157
n/a	155'136	0	155'136
11/ u	100 100	U	100 100



(8/12)

(all amounts in €)

UEFA EURO 2012[™] CLUB DISTRIBUTION

NA	CLUB	CATEGORY	QUALIFYING PHASE	FINAL TOURNAMENT	ΤΟΤΑΙ
NOR	Lillestrøm SK	n/a	26'205	0	26'20
NOR	Molde FK	n/a	26'205	0	26'20
NOR	Odd Grenland	n/a	26'205	0	26'20
NOR	Rosenborg BK	n/a	82'809	0	82'80
NOR	Sandnes Ulf	n/a	10'482	0	10'48
NOR	SK Brann	n/a	85'954	0	85'95
NOR	Sogndal IL	n/a	22'711	0	22'71
NOR	Stabaek IF	n/a	73'375	0	73'37
NOR	Tromso IL	n/a	57'652	0	57'65
NOR	Vålerenga IF	n/a	10'482	0	10'482
NOR	Viking FK	n/a	104'822	0	104'82
POL	Arka Gdynia	n/a	39'832	0	39'83
POL	Gornik Zabrze	n/a	4'193	0	4'19
POL	Jagiellonia Białystok	3	120'545	54'360	174'90
POL	Kabel Krakow	n/a	71'279	0	71'27
POL	KKS Lech Poznań	3	145'702	163'080	308'78
POL	Korona Kielce	n/a	29'350	0	29'350
POL	Lechia Gdansk	n/a	54'507	0	54'50
POL	KP Legia Warszawa	3	67'086	108'720	175'800
POL	LKS Lodz	n/a	8'386	0	8'38
POL	KSP Polonia Warszawa	n/a	79'665	0	79'66
POL	Widzew Lodz	n/a	89'099	0	89'09
POL	Wisla Krakow	n/a	85'255	0	85'25
POL	Zaglebie Lubin	n/a	24'109	0	24'10
POR	CD Nacional	n/a	8'386	0	8'38
POR	FC Porto	2	129'979	462'061	592'04
POR	SC Braga	2	25'157	462'061	487'21
POR	SL Benfica	2	71'279	308'041	379'32
POR	Sporting Clube de Portugal	2	118'449	525'481	643'93
POR	UD Leiria	n/a	12'579	0	12'579
ROU	AS Gaz Metan Medias	n/a	12'579	0	12'57
ROU	Ceahlaul Piatra Neamt	n/a	41'929	0	41'92
ROU	CFR 1907 Cluj	3	29'350	77'010	106'36
ROU	CS Pandurii Targu-Jiu	n/a	8'386	0	8'38
ROU	SC Dinamo 1948 București	n/a	83'857	0	83'85
ROU	FC Politehnica Timisoara	n/a	67'086	0	67'08
ROU	FC Vaslui	n/a	78'616	0	78'61
ROU	FC Oțelul Galați	n/a	12'579	0	12'57
ROU	FC Rapid Bucureşti	n/a	46'122	0	46'12
ROU	SC Astra Ploiesti	n/a	29'350	0	29'35
ROU	FC Steaua București	n/a	147'799	0	147'79
ROU	Unirea Urziceni	n/a	22'013	0	22'01
ROU	Universitatea Cluj	n/a	8'386	0	8'38
ROU	Universitatea Craiova	n/a	5'241	0	5'24
RUS	Amkar Perm	n/a	123'340	0	123'34
RUS	Baltika	n/a	18'868	0	18'868
RUS	FC Alania Vladikavkaz	n/a	63'941	0	63'94
RUS	FC Anzhi Makhachkala	2	109'015	108'720	217'73
RUS	FC Dinamo Moskva	2	249'825	543'601	793'42
RUS	FC Lokomotiv Moskva	2	229'210	217'441	446'65
RUS	FC Rostov	2	162'124	108'720	270'84

			QUALIFYING	FINAL	
NA	CLUB	CATEGORY	PHASE	TOURNAMENT	TOTAL
LUX	FC Differdange 03	n/a	142'558	0	142'558
LUX	Jeunesse Esch	n/a	159'329	0	159'329
LUX	RM Hamm Benfica	n/a	25'157	0	25'157
LUX	Union Luxembourg	n/a	16'771	0	16'771
LVA	FK Jelgava	n/a	25'157	0	25'157
LVA	FK Ventspils	n/a	71'279	0	71'279
LVA	FK Liepājas Metalurgs	n/a	71'279	0	71'279
LVA	Skonto FC	n/a	138'365	0	138'365
MDA	Academia UTM Chisinau	n/a	12'579	0	12'579
MDA	Dacia Chisinau	n/a	37'736	0	37'736
MDA	FC Milsami	n/a	4'193	0	4'193
MDA	FC Olimpia	n/a	16'771	0	16'771
MDA	CFC Zimbru Chisinau	n/a	29'350	0	29'350
MDA	FC Sheriff Tiraspol	n/a	95'737	0	95'737
MKD	FK Metalurg Skopje	n/a	8'386	0	8'386
MKD	FK Rabotnički	n/a	37'736	0	37'736
MKD	Skendija 79	n/a	20'964	0	20'964
MKD	Vardar Skopje	n/a	16'771	0	16'771
MLT	Birkirkara FC	n/a	117'400	0	117'400
MLT	Floriana FC	n/a	33'543	0	33'543
MLT	Hamrun Spartans	n/a	33'543	0	33'543
MLT	Hibernians FC	n/a	88'050	0	88'050
MLT	Marsaxlokk FC	n/a	67'086	0	67'086
MLT	Qormi FC	n/a	8'386	0	8'386
MLT	Sliema Wanderers	n/a	16'771	0	16'771
MLT	Valletta FC	n/a	230'608	0	230'608
MNE	FK Buducnost Podgorica	n/a	4'193	0	4'193
MNE	FK Mogren Budka	n/a	46'122	0	46'122
MNE	Rudar Pljevlja	n/a	4'193	0	4'193
NED	ADO Den Haag	n/a	41'929	0	41'929
NED	AFC Ajax	1	212'788	326'161	538'949
NED	AZ Alkmaar	1	211'391	326'161	537'551
NED	FC Groningen FC Twente	1	110'063 146'751	163'080 326'161	273'143 472'911
NED	FC Utrecht			0	
NED	Feyenoord Rotterdam	n/a 1	67'086 8'386	163'080	67'086 171'466
NED	NAC Breda	n/a	4'193	0	4'193
NED	NEC Nijmegen	1	4 193	163'080	211'298
NED NED	PSV Eindhoven	1	268'344	978'482	1'246'826
	RKC Waalwijk	n/a	12'579	0	12'579
NED NED	Roda JC Kerkrade	n/a	55'556	0	55'556
	sc Heerenveen	1	59'748	163'080	222'829
NED NED	Vitesse Arnhem	n/a	55'905	0	55'905
NED	Willem II Tilburg	n/a	20'964	0	20'964
NIR	Linfield FC	n/a	4'193	0	4'193
NOR	Aalesunds FK	n/a	68'134	0	68'134
	Algard FK	n/a	25'157	0	25'157
NOR NOR	FK Bodo-Glimt	n/a	31'447	0	31'447
NOR	Fredrikstad FK	n/a	31'447	0	31'447
NOR	Honefoss BK	n/a	66'387	0	66'387
NOR	Kongsvinger Idrettslag	n/a	41'929	0	41'929
NON	i chyoningoi la ottolag	17.4	71 020	U	71 020



(10/12)

(all amounts in €)

			QUALIFYING	FINAL	
NA	CLUB	CATEGORY	PHASE	TOURNAMENT	TOTAL
RUS	FC Rubin Kazan	2	159'329	108'720	268'049
RUS	FC Salyut Energia Belgorod	n/a 2	16'771	0 348'811	16'771
RUS RUS	FC Spartak Moskva	2	92'243 58'700	108'720	441'054 167'420
RUS	FC Terek Grozny	2	423'480		1'338'542
RUS	FC Zenit St. Petersburg FK Khimki			915'062 0	65'688
RUS	FK Krasnodar	n/a	65'688 129'979	0	129'979
RUS	FK Krasnouar FK Saturn Ramenskoe Moskva	n/a	8'386	0	8'386
RUS	FK Sibir Novosibirsk	n/a n/a	80'713	0	80'713
RUS	FK Tom Tomsk	n/a	30'748	0	30'748
RUS	Gazovik	n/a	5'241	0	5'241
RUS	Kryliya Sovietov Samara	n/a	33'543	0	33'543
RUS	Kuban Krasnodar	n/a	88'050	0	88'050
RUS	Metalurg Krasnovarsk	n/a	20'964	0	20'964
RUS	PFC CSKA Moskva	2	346'960	783'692	1'130'652
RUS	Shinnik Yaroslavl	n/a	16'771	0	16'771
RUS	Spartak Nalchik	n/a	218'029	0	218'029
RUS	Ural Sverdlovskaya Oblast	n/a	34'242	0	34'242
RUS	Volga Nizhny Novgorod	n/a	58'700	0	58'700
RUS	Zhemchuzhina Sochi	n/a	4'193	0	4'193
SCO	Aberdeen FC	n/a	14'675	0	14'675
SCO	Celtic FC	2	214'885	353'341	568'226
SCO	Dundee United	n/a	33'543	0	33'543
SCO	Rangers FC	n/a	339'623	0	339'623
SCO	Harts of Midlothian FC	n/a	76'520	0	76'520
SCO	Inverness Caledonian Thistle	n/a	20'964	0	20'964
SCO	Kilmarnock FC	n/a	33'543	0	33'543
SCO	Motherwell FC	n/a	20'964	0	20'964
SCO	Ross County	n/a	20'964	0	20'964
SCO	St Johnstone FC	n/a	8'386	0	8'386
SMR	Cosmos	n/a	75'472	0	75'472
SMR	Faetano	n/a	12'579	0	12'579
SMR	Folgore	n/a	4'193	0	4'193
SMR	Juvenes/Dogana	n/a	104'822	0	104'822
SMR	La Fiorita	n/a	41'929	0	41'929
SMR	Libertas	n/a	58'700	0	58'700
SMR	SS Murata	n/a	67'086	0	67'086
SMR	Pennarossa	n/a	50'314	0	50'314
SMR	San Marino Calcio	n/a	41'929	0	41'929
SMR	SP Cailungo	n/a	4'193	0	4'193
SMR	SP Tre Fiori	n/a	50'314	0	50'314
SMR	Tre Penne	n/a	54'507	0	54'507
SRB	Crvena Zvezda Beograd	n/a	12'579	0	12'579
SRB	FK Borac Cacak	n/a	4'193	0	4'193
SRB	FK Rad Beograd	n/a	16'771	0	16'771
SRB	OFK Beograd	n/a	16'771	0	16'771
SRB	FK Partizan	n/a	87'002	0	87'002
SRB	Spartak Zlatibor Voda	n/a	4'193	0	4'193
SRB	FK Vojvodina	n/a	83'857	0	83'857
SUI	AC Bellinzona	n/a	20'964	0	20'964
SUI	BSC Young Boys	2	162'474	108'720	271'194

UEFA EURO 2012[™] CLUB DISTRIBUTION

NA	CLUB	CATEGORY	QUALIFYING PHASE	FINAL TOURNAMENT	TOTAL
SUI	FC Aarau	n/a	25'157	0	25'157
SUI	FC Basel 1893	n/a	186'583	0	186'583
SUI	FC Biel	n/a	8'386	0	8'386
SUI	FC Linth 04	n/a	5'241	0	5'241
SUI	FC Luzern	n/a	53'459	0	53'459
SUI	FC Sion	n/a	109'015	0	109'015
SUI	FC St-Gallen	n/a	36'688	0	36'688
SUI	FC Thun	n/a	20'964	0	20'964
SUI	FC Zürich	n/a	83'857	0	83'857
SUI	Grasshopper-Club Zürich	n/a	10'482	0	10'482
SVK	FK Senica	n/a	20'964	0	20'964
SVK	MŠK Žilina	n/a	20'964	0	20'964
SVK	SK Slovan Bratislava	n/a	71'279	0	71'279
SVK	Spartak Trnava	n/a	12'579	0	12'579
SVN	NK Koper	n/a	6'988	0	6'988
SVN	NK Maribor	n/a	20'964	0	20'964
SVN	NK Nafta Lendava	n/a	13'976	0	13'976
SVN	NK Olimpija Ljubljana	n/a	12'579	0	12'579
SWE	AIK Solna	n/a	26'205	0	26'205
SWE	BK Hacken	n/a	16'771	0	16'771
SWE	Djurgårdens IF	n/a	113'208	0	113'208
SWE	Halmstads BK	n/a	10'482	0	10'482
SWE	Helsingborgs IF	2	20'964	108'720	129'685
SWE	0 0	2	42'977	108'720	151'697
SWE	IF Elfsborg IFK Göteborg	2	57'652	108'720	166'372
SWE SWE	IFK Norrkoping IFK Varnamo	n/a n/a	37'736 4'193	0	37'736 4'193
				0	
SWE	Kalmar FF	n/a	4'193	0	4'193
SWE	Malmo FF	n/a	20'964	0	20'964
SWE	Orebro SK	n/a	25'157	0	25'157
SWE	Syrianska	n/a	20'964	0	20'964
TUR	Ankaragucu	n/a	88'050	0	88'050
TUR	Beşiktaş JK	2	230'608	439'411	670'019
TUR	Bucaspor	n/a	3'494	0	3'494
TUR	Bursaspor Kulübü	n/a	41'579	0	41'579
TUR	Diyarbakirspor	n/a	16'771	0	16'771
TUR	Eskisehirspor	n/a	35'639	0	35'639
TUR	Fenerbahçe SK	n/a	197'764	0	197'764
TUR	Galatasaray SK	2	275'332	240'091	515'423
TUR	Gaziantepspor	n/a	85'604	0	85'604
TUR	Genclerbirligi SK	n/a	30'748	0	30'748
TUR	Istanbul BB SK	2	44'025	108'720	152'745
TUR	Kasimpasa SK	n/a	20'964	0	20'964
TUR	Kayserispor	n/a	53'110	0	53'110
TUR	Mersin Idman Yurdu	n/a	40'182	0	40'182
TUR	Orduspor	n/a	16'771	0	16'771
TUR	Samsunspor	2	8'386	135'900	144'286
TUR	Sivasspor	2	37'736	108'720	146'456
TUR	Trabzonspor AŞ	2	133'473	108'720	242'193
UKR	Arsenal Kyiv	n/a	70'231	0	70'231
UKR	FC Dnipro Dnipropetrovsk	2	162'124	525'481	687'606



(all amounts in €)

(12/12)

NA	CLUB	CATEGORY	QUALIFYING PHASE	FINAL TOURNAMENT	TOTAL
UKR	FC Dynamo Kyiv	2	281'621	1'087'203	1'368'824
UKR	FC Illichivets Mariupol	2	16'771	108'720	125'492
UKR	FC Metalist Kharkiv	2	75'472	217'441	292'912
UKR	FC Shakhtar Donetsk	2	312'369	892'412	1'204'781
UKR	FC Vorskla Poltava	2	71'279	108'720	179'999
UKR	FK Karpaty Lviv	n/a	153'040	0	153'040
UKR	FK Kryvbas	n/a	37'736	0	37'736
UKR	FK Zorya Luhansk	n/a	4'193	0	4'193
UKR	Metalurg Donetsk	n/a	71'279	0	71'279
UKR	Metalurg Zaporizhya	n/a	33'543	0	33'543
UKR	Obolon Kyiv	n/a	4'193	0	4'193
UKR	PFK Sevastopol	n/a	37'736	0	37'736
UKR	Polihraftek Oleksandriya	n/a	12'579	0	12'579
UKR	SC Tavriya Simferopol	2	33'543	108'720	142'263
UKR	Tschornomoretz Odesa	n/a	33'543	0	33'543
UKR	Volyn Lutsk	n/a	16'771	0	16'771
WAL	Cardiff City	n/a	130'328	0	130'328

The figures in above table are as per the UEFA Circular Letter No. 41 of 25/07/2012 which was sent to all UEFA Member Associations. The final figures are only confirmed at the beginning of September and therefore can slightly differ from the figures mentioned above.

UEFA CLUB COMPETITIONS 2011/12 DISTRIBUTION RANKING INCLUDING QUALIFYING PHASE PAYMENTS

TEAMS	TOTAL AMOUNT
Chelsea FC	59'935'000
FC Bayern München	43'830'000
FC Barcelona	40'550'000
AC Milan	39'864'000
Real Madrid CF	38'434'000
Manchester United FC	36'427'579
FC Internazionale Milano	31'569'000
Arsenal FC	30'321'000
Bayer 04 Leverkusen	28'178'000
Manchester City FC	27'770'579
SSC Napoli	27'734'000
Olympique de Marseille	27'016'000
Olympiacos FC	25'632'393
BV Borussia Dortmund	25'361'000
Trabzonspor AS	23'092'222
Valencia CF	21'895'243
SL Benfica	21'857'000
Olympique Lyonnais	21'456'000
APOEL FC	20'162'000
LOSC Lille Métropole	19'683'000
FC Oțelul Galați	18'382'000
FC Zenit St. Petersburg	17'990'000
AFC Ajax	17'435'151
PFC CSKA Moskva	17'115'000
Villarreal CF	16'009'000
FC Basel 1893	15'810'000
KRC Genk	13'332'000
FC Porto	12'637'674
FC Viktoria Plzeň	12'534'502
Club Atlético de Madrid	10'607'916
FC Schalke 04	10'503'481
FC Shakhtar Donetsk	10'478'000
FC BATE Borisov	10'380'000
NK Dinamo Zagreb	10'306'000
Athletic Club de Bilbao	9'517'916
Beşiktaş JK	8'856'531
Hannover 96	8'431'481
FC Rubin Kazan	5'389'470
Udinese Calcio	5'236'551
FC Twente	4'659'522
Wisła Kraków SA	4'502'898
Sporting Clube de Portugal	4'319'383
FC København	3'844'560
Malmö FF	3'740'691
Maccabi Haifa FC	3'729'869
Stoke City FC	3'616'139
SK Sturm Graz	3'605'075
Odense BK	3'574'560
FC Zürich	3'472'515
PAOK FC	3'336'307
2000 - Contraction (1990)	2 000 001

(1/5)

UEFA COMPETITION(S)	FINAL ACHIEVEMENT
Champions League	Champion
Champions League	Finalist
Champions League	Semi-Finals
Champions League	Quarter-Finals
Champions League	Semi-Finals
UCL/UEL	UCL 3rd/UEL Round of 16
Champions League	Round of 16
Champions League	Round of 16
Champions League	Round of 16
UCL/UEL	UCL 3rd/UEL Round of 16
Champions League	Round of 16
Champions League	Quarter-Finals
UCL/UEL	UCL 3rd/UEL Round of 16
Champions League	Group Stage
UCL/UEL	UCL 3rd/UEL Round of 32
UCL/UEL	UCL 3rd/UEL Semi-Finals
Champions League	Quarter-Finals
Champions League	Round of 16
Champions League	Quarter-Finals
Champions League	Group Stage
Champions League	Group Stage
Champions League	Round of 16
UCL/UEL	UCL 3rd/UEL Round of 32
Champions League	Round of 16
Champions League	Group Stage
Champions League	Round of 16
Champions League	Group Stage
UCL/UEL	UCL 3rd/UEL Round of 32
UCL/UEL	UCL 3rd/UEL Round of 32
Europa League	Champion
Europa League	Quarter-Finals
Champions League	Group Stage
Champions League	Group Stage
Champions League	Group Stage
Europa League	Finalist
Europa League	Group Stage
Europa League	Quarter-Finals
Europa League	UCL PO/UEL Round of 32
Europa League	UCL PO/UEL Round of 16
Europa League	UCL PO/UEL Round of 16
UCL/UEL	UCL PO/UEL Round of 32
Europa League	Semi-Finals
UCL/UEL	UCL PO/UEL Group Stage
UCL/UEL	UCL PO/UEL Group Stage
UCL/UEL	UCL PO/UEL Group Stage
Europa League	Round of 32
UCL/UEL	UCL PO/UEL Group Stage
Europa League	UCL PO/UEL Group Stage
Europa League	UCL PO/UEL Group Stage



Round of 32

93

Europa League

UEFA CLUB COMPETITIONS 2011/12 DISTRIBUTION RANKING INCLUDING QUALIFYING PHASE PAYMENTS (2/5)

(all amounts in €)

TEAMS	TOTAL AMOUNT	UEFA COMPETITION(S)	FINAL ACHIEVEMENT
FC Lokomotiv Moskva	3'289'470	Europa League	Round of 32
Fulham FC	3'150'296	Europa League	Group Stage
FC Steaua București	3'136'783	Europa League	Round of 32
FC Metalist Kharkiv	3'017'944	Europa League	Round of 16
AEK Athens FC	2'964'317	Europa League	Group Stage
AZ Alkmaar	2'952'082	Europa League	Round of 16
Birmingham City FC	2'950'296	Europa League	Group Stage
Tottenham Hotspur FC	2'950'296	Europa League	Group Stage
S.S. Lazio	2'600'758	Europa League	Round of 32
R. Standard de Liège	2'580'964	UCL/UEL	Round of 16
PSV Eindhoven	2'558'522	Europa League	UEL Round of 16
Paris Saint-Germain FC	2'421'177	Europa League	Group Stage
KP Legia Warszawa	2'368'898	Europa League	Round of 32
Stade Rennais FC	2'231'177	Europa League	Group Stage
SC Braga	2'220'852	Europa League	Round of 32
RSC Anderlecht	2'164'418	Europa League	Round of 32
FC Vaslui	2'160'983	UCL/UEL	Group Stage
Celtic FC	2'001'152	Europa League	Group Stage
Club Brugge	1'974'418	Europa League	Round of 32
FC Red Bull Salzburg	1'921'688	Europa League	Round of 32
FC Rapid București	1'820'983	Europa League	Group Stage
AEK Larnaca FC	1'735'994	Europa League	Group Stage
FC Dynamo Kyiv	1'708'794	UCL/UEL	Group Stage
FK Austria Wien	1'635'075	Europa League	Group Stage
Shamrock Rovers FC	1'614'031	UCL/UEL	Group Stage
NK Maribor	1'557'969	UCL/UEL	Group Stage
ŠK Slovan Bratislava	1'536'923	UCL/UEL	Group Stage
FC Vorskla Poltava	1'478'794	Europa League	Group Stage
Hapoel Tel-Aviv FC	1'472'869	Europa League	Group Stage
Maccabi Tel-Aviv FC	1'339'869	Europa League	Group Stage
FC Zestafoni	550'000	UCL/UEL	Qualifying Phase
FK Ekranas	550'000	UCL/UEL	Qualifying Phase
FK Partizan	550'000	UCL/UEL	Qualifying Phase
HJK Helsinki	550'000	UCL/UEL	Qualifying Phase
PFC Litex Lovech	550'000	UCL/UEL	Qualifying Phase
Rosenborg BK	550'000	UCL/UEL	Qualifying Phase
F91 Dudelange	460'000	Champions League	Qualifying Phase
Valletta FC	460'000	Champions League	Qualifying Phase
Rangers FC	420'000	UCL/UEL	Qualifying Phase
Aalesunds FK	360'000	Europa League	Qualifying Phase
FC Dinamo Tbilisi	360'000	Europa League	Qualifying Phase
FC Spartak Trnava	360'000	Europa League	Qualifying Phase
FK Rabotnički	360'000	Europa League	Qualifying Phase
Bangor City FC	330'000	Champions League	Qualifying Phase
Breidablik	330'000	Champions League	Qualifying Phase
FC Dacia Chisinau	330'000	Champions League	Qualifying Phase
FC Flora Tallinn	330'000	Champions League	Qualifying Phase
FC Pyunik	330'000	Champions League	Qualifying Phase
FC Santa Coloma	330'000	Champions League	Qualifying Phase
FC Tobol Kostanay	330'000	Champions League	
10 TODOL NOSIALIAY	330 000	Unampions League	Qualifying Phase

UEFA CLUB COMPETITIONS 2011/12 DISTRIBUTION RANKING INCLUDING QUALIFYING PHASE PAYMENTS

TEAMS	TOTAL AMOUNT
FK Borac Banja Luka	330'000
FK Mogren	330'000
FK Skendija 79	330'000
HB Tórshavn	330'000
KS Skënderbeu	330'000
Linfield FC	330'000
Neftçi PFK	330'000
Skonto FC	330'000
SP Tre Fiori	330'000
Videoton FC	330'000
BK Häcken	270'000
CD Nacional	270'000
CS Gaz Metan Mediaş	270'000
FC Differdange 03	270'000
FC Thun	270'000
IF Elfsborg	270'000
KR Reykjavik	270'000
Metalurgi Rustavi	270'000
NK Olimpia Ljubljana	270'000
NK Varaždin	270'000
Paksi SE	270'000
Qarabag FK	270'000
Saint Patrick's Athletic FC	270'000
WKS Śląsk Wrocław	270'000
Panathinaikos FC	220'000
AC Omonia	180'000
AC Sparta Praha	180'000
ADO Den Haag	180'000
Anorthosis Famagusta	180'000
Bnei Yehuda Tel-Aviv FC	180'000
BSC Young Boys	180'000
Bursaspor Kulübü	180'000
FC Aktobe	180'000
FC Alania Vladikavkaz	180'000
FC Dinamo București	180'000
FC Honka Espoo	180'000
FC Irtysh Pavlodar	180'000
FC Karpaty Lviv	180'000
FC Midtjylland	180'000
FC Minsk	180'000
FC Shakhter Karagandy	180'000
FC Vaduz	180'000
FC Vorskla Poltava	180'000
Ferencvárosi TC	180'000
FK Crvena Zvezda	180'000
FK Jablonec	180'000
FK Rad	180'000
FK Sarajevo	180'000
FK Ventspils	180'000
FK Željezničar	180'000
,	

(3/5)

UEFA COMPETITION(S)	FINAL ACHIEVEMENT
Champions League	Qualifying Phase
Europa League	Qualifying Phase
Europa League	Qualifying Phase
Europa League	Qualifying Phase
Europa League	Qualifying Phase
Europa League	Qualifying Phase
Europa League	Qualifying Phase
Europa League	Qualifying Phase
Europa League	Qualifying Phase
Europa League	Qualifying Phase
Europa League	Qualifying Phase
Europa League	Qualifying Phase
Europa League	Qualifying Phase
Europa League	Qualifying Phase
Europa League	Qualifying Phase
UCL/UEL	Qualifying Phase
Europa League	Qualifying Phase Qualifying Phase
Europa League Europa League	Qualifying Phase
Europa League	Qualifying Phase
Europa League	Qualifying Phase
Europa League	Qualifying Phase
Europa League	Qualifying Phase
Europa League	Qualifying Phase
Europa League	Qualifying Phase
Europa League	Qualifying Phase
Europa League	Qualifying Phase
Europa League	Qualifying Phase
Europa League	Qualifying Phase
Luropa Loague	adali ying i nase



UEFA CLUB COMPETITIONS 2011/12 DISTRIBUTION RANKING INCLUDING QUALIFYING PHASE PAYMENTS (4/5)

(all amounts in €)

Bentom FC 18/000 Europa Lesgue Qualitying Phase Feart of Midohian FC 18/000 Europa Lesgue Qualitying Phase Stellinghorgs IF 18/000 Europa Lesgue Qualitying Phase St Flormutari 18/000 Europa Lesgue Qualitying Phase St Vitazria 18/000 Europa Lesgue Qualitying Phase QVW Wetterfo 18/000 Europa Lesgue Qualitying Phase ZVK Wetterfo 18/000 Europa Lesgue Qualitying Phase ZVR Split 18/000 Europa Lesgue Qualitying Phase ZVR Split 18/000 Europa Lesgue Qualitying Phase SVR Split 18/000 Europa Lesgue Qualitying Phase Virinis SC 18/000 Europa Lesgue Qualitying Phase SVR Rot 18/000 Europa Lesgue Qualitying Phase </th <th>TEAMS</th> <th>TOTAL AMOUNT</th> <th>UEFA COMPETITION(S)</th> <th>FINAL ACHIEVEMENT</th>	TEAMS	TOTAL AMOUNT	UEFA COMPETITION(S)	FINAL ACHIEVEMENT
Heart of Middothan FC180'000Europa LeagueQualitying PhaseHeangborgi FF180'000Europa LeagueQualitying PhaseSt Vitzaha180'000Europa LeagueQualitying PhaseSt Vitzaha180'000Europa LeagueQualitying PhaseVG Westorio180'000Europa LeagueQualitying PhaseVG Westorio180'000Europa LeagueQualitying PhaseVF Uckmonth Sofia180'000Europa LeagueQualitying PhaseVF Ned180'000Europa LeagueQualitying PhaseVF Ned90'000Europa LeagueQualitying PhaseActivarse Dogana90'000Europa LeagueQualitying PhaseActivarse TC90'000Europa LeagueQualitying PhaseConstarts90'000 <td>Gaziantepspor</td> <td>180'000</td> <td>Europa League</td> <td>Qualifying Phase</td>	Gaziantepspor	180'000	Europa League	Qualifying Phase
Helaingborgs IF 180'000 Europa League Qualitying Phase SF Romutari 180'000 Europa League Qualitying Phase SS Flormutari 180'000 Europa League Qualitying Phase VVC Westerio 180'000 Europa League Qualitying Phase Jumpaicox Votou FO 180'000 Europa League Qualitying Phase JUM Solits 180'000 Europa League Qualitying Phase SV Rid 180'000 Europa League Qualitying Phase SV Rid 180'000 Europa League Qualitying Phase SV Rid 180'000 Europa League Qualitying Phase Virial SC 180'000 Europa League Qualitying Phase Virial SC 180'000 Europa League Qualitying Phase SV Ridini SC 90'000 Europa League Qualitying Phase Strikinar FC 90'000 Europa League Qualitying Phase Strikinar FC 90'000 Europa League Qualitying Phase Strikinar FC 90'000 Europa League Qualitying P	Glentoran FC	180'000	Europa League	Qualifying Phase
Si Flamutari 180'000 Europa League Qualitying Phase Si Vitaria 180'000 Europa League Qualitying Phase Qiver Velocity 180'000 Europa League Qualitying Phase Dympiacos Volou FC 180'000 Europa League Qualitying Phase Miks Split 180'000 Europa League Qualitying Phase SV Hed 180'000 Europa League Qualitying Phase SV Hed 180'000 Europa League Qualitying Phase SV Hed 180'000 Europa League Qualitying Phase Mikerenga Foltball 180'000 Europa League Qualitying Phase Mikerenga Foltball 180'000 Europa League Qualitying Phase Mikeraga Foltball 180'000 Europa League Qualitying Phase Mikeraga Foltball 180'000 Europa League Qualitying Phase Mikrikara FC 90'000 Europa League Qualitying Phase Mikrikara FC 90'000 Europa League Qualitying Phase Shoma 90'000 Europa League	Heart of Midlothian FC	180'000	Europa League	Qualifying Phase
SV Naznia 180'000 Europa League Qualifying Phase VCV Visitario 180'000 Europa Laague Qualifying Phase VCV Visitario 180'000 Europa Laague Qualifying Phase PFC Lokomotiv Sofia 180'000 Europa League Qualifying Phase VINK Split 180'000 Europa League Qualifying Phase Vink Split 180'000 Europa Laagua Qualifying Phase Vink Solit 180'000 Europa Laagua Qualifying Phase Visitaria 180'000 Europa Leagua Qualifying Phase Visitaria SC 180'000 Europa League Qualifying Phase Visitaria SC 180'000 Europa League Qualifying Phase SV Mainz OS 90'000 Europa League Qualifying Phase SV Mainz OS 90'000 Europa League Qualifying Phase Strikinara FC 90'000 Europa League Qualifying Phase Vandout JFC 90'000 Europa League Qualifying Phase Vandout JFC 90'000 Europa League Qualifying Phase Vandout JFC 90'000 Europa Leagu	Helsingborgs IF	180'000	Europa League	Qualifying Phase
NC Westerio 180'000 Europa League Qualifying Phase Qympiacos Volu PC 180'000 Europa League Qualifying Phase RNK Split 180'000 Europa League Qualifying Phase SN Ried 180'000 Europa League Qualifying Phase SN Ried 180'000 Europa League Qualifying Phase Kirching Status PC 180'000 Europa League Qualifying Phase SV Mainz 05 90'000 Europa League Qualifying Phase SV Mainz 05 90'000 Europa League Qualifying Phase SV Nich Status 0 90'000 Europa League Qualifying Phase Status 0 90'000 Europa League Qualifying Phase Status 0 90'000 Europa League Qualifying Phase Coluronvile FC 90'000 Europa League <td>KS Flamurtari</td> <td>180'000</td> <td>Europa League</td> <td>Qualifying Phase</td>	KS Flamurtari	180'000	Europa League	Qualifying Phase
Dympiacos Volu PC 180'000 Europa League Qualifying Phase PFC Lakomativ Sofia 180'000 Europa League Qualifying Phase NK Spill 180'000 Europa League Qualifying Phase NK Spill 180'000 Europa League Qualifying Phase Vield 180'000 Europa League Qualifying Phase Vield 180'000 Europa League Qualifying Phase Vield 180'000 Europa League Qualifying Phase Vielderoga 180'000 Europa League Qualifying Phase Vielderoga 90'000 Europa League Qualifying Phase Sk Roma 90'000 Europa League Qualifying Phase	KS VIlaznia	180'000	Europa League	Qualifying Phase
FC Lokomotiv Sofia 160'000 Europa League Qualifying Phase NNK Split 180'000 Europa League Qualifying Phase VR Red 180'000 Europa League Qualifying Phase VR Nary ZOS 180'000 Europa League Qualifying Phase VR Nary ZOS 180'000 Europa League Qualifying Phase VR Nary ZOS 90'000 Europa League Qualifying Phase	KVC Westerlo	180'000	Europa League	Qualifying Phase
RNK Split 180'000 Europa League Qualifying Phase SV Ried 180'000 Europa League Qualifying Phase Ihe New Saints FC 180'000 Europa League Qualifying Phase Alleronga Fotball 180'000 Europa League Qualifying Phase Alleronga Fotball 180'000 Europa League Qualifying Phase SV Mainz OS 90'000 Europa League Qualifying Phase Alleronga Fotball 180'000 Europa League Qualifying Phase SV Namz OS 90'000 Europa League Qualifying Phase All-rotag Nama 90'000 Europa League Qualifying Phase Stricktars FC 90'000 Europa League Qualifying Phase Dinterville FC 90'000 Europa League Qualifying Phase Dundee United FC 90'000 Europa League Qualifying Phase Dundee United FC 90'000 Europa League Qualifying Phase Colaguava Daugavpils 90'000 Europa League Qualifying Phase Colaguava Daugavpils 90'000 Europa League Qualifying Phase Conde Colaguava	Olympiacos Volou FC	180'000	Europa League	Qualifying Phase
NK Spit180'000Europa LeagueQualifying PhaseSV Rind180'000Europa LeagueQualifying PhaseIhe New Saints FC180'000Europa LeagueQualifying Phasefromso IL180'000Europa LeagueQualifying PhaseAllerenga Fotball180'000Europa LeagueQualifying PhaseAlloria SC180'000Europa LeagueQualifying PhaseSV Marz DS90'000Europa LeagueQualifying PhaseSV Marz DS90'000Europa LeagueQualifying PhaseSV Inters-Dogana90'000Europa LeagueQualifying PhaseStricktara FC90'000Europa LeagueQualifying PhaseStricktara FC90'000Europa LeagueQualifying PhaseStricktara FC90'000Europa LeagueQualifying PhaseStronde VJF90'000Europa LeagueQualifying PhaseZintowlie FC90'000Europa LeagueQualifying PhaseZintowlie FC90'000Europa LeagueQualifying PhaseZintowlie FC90'000Europa LeagueQualifying PhaseZintowlie FC90'000Europa LeagueQualifying PhaseConder United FC90'000Europa LeagueQualifying PhaseConder United FC90'000Europa LeagueQualifying PhaseConder United FC90'000Europa LeagueQualifying PhaseConder United FC90'000Europa LeagueQualifying PhaseConder Sorta90'000Europa LeagueQualifying Phase	PFC Lokomotiv Sofia	180'000	Europa League	Qualifying Phase
SV Ried 180'000 Europa League Qualifying Phase Ihe New Saints FC 180'000 Europa League Qualifying Phase Iformae IL 180'000 Europa League Qualifying Phase Alderenga Fotball 180'000 Europa League Qualifying Phase Alderenga Fotball 180'000 Europa League Qualifying Phase SV Mainz 05 90'000 Europa League Qualifying Phase SV Mainz 05 90'000 Europa League Qualifying Phase SV Mainz 05 90'000 Europa League Qualifying Phase Sohemian FC 90'000 Europa League Qualifying Phase Sinentian FC 90'000 Europa League Qualifying Phase Sinentian FC 90'000 Europa League Qualifying Phase Sinentian FC 90'000 Europa League Qualifying Phase Dandee Inited FC 90'000 Europa League Qualifying Phase Chader FC 90'000 Europa League Qualifying Phase Condee United FC 90'000 Europa League Qualifying Phase Condee United FC 90'000 Europa League Qualifying Phase Colagava Daugavpils 90'000 Europa League Qualifying Phase <t< td=""><td>RNK Split</td><td>180'000</td><td></td><td></td></t<>	RNK Split	180'000		
The New Saints FC 180'000 Europa League Qualifying Phase Tromso IL 180'000 Europa League Qualifying Phase Valerenga Fotball 180'000 Europa League Qualifying Phase Yitchia SC 180'000 Europa League Qualifying Phase AC Juvenes-Dogana 90'000 Europa League Qualifying Phase SR Roma 90'000 Europa League Qualifying Phase Skirkara FC 90'000 Europa League Qualifying Phase Sirkirkara FC 90'000 Europa League Qualifying Phase Sirkirkara FC 90'000 Europa League Qualifying Phase Sirnohy IF 90'000 Europa League Qualifying Phase Zincaders FC 90'000 Europa League Qualifying Phase Zundee Undet FC 90'000 Europa League Qualifying Phase Zundee Undet FC 90'000 Europa League Qualifying Phase Colagras 90'000 Europa League Qualifying Phase Co Dipro Dhipropetrovsk 90'000 Europa League Qualifying Phase Co Sagra 90'000 Europa League Qualifying Phase Co Sagra 90'000 Europa League Qualifying Phase Co Sagra </td <td>SV Ried</td> <td>180'000</td> <td></td> <td></td>	SV Ried	180'000		
Fromso IL180'000Europa LeagueQualifying PhaseVålerenga Fotball180'000Europa LeagueQualifying PhaseVitoria SC180'000Europa LeagueQualifying PhaseSV Mainz O590'000Europa LeagueQualifying PhaseAC Juvones-Dogana90'000Europa LeagueQualifying PhaseSR Roma90'000Europa LeagueQualifying PhaseSirvinkran FC90'000Europa LeagueQualifying PhaseSohemian FC90'000Europa LeagueQualifying PhaseCrusaders FC90'000Europa LeagueQualifying PhaseCrusaders FC90'000Europa LeagueQualifying PhaseCrusaders FC90'000Europa LeagueQualifying PhaseSoha Esch90'000Europa LeagueQualifying PhaseSola Esch90'000Europa LeagueQualifying PhaseSolagava Daugavpils90'000Europa LeagueQualifying PhaseColagava Daugavpils90'000Europa LeagueQualifying PhaseColagava Daugavpils90'000Europa LeagueQualifying PhaseColared Tallinn90'000Europa LeagueQuali	The New Saints FC	180'000		
Välerenga Fotball 180'000 Europa League Qualifying Phase Vitoria SC 180'000 Europa League Qualifying Phase SV Mainz 05 90'000 Europa League Qualifying Phase & O. Juvenes-Dogana 90'000 Europa League Qualifying Phase AS Roma 90'000 Europa League Qualifying Phase Sondmin FC 90'000 Europa League Qualifying Phase Sondmin FC 90'000 Europa League Qualifying Phase Sinchus IF 90'000 Europa League Qualifying Phase Zincadurs FC 90'000 Europa League Qualifying Phase Zinsders FC 90'000 Europa League Qualifying Phase Zindee United FC 90'000 Europa League Qualifying Phase Conder FC 90'000 Europa League Qualifying Phase C Banants 90'000 Europa League Qualifying Phase C Dinoro Dinoropetrovsk 90'000 Europa League Qualifying Phase C Gagra 90'000 Europa League Qualifying Phase C Kopar 90'000 Europa League <td></td> <td></td> <td></td> <td></td>				
Artonia SC180'000Europa LeagueQualifying PhaseSV Mairz 0590'000Europa LeagueQualifying PhaseAC Juvenes-Dogana90'000Europa LeagueQualifying PhaseSR Roma90'000Europa LeagueQualifying PhaseBirkirkara FC90'000Europa LeagueQualifying PhaseBohemian FC90'000Europa LeagueQualifying PhaseBrendby IF90'000Europa LeagueQualifying PhaseDirkoville FC90'000Europa LeagueQualifying PhaseCrusaders FC90'000Europa LeagueQualifying PhaseSr Fola Esch90'000Europa LeagueQualifying PhaseDundee United FC90'000Europa LeagueQualifying PhaseC Banants90'000Europa LeagueQualifying PhaseC Banants90'000Europa LeagueQualifying PhaseC Gomal90'000Europa LeagueQualifying PhaseC Gomal90'000Europa LeagueQualifying PhaseC Gomal90'000Europa LeagueQualifying PhaseC Kopar90'000Europa LeagueQua				
SV Mairz 05 90'000 Europa League Qualifying Phase AC Juvenes-Dogana 90'000 Europa League Qualifying Phase SR Roma 90'000 Europa League Qualifying Phase SR Roma 90'000 Europa League Qualifying Phase Sahemian FC 90'000 Europa League Qualifying Phase Sahemian FC 90'000 Europa League Qualifying Phase Sahemian FC 90'000 Europa League Qualifying Phase Striktaras FC 90'000 Europa League Qualifying Phase Dundee United FC 90'000 Europa League Qualifying Phase Casaders FC 90'000 Europa League Qualifying Phase Casadard Sata 90'000 Europa League Qualifying Phase Casadard Sata 90'000 Europa League Qualifying Phase Co Bagana 90'000 Europa League Qualifying Phase Co Cagana 90'000 Europa League Qualifying Phase Co Cagana 90'000 Europa League Qualifying Phase Co Cagana 90'000 Europa League Q	-			
AC Juvenes-Dogana90'000Europa LeagueQualifying PhaseSR Roma90'000Europa LeagueQualifying PhaseSR Roma90'000Europa LeagueQualifying PhaseSR Roma FC90'000Europa LeagueQualifying PhaseSR Roma FC90'000Europa LeagueQualifying PhaseSR Roma FC90'000Europa LeagueQualifying PhaseChusders FC90'000Europa LeagueQualifying PhaseSR Fola Esch90'000Europa LeagueQualifying PhaseDundee United FC90'000Europa LeagueQualifying PhaseCB Sants90'000Europa LeagueQualifying PhaseCB Bants90'000Europa LeagueQualifying PhaseCD Durpo Dnipropetrovsk90'000Europa LeagueQualifying PhaseCG Comel90'000Europa LeagueQualifying PhaseCG Sara90'000Europa LeagueQualifying PhaseCG Comel90'000Europa LeagueQualifying PhaseCG Comel90'000Europa LeagueQualifying PhaseCG Comel90'000Europa LeagueQualifying PhaseCG Comel90'000Europa LeagueQualifying PhaseCG Chorpor90'000Europa Lea				
AS Roma 90'000 Europa League Qualifying Phase Birkirkara FC 90'000 Europa League Qualifying Phase Bohemian FC 90'000 Europa League Qualifying Phase Bohemian FC 90'000 Europa League Qualifying Phase Sinchtz IF 90'000 Europa League Qualifying Phase Crusaders FC 90'000 Europa League Qualifying Phase Schal Esch 90'000 Europa League Qualifying Phase Dundee United FC 90'000 Europa League Qualifying Phase ES/Streymur 90'000 Europa League Qualifying Phase FC Banants 90'000 Europa League Qualifying Phase FC Dalgava Daugavalis 90'000 Europa League Qualifying Phase FC Gara 90'000 Europa League Qualifying Phase FC Gara 90'000 Europa League Qualifying Phase FC Sopar 90'000 Europa League Qualifying Phase FC Gara 90'000 Europa League Qualifying Phase FC Sopar 90'000 Europa League Qualifyin				
Birkirkara FC90'000Europa LeagueQualifying PhaseBahemian FC90'000Europa LeagueQualifying PhaseBahemian FC90'000Europa LeagueQualifying PhaseCliftonville FC90'000Europa LeagueQualifying PhaseClistonville FC90'000Europa LeagueQualifying PhaseClustaders FC90'000Europa LeagueQualifying PhaseClostade United FC90'000Europa LeagueQualifying PhaseC Ganava Daugapilis90'000Europa LeagueQualifying PhaseC C Daigva Daugapilis90'000Europa LeagueQualifying PhaseC Gagra90'000Europa LeagueQualifying PhaseC Goreal90'000Europa LeagueQualifying PhaseC Goreal90'000Europa LeagueQualifying PhaseC C Koper90'000Europa LeagueQualifying PhaseC C Lovadia Tallinn90'000Europa LeagueQualifying PhaseC C Nordsjeeland90'000Europa LeagueQualifying PhaseC C Nordsjeeland90'000Europa LeagueQualifying PhaseC Shakhtyor Soligorsk90'000Europa LeagueQualifying PhaseC Shakhtyor Soligorsk90'000Europa League	-			
Bahemian FC90'000Europa LeagueQualifying PhaseBrendby IF90'000Europa LeagueQualifying PhaseDrusaders FC90'000Europa LeagueQualifying PhaseDrusaders FC90'000Europa LeagueQualifying PhaseDrusaders FC90'000Europa LeagueQualifying PhaseDrudee United FC90'000Europa LeagueQualifying PhaseDundee United FC90'000Europa LeagueQualifying PhaseEB/Streymur90'000Europa LeagueQualifying PhaseCO Bangava Daugavpils90'000Europa LeagueQualifying PhaseCO Dinpor Dipropetrovsk90'000Europa LeagueQualifying PhaseCG Gorel90'000Europa LeagueQualifying PhaseCG Koper90'000Europa LeagueQualifying PhaseCG Nordsjelland90'000Europa LeagueQualifying PhaseCG Shakhtyor Soligorsk90'000Europa LeagueQualifying PhaseCG Speritif90'000Europa LeagueQualifying PhaseCG Sheriff90'000Europa LeagueQualifying PhaseCG Sheriff90'000Europa LeagueQualifying PhaseCG				
Brendby IF90'000Europa LeagueQualifying PhaseCliftonville FC90'000Europa LeagueQualifying PhaseCS Fola Esch90'000Europa LeagueQualifying PhaseOundee United FC90'000Europa LeagueQualifying PhaseEB/Streymur90'000Europa LeagueQualifying PhaseFC Banants90'000Europa LeagueQualifying PhaseFC Banants90'000Europa LeagueQualifying PhaseFC Daugava Daugavpils90'000Europa LeagueQualifying PhaseFC Gagra90'000Europa LeagueQualifying PhaseFC Gagra90'000Europa LeagueQualifying PhaseFC Gornel90'000Europa LeagueQualifying PhaseFC Koper90'000Europa LeagueQualifying PhaseFC Koper90'000Europa LeagueQualifying PhaseFC Lusitans90'000Europa LeagueQualifying PhaseFC Mika90'000Europa LeagueQualifying PhaseFC Mika90'000Europa LeagueQualifying PhaseFC Nordsjælland90'000Europa LeagueQualifying PhaseFC Sochakthyor Soligorsk90'000Europa League <t< td=""><td></td><td></td><td></td><td></td></t<>				
Dittorvitle FC90'000Europa LeagueQualifying PhaseCrusaders FC90'000Europa LeagueQualifying Phase28 Fola Esch90'000Europa LeagueQualifying PhaseDundee United FC90'000Europa LeagueQualifying PhaseEB/Streymur90'000Europa LeagueQualifying PhaseC Banants90'000Europa LeagueQualifying PhaseC Banants90'000Europa LeagueQualifying PhaseC Daugava Daugavpils90'000Europa LeagueQualifying PhaseC Gagra90'000Europa LeagueQualifying PhaseC Gornel90'000Europa LeagueQualifying PhaseC Gornel90'000Europa LeagueQualifying PhaseC Cornel90'000Europa LeagueQualifying PhaseC C Levadia Tallinn90'000Europa LeagueQualifying PhaseC C Levadia Tallinn90'000Europa LeagueQualifying PhaseC C Nardia Tallinn90'000Europa LeagueQualifying PhaseC Mika90'000Europa LeagueQualifying PhaseC Sharkit Orhei90'000Europa LeagueQualifying PhaseC Sharkit Orhei90'000Europa LeagueQualifying PhaseC Sharkit Vor Soligorsk90'000Europa LeagueQualifying PhaseC Sharkit Vor Soligorsk90'000Europa LeagueQualifying PhaseC Sochaux-Montbéliard90'000Europa LeagueQualifying PhaseC Sochaux-Montbéliard90'000Europa Leagu				
Crusaders FC90'000Europa LeagueQualifying PhaseCS Fola Esch90'000Europa LeagueQualifying PhaseCS Fola Esch90'000Europa LeagueQualifying PhaseEB/Strymur90'000Europa LeagueQualifying PhaseCC Banants90'000Europa LeagueQualifying PhaseCC Daugavpils90'000Europa LeagueQualifying PhaseCC Daugavpils90'000Europa LeagueQualifying PhaseCC Gagra90'000Europa LeagueQualifying PhaseCC Gomel90'000Europa LeagueQualifying PhaseCC Koper90'000Europa LeagueQualifying PhaseCC Levadia Tallinn90'000Europa LeagueQualifying PhaseCC Lusitans90'000Europa LeagueQualifying PhaseCC Mika90'000Europa LeagueQualifying PhaseCC Mika90'000Europa LeagueQualifying PhaseCC Schaut90'000Europa LeagueQualifying PhaseCC Schaut90'000Europa LeagueQualifying PhaseCC Schaut90'000Europa LeagueQualifying PhaseCC Schaut90'000Europa LeagueQualifying PhaseCC Sheriff90'000Europa Leag	-			
Se Fola Esch90'000Europa LeagueQualifying PhaseDundee United FC90'000Europa LeagueQualifying PhaseEB/Streymur90'000Europa LeagueQualifying PhaseC6 Banants90'000Europa LeagueQualifying PhaseC7 Daugava Daugavplis90'000Europa LeagueQualifying PhaseC7 Dnipro Dnipropetrovsk90'000Europa LeagueQualifying PhaseC6 Garga90'000Europa LeagueQualifying PhaseC7 Gornel90'000Europa LeagueQualifying PhaseC6 Gornel90'000Europa LeagueQualifying PhaseC7 Cornel90'000Europa LeagueQualifying PhaseC6 Koper90'000Europa LeagueQualifying PhaseC7 Lusitans90'000Europa LeagueQualifying PhaseC7 Nordsjælland90'000Europa LeagueQualifying PhaseC6 Nordsjælland90'000Europa LeagueQualifying PhaseC7 Sochaux-Montbéliard90'000Europa LeagueQualifying PhaseC7 Sopartak Moskva				
Dundee United FC90'000Europa LeagueQualifying PhaseEB/Streymur90'000Europa LeagueQualifying PhaseFC Banants90'000Europa LeagueQualifying PhaseFC Daugava Daugavpils90'000Europa LeagueQualifying PhaseFC Daipro Dripropetrovsk90'000Europa LeagueQualifying PhaseFC Gagra90'000Europa LeagueQualifying PhaseFC Gagra90'000Europa LeagueQualifying PhaseFC Gornel90'000Europa LeagueQualifying PhaseFC Iskra-Stal90'000Europa LeagueQualifying PhaseFC Levadia Tallinn90'000Europa LeagueQualifying PhaseFC Nordsjælland90'000Europa LeagueQualifying PhaseFC Nordsjælland90'000Europa LeagueQualifying PhaseFC Nordsjælland90'000Europa LeagueQualifying PhaseFC Shakrtkyor Soligorsk90'000Europa LeagueQualifying PhaseFC Sochaux-Montbéliard90'000Europa LeagueQualifying PhaseFC Sochaux-Montbéliard90'000Europa LeagueQualifying PhaseFC Spartak Moskva90'000Europa LeagueQualifying PhaseFC Spartak Moskva90'000Europa LeagueQualifying PhaseFK Banga90'000Europa LeagueQualifying PhaseFK Mudaé Boleslav90'000Europa LeagueQualifying PhaseFK Mataga90'000Europa LeagueQualifying PhaseFK Mataf Boleslav90'000				
BE/Streymur90'000Europa LeagueQualifying PhaseFC Banants90'000Europa LeagueQualifying PhaseFC Daugava Daugavpils90'000Europa LeagueQualifying PhaseFC Dnipro Dnipropetrovsk90'000Europa LeagueQualifying PhaseFC Gagra90'000Europa LeagueQualifying PhaseFC Gomel90'000Europa LeagueQualifying PhaseFC Koper90'000Europa LeagueQualifying PhaseFC Koper90'000Europa LeagueQualifying PhaseFC Koper90'000Europa LeagueQualifying PhaseFC Levadia Tallinn90'000Europa LeagueQualifying PhaseFC Milsa90'000Europa LeagueQualifying PhaseFC Milsami Orhei90'000Europa LeagueQualifying PhaseFC Nordsjælland90'000Europa LeagueQualifying PhaseFC Sochaux-Montbéliard90'000Europa LeagueQualifying PhaseFC Sophav-Montbéliard90'000Europa LeagueQualifying PhaseFC Sophaux-Montbéliard90'000Europa LeagueQualifying PhaseFC Sopartak Moskva90'000Europa LeagueQualifying PhaseFC Sapartak Moskva90'000Europa LeagueQualifying PhaseFC Sopartak Moskva90'000Europa LeagueQualifying PhaseFC Sopartak Moskva90'000Europa LeagueQualifying PhaseFK Badga90'000Europa LeagueQualifying PhaseFK Badga90'000Europa Lea				
C Banants90'000Europa LeagueQualifying PhaseC Daugava Daugavpils90'000Europa LeagueQualifying PhaseC Dnipro Dnipropetrovsk90'000Europa LeagueQualifying PhaseC Gagra90'000Europa LeagueQualifying PhaseC Gomel90'000Europa LeagueQualifying PhaseC Gomel90'000Europa LeagueQualifying PhaseC Iskra-Stal90'000Europa LeagueQualifying PhaseC Levadia Tallinn90'000Europa LeagueQualifying PhaseC Lusitans90'000Europa LeagueQualifying PhaseC Mika90'000Europa LeagueQualifying PhaseC Nordsjælland90'000Europa LeagueQualifying PhaseC Shakhtyor Soligorsk90'000Europa LeagueQualifying PhaseC Sochaux-Montbéliard90'000Europa LeagueQualifying PhaseC Sopartak Moskva90'000Europa LeagueQualifying PhaseC Shakhtyor Soligorsk90'000Europa LeagueQualifying PhaseC Sopartak Moskva90'000Europa LeagueQualifying PhaseC Sopartak Moskva90'000 <td></td> <td></td> <td></td> <td></td>				
C Daugava Daugavpils90'000Europa LeagueQualifying PhaseC Dnipro Dnipropetrovsk90'000Europa LeagueQualifying PhaseC Gagra90'000Europa LeagueQualifying PhaseC Gomel90'000Europa LeagueQualifying PhaseC Gomel90'000Europa LeagueQualifying PhaseC Iskra-Stal90'000Europa LeagueQualifying PhaseC Levadia Tallinn90'000Europa LeagueQualifying PhaseC Levadia Tallinn90'000Europa LeagueQualifying PhaseC Mika90'000Europa LeagueQualifying PhaseC Mika90'000Europa LeagueQualifying PhaseC Nordsjælland90'000Europa LeagueQualifying PhaseC Shakhtyor Soligorsk90'000Europa LeagueQualifying PhaseC Sochaux-Montbéliard90'000Europa LeagueQualifying PhaseC Sochaux-Montbéliard90'000Europa LeagueQualifying PhaseC Sartak Moskva90'000Europa LeagueQualifying PhaseC Shakhtyor Soligorsk90'000Europa LeagueQualifying PhaseC Shatak Moskva90'000Europa LeagueQualifying PhaseC Shatak Moskva90'000Europa LeagueQualifying PhaseC Shatak Moskva90'000Europa LeagueQualifying PhaseC Shatak Moskva90'000Europa LeagueQualifying PhaseC K Banga90'000Europa LeagueQualifying PhaseC K Banga90'000Europa League				
CC Dnipro Dnipropetrovsk90'000Europa LeagueQualifying PhaseCC Gagra90'000Europa LeagueQualifying PhaseCC Gomel90'000Europa LeagueQualifying PhaseCC Iskra-Stal90'000Europa LeagueQualifying PhaseCC Koper90'000Europa LeagueQualifying PhaseCC Levadia Tallinn90'000Europa LeagueQualifying PhaseCC Lusitans90'000Europa LeagueQualifying PhaseCC Milsa90'000Europa LeagueQualifying PhaseCC Milsami Orhei90'000Europa LeagueQualifying PhaseCC Shakhtyor Soligorsk90'000Europa LeagueQualifying PhaseCC Sochaux-Montbéliard90'000Europa LeagueQualifying PhaseCC Sopartak Moskva90'000Europa LeagueQualifying PhaseCC Spartak Moskva90'000Europa LeagueQualifying PhaseCK Sagartak Moskva90'000Europa LeagueQualifying PhaseCK Spartak Moskva90'000Europa LeagueQualifying PhaseCK Shathtyor Soligorica90'000Europa LeagueQualifying PhaseCK Banga90'000Europa LeagueQualifying PhaseCK Shathtyor Soligorica90'000Europa LeagueQualifying PhaseCK Banga90'000Europa LeagueQualifying PhaseCK Banga90'000Europa LeagueQualifying PhaseCK Banga90'000Europa LeagueQualifying PhaseCK Budućnost Podgorica90'000 <t< td=""><td></td><td></td><td></td><td></td></t<>				
C Gagra90'000Europa LeagueQualifying PhaseC Gomel90'000Europa LeagueQualifying PhaseC Iskra-Stal90'000Europa LeagueQualifying PhaseC Koper90'000Europa LeagueQualifying PhaseC Levadia Tallinn90'000Europa LeagueQualifying PhaseC Levadia Tallinn90'000Europa LeagueQualifying PhaseC Lusitans90'000Europa LeagueQualifying PhaseC Milsa90'000Europa LeagueQualifying PhaseC Milsami Orhei90'000Europa LeagueQualifying PhaseC Shakhtyor Soligorsk90'000Europa LeagueQualifying PhaseC Sochaux-Montbéliard90'000Europa LeagueQualifying PhaseC Spartak Moskva90'000Europa LeagueQualifying PhaseC Spartak Moskva90'000Europa LeagueQualifying PhaseC Spartak Moskva90'000Europa LeagueQualifying PhaseC Spartak Moskva90'000Europa LeagueQualifying PhaseC Shatur, Montbéliard90'000Europa LeagueQualifying PhaseC Shatur, Montbéliard90'000Europa LeagueQualifying PhaseC Shatuk Moskva90'000Europa LeagueQualifying PhaseC Shatuk Moskva90'000Europa LeagueQualifying PhaseC Shatuk Moskva90'000Europa LeagueQualifying PhaseC Shatuk Moskva90'000Europa LeagueQualifying PhaseC Shatuk Moskva90'000Euro	· ·			
C Gomel90'000Europa LeagueQualifying PhaseC Iskra-Stal90'000Europa LeagueQualifying PhaseC Koper90'000Europa LeagueQualifying PhaseC Levadia Tallinn90'000Europa LeagueQualifying PhaseC Lusitans90'000Europa LeagueQualifying PhaseC Mika90'000Europa LeagueQualifying PhaseC Misa90'000Europa LeagueQualifying PhaseC Nordsjælland90'000Europa LeagueQualifying PhaseC S harhfyor Soligorsk90'000Europa LeagueQualifying PhaseC Sochaux-Montbéliard90'000Europa LeagueQualifying PhaseC Sochaux-Montbéliard90'000Europa LeagueQualifying PhaseC Shartak Moskva90'000Europa LeagueQualifying PhaseC Shartak Moskva90'000Europa LeagueQualifying PhaseC K Banga90'000Europa LeagueQualifying PhaseC K Banga90'000Europa LeagueQualifying PhaseC K Banga90'000Europa LeagueQualifying PhaseC K Metalurg Skopje90'000Europa LeagueQualifying PhaseC K Madá Boleslav90'000Europa League <t< td=""><td></td><td></td><td></td><td></td></t<>				
C Iskra-Stal90'000Europa LeagueQualifying PhaseC Koper90'000Europa LeagueQualifying PhaseC Levadia Tallinn90'000Europa LeagueQualifying PhaseC Lusitans90'000Europa LeagueQualifying PhaseC Mika90'000Europa LeagueQualifying PhaseC Misami Orhei90'000Europa LeagueQualifying PhaseC Nordsjælland90'000Europa LeagueQualifying PhaseC Shakhtyor Soligorsk90'000Europa LeagueQualifying PhaseC Sochaux-Montbéliard90'000Europa LeagueQualifying PhaseC Sopartak Moskva90'000Europa LeagueQualifying PhaseC Shakhtyor Soligorsk90'000Europa LeagueQualifying PhaseC Sopartak Moskva90'000Europa LeagueQualifying PhaseC Spartak Moskva90'000Europa LeagueQualifying PhaseC Shakhtyor Solgorica90'000Europa LeagueQualifying PhaseC Shaktant Moskva90'000Europa LeagueQualifying PhaseC Shatak Moskva90'000Europa LeagueQualifying PhaseC K Banga90'000Europa LeagueQualifying PhaseC K Matá Boleslav90'000Europa League				
C Koper90'000Europa LeagueQualifying PhaseC Levadia Tallinn90'000Europa LeagueQualifying PhaseC Lusitans90'000Europa LeagueQualifying PhaseC Lusitans90'000Europa LeagueQualifying PhaseC Mika90'000Europa LeagueQualifying PhaseC Misami Orhei90'000Europa LeagueQualifying PhaseC Nordsjælland90'000Europa LeagueQualifying PhaseC Shakhtyor Soligorsk90'000Europa LeagueQualifying PhaseC Sochaux-Montbéliard90'000Europa LeagueQualifying PhaseC Sochaux-Montbéliard90'000Europa LeagueQualifying PhaseC Spartak Moskva90'000Europa LeagueQualifying PhaseC Spartak Moskva90'000Europa LeagueQualifying PhaseC Shathtyor Soligorica90'000Europa LeagueQualifying PhaseC K Metalurg Skopje90'000Europa LeagueQualifying PhaseK Metalurg Skopie90'000Europa LeagueQualifying PhaseK Metalurg Skopie90'000Europa LeagueQualifying PhaseK Renova90'000Europa LeagueQualifying PhaseK Renova90'000 <td></td> <td></td> <td>1 0</td> <td></td>			1 0	
FC Levadia Tallinn90'000Europa LeagueQualifying PhaseFC Lusitans90'000Europa LeagueQualifying PhaseFC Mika90'000Europa LeagueQualifying PhaseFC Mika90'000Europa LeagueQualifying PhaseFC Milsami Orhei90'000Europa LeagueQualifying PhaseFC Nordsjælland90'000Europa LeagueQualifying PhaseFC Shakhtyor Soligorsk90'000Europa LeagueQualifying PhaseFC Schaux-Montbéliard90'000Europa LeagueQualifying PhaseFC Sochaux-Montbéliard90'000Europa LeagueQualifying PhaseFC Spartak Moskva90'000Europa LeagueQualifying PhaseFK Banga90'000Europa LeagueQualifying PhaseFK Banga90'000Europa LeagueQualifying PhaseFK Maldá Boleslav90'000Europa LeagueQualifying PhaseFK Rendar Pljevlja90'000Europa LeagueQualifying PhaseFK Rudar Pljevlja90'000Europa LeagueQualifying PhaseFK Rudar Pljevlja90'000Europa LeagueQualifying Phase				
C Lusitans90'000Europa LeagueQualifying PhaseC Mika90'000Europa LeagueQualifying PhaseC Mikami Orhei90'000Europa LeagueQualifying PhaseC Nordsjælland90'000Europa LeagueQualifying PhaseC Shakhtyor Soligorsk90'000Europa LeagueQualifying PhaseC Sheriff90'000Europa LeagueQualifying PhaseC Sheriff90'000Europa LeagueQualifying PhaseC Sheriff90'000Europa LeagueQualifying PhaseC Sochaux-Montbéliard90'000Europa LeagueQualifying PhaseC Spartak Moskva90'000Europa LeagueQualifying PhaseC Spartak Moskva90'000Europa LeagueQualifying PhaseH Hafnarfjördur90'000Europa LeagueQualifying PhaseK Banga90'000Europa LeagueQualifying PhaseK Budućnost Podgorica90'000Europa LeagueQualifying PhaseK Metalurg Skopje90'000Europa LeagueQualifying PhaseK Metalurg Skopje90'000Europa LeagueQualifying PhaseK Renova90'000Europa LeagueQualifying PhaseK Rudar Pljevlja90'000Europa LeagueQualifying Phase				
FC Mika90'000Europa LeagueQualifying PhaseFC Milsami Orhei90'000Europa LeagueQualifying PhaseFC Nordsjælland90'000Europa LeagueQualifying PhaseFC Shakhtyor Soligorsk90'000Europa LeagueQualifying PhaseFC Shakhtyor Soligorsk90'000Europa LeagueQualifying PhaseFC Shartiff90'000Europa LeagueQualifying PhaseFC Sochaux-Montbéliard90'000Europa LeagueQualifying PhaseFC Spartak Moskva90'000Europa LeagueQualifying PhaseFC Spartak Moskva90'000Europa LeagueQualifying PhaseFK Banga90'000Europa LeagueQualifying PhaseFK Budućnost Podgorica90'000Europa LeagueQualifying PhaseFK Metalurg Skopje90'000Europa LeagueQualifying PhaseFK Metalurg Skopje90'000Europa LeagueQualifying PhaseFK Renova90'000Europa LeagueQualifying PhaseFK Renova90'000Europa LeagueQualifying PhaseFK Rudar Pljevlja90'000Europa LeagueQualifying PhaseFK Rudar Pljevlja90'000Europa LeagueQualifying Phase				
C Milsami Orhei90'000Europa LeagueQualifying PhaseC Nordsjælland90'000Europa LeagueQualifying PhaseC Shakhtyor Soligorsk90'000Europa LeagueQualifying PhaseC Shakhtyor Soligorsk90'000Europa LeagueQualifying PhaseC Sheriff90'000Europa LeagueQualifying PhaseC Sochaux-Montbéliard90'000Europa LeagueQualifying PhaseC Spartak Moskva90'000Europa LeagueQualifying PhaseC Spartak Moskva90'000Europa LeagueQualifying PhaseC Spartak Moskva90'000Europa LeagueQualifying PhaseC Shathtyor Solgorica90'000Europa LeagueQualifying PhaseK Metalurg Skopje90'000Europa LeagueQualifying PhaseK Metalurg Skopje90'000Europa LeagueQualifying PhaseK Renova90'000Europa LeagueQualifying PhaseK Rudar Pijevlja90'000Europa LeagueQualifying Phase	FC Lusitans	90'000		Qualifying Phase
FC Nordsjælland90'000Europa LeagueQualifying PhaseFC Shakhtyor Soligorsk90'000Europa LeagueQualifying PhaseFC Shakhtyor Soligorsk90'000Europa LeagueQualifying PhaseFC Shariff90'000Europa LeagueQualifying PhaseFC Sochaux-Montbéliard90'000Europa LeagueQualifying PhaseFC Spartak Moskva90'000Europa LeagueQualifying PhaseFC Spartak Moskva90'000Europa LeagueQualifying PhaseFK Banga90'000Europa LeagueQualifying PhaseFK Banga90'000Europa LeagueQualifying PhaseFK Budućnost Podgorica90'000Europa LeagueQualifying PhaseFK Metalurg Skopje90'000Europa LeagueQualifying PhaseFK Mladá Boleslav90'000Europa LeagueQualifying PhaseFK Renova90'000Europa LeagueQualifying PhaseFK Renova90'000Europa LeagueQualifying PhaseFK Renova90'000Europa LeagueQualifying PhaseFK Rudar Pljevlja90'000Europa LeagueQualifying Phase	FC Mika	90'000	Europa League	Qualifying Phase
C Shakhtyor Soligorsk90'000Europa LeagueQualifying PhaseC Sheriff90'000Europa LeagueQualifying PhaseC Sochaux-Montbéliard90'000Europa LeagueQualifying PhaseC Spartak Moskva90'000Europa LeagueQualifying PhaseC Spartak Moskva90'000Europa LeagueQualifying PhaseH Hafnarfjördur90'000Europa LeagueQualifying PhaseK Banga90'000Europa LeagueQualifying PhaseK Metalurg Skopje90'000Europa LeagueQualifying PhaseK Mladá Boleslav90'000Europa LeagueQualifying PhaseK Renova90'000Europa LeagueQualifying PhaseK Renova90'000	-C Milsami Orhei	90'000	Europa League	Qualifying Phase
FC Sheriff90'000Europa LeagueQualifying PhaseFC Sochaux-Montbéliard90'000Europa LeagueQualifying PhaseFC Spartak Moskva90'000Europa LeagueQualifying PhaseFC Spartak Moskva90'000Europa LeagueQualifying PhaseFH Hafnarfjördur90'000Europa LeagueQualifying PhaseFK Banga90'000Europa LeagueQualifying PhaseFK Budućnost Podgorica90'000Europa LeagueQualifying PhaseFK Metalurg Skopje90'000Europa LeagueQualifying PhaseFK Mladá Boleslav90'000Europa LeagueQualifying PhaseFK Renova90'000Europa LeagueQualifying PhaseFK Ren	-C Nordsjælland	90'000	Europa League	Qualifying Phase
C Sochaux-Montbéliard90'000Europa LeagueQualifying PhaseC Spartak Moskva90'000Europa LeagueQualifying PhaseC Spartak Moskva90'000Europa LeagueQualifying PhaseH Hafnarfjördur90'000Europa LeagueQualifying PhaseK Banga90'000Europa LeagueQualifying PhaseK Budućnost Podgorica90'000Europa LeagueQualifying PhaseK Metalurg Skopje90'000Europa LeagueQualifying PhaseK Mladá Boleslav90'000Europa LeagueQualifying PhaseK Renova90'000Europa LeagueQualifying PhaseK Renova90'000<	C Shakhtyor Soligorsk	90'000	Europa League	Qualifying Phase
C Spartak Moskva90'000Europa LeagueQualifying PhaseFH Hafnarfjördur90'000Europa LeagueQualifying PhaseFK Banga90'000Europa LeagueQualifying PhaseFK Budućnost Podgorica90'000Europa LeagueQualifying PhaseFK Metalurg Skopje90'000Europa LeagueQualifying PhaseFK Mladá Boleslav90'000Europa LeagueQualifying PhaseFK Renova90'000Europa LeagueQualifying PhaseFK Renova90'000Europa LeagueQualifying PhaseFK Rudar Pljevlja90'000Europa LeagueQualifying Phase	-C Sheriff	90'000	Europa League	Qualifying Phase
FH Hafnarfjördur90'000Europa LeagueQualifying PhaseFK Banga90'000Europa LeagueQualifying PhaseFK Budućnost Podgorica90'000Europa LeagueQualifying PhaseFK Metalurg Skopje90'000Europa LeagueQualifying PhaseFK Mladá Boleslav90'000Europa LeagueQualifying PhaseFK Renova90'000Europa LeagueQualifying Phase	C Sochaux-Montbéliard	90'000	Europa League	Qualifying Phase
FK Banga90'000Europa LeagueQualifying PhaseFK Budućnost Podgorica90'000Europa LeagueQualifying PhaseFK Metalurg Skopje90'000Europa LeagueQualifying PhaseFK Mladá Boleslav90'000Europa LeagueQualifying PhaseFK Renova90'000Europa LeagueQualifying PhaseFK Rudar Pljevlja90'000Europa LeagueQualifying Phase	C Spartak Moskva	90'000	Europa League	Qualifying Phase
FK Budućnost Podgorica90'000Europa LeagueQualifying PhaseFK Metalurg Skopje90'000Europa LeagueQualifying PhaseFK Mladá Boleslav90'000Europa LeagueQualifying PhaseFK Renova90'000Europa LeagueQualifying PhaseFK Rudar Pljevlja90'000Europa LeagueQualifying Phase	FH Hafnarfjördur	90'000	Europa League	Qualifying Phase
FK Metalurg Skopje90'000Europa LeagueQualifying PhaseFK Mladá Boleslav90'000Europa LeagueQualifying PhaseFK Renova90'000Europa LeagueQualifying PhaseFK Rudar Pijevlja90'000Europa LeagueQualifying Phase	FK Banga	90'000	Europa League	Qualifying Phase
FK Mladá Boleslav90'000Europa LeagueQualifying PhaseFK Renova90'000Europa LeagueQualifying PhaseFK Rudar Pljevlja90'000Europa LeagueQualifying Phase	FK Budućnost Podgorica	90'000	Europa League	Qualifying Phase
FK Renova90'000Europa LeagueQualifying PhaseFK Rudar Pljevlja90'000Europa LeagueQualifying Phase	FK Metalurg Skopje	90'000	Europa League	Qualifying Phase
FK Rudar Pljevlja 90'000 Europa League Qualifying Phase	FK Mladá Boleslav	90'000	Europa League	Qualifying Phase
FK Rudar Pljevlja 90'000 Europa League Qualifying Phase	FK Renova	90'000		
	FK Rudar Pljevlja			
	FK Senica	90'000	Europa League	Qualifying Phase

UEFA CLUB COMPETITIONS 2011/12 DISTRIBUTION RANKING INCLUDING QUALIFYING PHASE PAYMENTS

TEAMS	TOTAL AMOUNT
FK Sūduva	90'000
FK Tauras	90'000
FK Vojvodina	90'000
FK Zeta	90'000
Floriana FC	90'000
HNK Hajduk Split	90'000
ÍBV Vestmannaeyjar	90'000
ÍF Fuglafjørdur	90'000
Jagiellonia Białystok	90'000
JK Nõmme Kalju	90'000
JK Trans Narva	90'000
Kecskeméti TE	90'000
KF Tirana	90'000
KuPS Kuopio	90'000
Llanelli AFC	90'000
MŠK Žilina	90'000
Neath FC	90'000
NK Domžale	90'000
NK Široki Brijeg	90'000
NSÍ Runavík	90'000
Olimpik-Şüvälan PFK	90'000
Örebro SK	90'000
PFC CSKA Sofia	90'000
PFC Levski Sofia	90'000
Sevilla FC	90'000
SK Liepājas Metalurgs	90'000
Sligo Rovers FC	90'000
SP Tre Penne	90'000
Strømsgodset TF	90'000
TPS Turku	90'000
UE Sant Julià	90'000
UE Santa Coloma	90'000
Ulisses FC	90'000
UN Käerjéng 97	90'000
US Città di Palermo	90'000
Khäzär Länkäran FK	90'000

The content of the tables above is mainly based on information received by UEFA. ECA cannot guarantee 100% accuracy of the content, in particular with regard to the amounts mentioned. For this reason, neither ECA nor UEFA can be held liable for the content of these tables.

Legend

UCL: UEFA Champions League UEL: UEFA Europa League UCL 3rd: Third place in the UCL Group Stage PO: Play-Offs (5/5)

UEFA COMPETITION(S)	FINAL ACHIEVEMENT
Europa League	Qualifying Phase



UEFA CHAMPIONS LEAGUE 2011/12 CLUB SHARE DISTRIBUTION

	TEAMS	PARTICIPATION BONUS	MATCH BONUS	PERFORMANCE BONUS	MARKET-POOL 100%	ROUND OF 16	QUARTER-FINALS	SEMI-FINALS	FINAL	TOTAL		
-	FC Bayern München	3'900'000	3'300'000	3'600'000	14'830'000	3'000'000	3'300'000	4'200'000	5'600'000	41'730'000		
ΡA	SSC Napoli	3'900'000	3'300'000	3'200'000	14'334'000	3'000'000		1200 000	0.000.000	27'734'000		
GROUP	Manchester City FC	3'900'000	3'300'000	2'800'000	16'525'000	0000000				26'525'000	8	
GR	Villarreal CF	3'900'000	3'300'000	-	6'709'000					13'909'000	9	
-					0.000000						9	
ш	FC Internazionale Milano	3'900'000	3'300'000	2'800'000	18'569'000	3'000'000				31'569'000	() ()	
	PFC CSKA Moskva	3'900'000	3'300'000	2'400'000	4'515'000	3'000'000				17'115'000	6 g	
ğ	Trabzonspor AS	3'900'000	3'300'000	2'400'000	12'858'000					22'458'000	0	
GROUP	LOSC Lille Métropole	3'900'000	3'300'000	2'000'000	10'483'000					19'683'000	5	
											~	
υ	SL Benfica	3'900'000	3'300'000	3'600'000	2'657'000	3'000'000	3'300'000			19'757'000	() () () () () () () () () ()	
	FC Basel1893	3'900'000	3'300'000	3'200'000	2'410'000	3'000'000				15'810'000		
ğ	Manchester United FC	3'900'000	3'300'000	2'800'000	25'182'000					35'182'000		
GROUP	FC Otelul Galati	3'900'000	3'300'000	-	11'182'000					18'382'000	<u> </u>	
											-	
۵	Real Madrid CF	3'900'000	3'300'000	4'800'000	15'934'000	3'000'000	3'300'000	4'200'000		38'434'000		
GROUP	Olympique Lyonnais	3'900'000	3'300'000	2'400'000	6'756'000	3'000'000				19'356'000	••	
õ	AFC Ajax	3'900'000	3'300'000	2'400'000	7'604'000					17'204'000	e .	
5	NK Dinamo Zagreb	3'900'000	3'300'000	-	1'006'000					8'206'000		
											~	
ш	Chelsea FC	3'900'000	3'300'000	3'200'000	30'035'000	3'000'000	3'300'000	4'200'000	9'000'000	59'935'000		
₽ D	Bayer 04 Leverkusen	3'900'000	3'300'000	2'800'000	15'178'000	3'000'000				28'178'000		
GROUP	Valencia CF	3'900'000	3'300'000	2'400'000	9'225'000					18'825'000		
G	KRC Genk	3'900'000	3'300'000	1'200'000	2'832'000					11'232'000		
											-	
ш	Arsenal FC	3'900'000	3'300'000	3'200'000	14'821'000	3'000'000				28'221'000	.	
Р Д	Olympique de Marseille	3'900'000	3'300'000	2'800'000	10'716'000	3'000'000	3'300'000			27'016'000		
GROUP	Olympiacos FC	3'900'000	3'300'000	2'400'000	14'844'000					24'444'000		
G	Borussia Dortmund	3'900'000	3'300'000	1'200'000	16'961'000					25'361'000		
G	APOEL FC	3'900'000	3'300'000	2'800'000	1'762'000	3'000'000	3'300'000			18'062'000		
GROUP	FC Zenit St. Petersburg	3'900'000	3'300'000	2'800'000	4'990'000	3'000'000				17'990'000		
В С	FC Porto	3'900'000	3'300'000	2'400'000	2'794'000					12'394'000		
G	FC Shakhtar Donetsk	3'900'000	3'300'000	1'600'000	1'678'000					10'478'000		
I	FC Barcelona	3'900'000	3'300'000	4'400'000	18'450'000	3'000'000	3'300'000	4'200'000		40'550'000	99 () () () () () () () () () (
Ū D	AC Milan	3'900'000	3'300'000	2'800'000	23'564'000	3'000'000	3'300'000			39'864'000		
GROUP	FC Viktoria Plzen	3'900'000	3'300'000	1'600'000	1'416'000					10'216'000		
Q	FC BATE Borisov	3'900'000	3'300'000	800'000	280'000					8'280'000	9	
	TOTAL 32 CLUBS	124'800'000	105'600'000	76'800'000	341'100'000	48'000'000	26'400'000	16'800'000	14'600'000	754'100'000		

UEFA EUROPA LEAGUE 2011/12 CLUB SHARE DISTRIBUTION

(1/2)

TEAMS	PARTICIPATION BONUS	MATCH BONUS	PERFORMANCE BONUS	MARKET-POOL 100%	ROUND OF 32		ROUND OF 16	QUARTER- FINALS	SEMI- FINALS	FINAL	TOTAL			
FC Rubin Kazan	640'000	360'000	560'000	1'529'470	200'000						3'289'470	••		
PAOK FC	640'000	360'000	630'000	1'416'307	200'000						3'246'307			
Tottenham Hotspur FC	640'000	360'000	490'000	1'460'296							2'950'296			
Shamrock Rovers FC	640'000	360'000	-	154'031							1'154'031			
FC Vorskla Poltava	640'000	360'000	140'000	158'794							1'298'794	•		
Hannover96	640'000	360'000	560'000	5'971'481	200'000	;	300'000	400'000			8'431'481		•	
R. Standard de Lège	640'000	360'000	700'000	250'964	200'000	;	300'000				2'450'964	••	~	
FC Kobenhavn	640'000	360'000	280'000	264'560							1'544'560			
KP Legia Warsawa	640'000	360'000	420'000	658'898	200'000						2'278'898			
Hapoel Tel-Aviv FC	640'000	360'000	350'000	32'869							1'382'869			
FC Rapid Bucuresti	640'000	360'000	140'000	680'983							1'820'983			
PSV Eindhoven	640'000	360'000	770'000	288'522	200'000	ţ	300'000				2'558'522			
FC Vaslui	640'000	360'000	350'000	680'983							2'030'983			
FC Zürich	640'000	360'000	280'000	92'515							1'372'515			
Sporting Clube de Portugal	640'000	360'000	560'000	1'159'383	200'000	;	300'000	400'000	700'000		4'319'383	•		
S.S. Lazio	640'000	360'000	490'000	910'758	200'000						2'600'758	9		
Maccabi Tel-Aviv FC	640'000	360'000	140'000	19'869							1'159'869			
FC Dynamo Kyiv	640'000	360'000	420'000	158'794							1'578'794	6.0		
Stoke City FC	640'000	360'000	560'000	1'766'139	200'000						3'526'139			
Besiktas JK	640'000	360'000	560'000	6'796'531	200'000	;	300'000				8'856'531	~	• •	
FC Salzburg	640'000	360'000	490'000	51'688	200'000						1'741'688	<u>.</u>		
SK Slovan Bratislava	640'000	360'000	70'000	6'923							1'076'923			
Athletic Club	640'000	360'000	630'000	4'287'916	200'000		300'000	400'000	700'000	2'000'000	9'517'916	100 M	• •	
Paris Saint-Germain FC	640'000	360'000	490'000	931'177							2'421'177	• • •	~	
FC Metalist Kharkiv	640'000	360'000	700'000	417'944	200'000		300'000	400'000			3'017'944	•		
AZ Alkmaar	640'000	360'000	490'000	472'082	200'000		300'000	400'000			2'862'082			
Malmö FF	640'000	360'000	70'000	240'691							1'310'691			
FK Austria Wien	640'000	360'000	420'000	35'075							1'455'075	8		
SC Braga	640'000	360'000	560'000	460'852	200'000						2'220'852	••		
Club Brugge	640'000	360'000	560'000	124'418	200'000						1'884'418			
NK Maribor	640'000	360'000	70'000	27'969							1'097'969	0		
Birmingham City FC	640'000	360'000	490'000	1'460'296							2'950'296			

UEFA EUROPA LEAGUE 2011/12 CLUB SHARE DISTRIBUTION

(2/2)

TEAMS	PARTICIPATION BONUS	MATCH BONUS	PERFORMANCE BONUS	MARKET-POOL 100%	ROUND OF 32	ROUND OF 16	QUARTER- FINALS	SEMI- FINALS	FINAL	TOTAL		
Celtic FC	640'000	360'000	350'000	651'152						2'001'152	<u>.</u>	
Udinese Clacio	640'000	360'000	490'000	1'146'551	200'000	300'000				3'136'551		
Stade Rennais FC	640'000	360'000	210'000	931'177						2'141'177	9	
Club Atlético de Madrid	640'000	360'000	630'000	4'287'916	200'000	300'000	400'000	700'000	3'000'000	10'517'916	~	
FC Schalke 04	640'000	360'000	700'000	7'903'481	200'000	300'000	400'000			10'503'481		
Maccabi Haifa FC	640'000	360'000	280'000	19'869						1'299'869	• •	
AEK Larnaca FC	640'000	360'000	280'000	275'994						1'555'994	0	
FC Steaua Bucuresti	640'000	360'000	420'000	1'516'783	200'000					3'136'783	• • • •	
FC Twente	640'000	360'000	630'000	429'522	200'000	300'000				2'559'522		
Wisla Krakow	640'000	360'000	420'000	452'898	200'000					2'072'898		
Odense BK	640'000	360'000	210'000	264'560						1'474'560	E	
Fulham FC	640'000	360'000	420'000	1'460'296						2'880'296		
AEK Athens FC	640'000	360'000	140'000	1'824'317						2'964'317	••	
SK Sturm Graz	640'000	360'000	140'000	35'075						1'175'075		
C Lokomotiv Moskva	640'000	360'000	560'000	1'529'470	200'000					3'289'470	••	
RSC Anderlecht	640'000	360'000	840'000	124'418	200'000					2'164'418	9	
Manchester United FC				745'579	200'000	300'000				1'245'579		
Manchester City FC				745'579	200'000	300'000				1'245'579		
AFC Ajax				31'151	200'000					231'151		
Valencia C.F.				1'470'243	200'000	300'000	400'000	700'000		3'070'243		
Olympiacos FC				688'393	200'000	300'000				1'188'393		
FC Viktoria Plzen				18'502	200'000					218'502		
Trabzonspor AS				434'222	200'000					634'222		•
C Porto				43'674	200'000					243'674	•••	
TOTAL	30'720'000	17'280'000	20'160'000	60'000'000	6'400'000	4'800'000	3'200'000	2'800'000	5'000'000	150'360'000		

102

(all amounts in €)



2011/12 UEFA CHAMPIONS LEAGUE SOLIDARITY PAYMENTS FOR CLUB YOUTH DEVELOPMENT

(all amounts in \in)

Associations with clubs in the UEFA Champions League group stage

COUNTRY		PLAY-OFFS	TOTAL
England	14'084'729	152'630	14'237'359
Italy	9'187'868	152'630	9'340'498
Spain	8'187'209	152'630	8'339'839
Germany	7'642'305	152'630	7'794'935
France	4'548'449	152'630	4'701'079
Greece	2'415'226		2'415'226
Turkey	2'092'286		2'092'286
Romania	1'819'379		1'819'379
Russia	1'546'472	152'630	1'699'102
Netherlands	1'237'178	152'630	1'389'808
Portugal	886'947	152'630	1'039'577
Belarus	550'000	152'630	702'630
Belgium	550'000	152'630	702'630
Croatia	550'000	152'630	702'630
Cyprus	550'000	152'630	702'630
Czech Republic	550'000	152'630	702'630
Switzerland	550'000	152'630	702'630
Ukraine	550'000		550'000
TOTAL	57'498'048	2'136'820	59'634'868

2011/12 UEFA CHAMPIONS LEAGUE SOLIDARITY PAYMENTS FOR CLUB YOUTH DEVELOPMENT

Associations without clubs in the UEFA Champions League group stage

COUNTRY		PLAY-OFFS	TOTAL
Poland	455'247	152'630	607'877
Denmark	394'035	152'630	546'665
Sweden	335'372	152'630	488'002
Austria	289'199	152'630	441'829
Israel	280'668	152'630	433'298
Scotland	411'298		411'298
Republic of Ireland	320'975		320'975
Norway	316'692		316'692
Bulgaria	296'587		296'587
Hungary	292'101		292'101
Albania	282'867		282'867
Serbia	281'548		281'548
Malta	274'951		274'951
Slovenia	266'948		266'948
Iceland	266'623		266'623
Finland	266'156		266'156
Bosnia-Herzegovina	265'189		265'189
FYROM	264'486		264'486
Slovakia	264'353		264'353
Kazakhstan	262'991		262'991
Montenegro	262'990		262'990
Georgia	262'858		262'858
Azerbaijan	262'639		262'639
Armenia	261'671		261'671
Luxembourg	260'528		260'528
Estonia	260'290		260'290
Latvia	260'290		260'290
Lithuania	260'290		260'290
Moldova	260'158		260'158
Andorra	260'000		260'000
Faroe Islands	260'000		260'000
Liechtenstein	260'000		260'000
Northern Ireland	260'000		260'000
San Marino	260'000		260'000
Wales	260'000		260'000

TOTAL

(all amounts in €)

10'000'000

763'150

10'763'150

APPENDIX

.

ECA PLAYER RELEASE ANALYSIS

In 2012, two continental championships took place, namely the CAF African Cup of Nations and the UEFA EURO 2012[™]. According to the FIFA Regulations on the Status and Transfer of Players, clubs have to release their players to play in the final competition organised by FIFA, or a confederation, which is held in a period fixed in the international match calendar.

Traditionally, ECA has undertaken research studies showing the overall situation of players released by clubs for each competition with a focus on players registered with European clubs. The full research studies are available for download on the ECA website www.ecaeurope.com

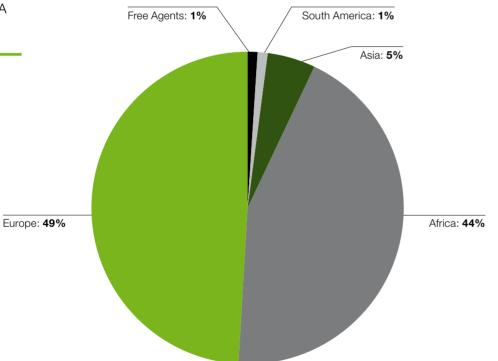
CAF African Cup of Nations

21st of January to 12th of February 2012, Equatorial Guinea & Gabon

Key Facts & Figures

- **120 European clubs** have released players for the African Cup of Nations
- 49% of the players participating in the competition (179 out of 368) played in one of the European National Championships
- 30.4% (112) of the players played in France, Spain, Germany, England or Italy
- 22 players out of 23 (95.6%) of the National Team of Côte d'Ivoire were registered with a club in Europe
- 7 French clubs have released 4 players each, including ECA Members FC Girondins de Bordeaux (FRA) and Olympique de Marseille (FRA)

Club origin of the players released to the CAF African Cup of Nations 2012 in Equatorial Guinea and Gabon



UEFA EURO 2012™

8th of June to 1st of July 2012, Poland & Ukraine

Key Facts & Figures

- FC Bayern München released the highest number of players for the tournament, namely 12
- 58,2% of the UEFA EURO 2012[™] players (214 players) were registered with clubs from Germany, England, Italy, Spain or France
- 22 English clubs released 79 players in total
- All the English players were registered with a club from their home country
- None of the Irish players were registered with a club from the Irish National Championship

Most represented clubs at UEFA EURO 2012™

CLI	UB	PLAY
1	FC Bayern München, Germany	12
2	Real Madrid CF, Spain	1
3	FC Dynamo Kyiv, Ukraine	1(
4	Liverpool FC, England	g
5	Manchester City FC, England	8
	BV Borussia Dortmund, Germany	8
	FC Zenit St. Petersburg, Russia	8
	FC Barcelona, Spain	8
	FC Shakhtar Donetsk, Ukraine	8
10	Arsenal FC, England	7
	Chelsea FC, England	7
	Manchester United FC, England	7
	Juventus, Italy	7
	PFC CSKA Moskva, Russia	7

• 134 clubs in total released one or more players to the UEFA EURO 2012[™], of which 132 are European clubs

• 99% of the UEFA Euro 2012[™] players (366 out of 368) played in one of the European National Championships

ERS

Most represented National Championships at UEFA EURO 2012™

NAT	IONAL CHAMPIONSHIP	PLAYERS
1	England	79
2	Germany	46
З	Spain	33
4	Italy	31
5	Russia	29
6	Ukraine	28
7	France	25
8	Greece	17
9	Netherlands	16
10	Portugal	12
11	Turkey	9
12	Denmark	8
	Czech Republic	8
14	Poland	6
15	Croatia	5
16	Scotland	4
17	Belgium	3
	Sweden	3
19	Cyprus	1
	Israel	1
	Switzerland	1
	Romania	1
	Other Confederations	2



PLAYING UNTIL THE FINAL WHISTLE

NKE

-



H

ETHAL

61

A

General Assembly

The next ECA General Assembly will be held on 4–6 February 2013

Project Management

Marc Schmidgall Communication & Marketing Manager

Concept, Design, Realisation and Production

Group Charlescannon Sàrl Verbier, Switzerland

Printed by

HERTIG Print SA Lyss, Switzerland

Printed in August 2012

Press Association Images credits

Page 2–3 Jasper Juinen © 2012 Getty Images

Page 6–7 Michael Regan © 2011 Getty Images

Page 12–13 Brendan Moran © SPORTSFILE

Page 20–21 Jon Buckle © EMPICS Sport

Page 28–29 Angel Martinez © 2012 Getty Images Page 34–35 Adam Davy © EMPICS Sport

Page 50–51 Christof Koepsel © 2012 Getty Images

Page 60–61 Alexandra Beier © 2012 Getty Images

Page 64–65 Joern Pollex © 2012 Getty Images

Page 98–99 Alex Livesey © 2012 Getty Images



Route de St-Cergue 9 CH-1260 Nyon

www.ecaeurope.com